INSURANCE COVERAGE FOR AUTISM TREATMENT & APPLIED BEHAVIOR ANALYSIS IN 2018

STATISTICS SECTION FEBRUARY 1, 2019



Department of Insurance, Financial Institutions & Professional Registration

TABLE OF CONTENTS

Executive Summary	2
Introduction	5
Coverage	6
Self-Funded Health Benefit Plans	7
Treatment Rates	8
Claim Payments	9
Average Monthly Cost of Treatment	11
Licensure	12
Inquiries and Consumer Complaints	14
Emerging Health Insurance Issues	16
Health Insurance Market in Missouri	19
Medical Loss Ratio Rebates	22
Conclusion	23
Appendix: Autism Resources	24

TABLE OF TABLES

Percent of Member Months with Coverage for ASD Treatment	7
Number of claims for treatment of an ASD	8
ASD Treatment as a Percent of All Claims	9
ASD-Related Claim Costs	9
Claims Costs for ASD Treatment Per Member Per Month	10
Average Monthly Costs Per Person Treated for Autism	11
Applied Behavior Analyst Licensure in Missouri	12
Inquiries and Consumer Complaints / Inquiries	14

EXECUTIVE SUMMARY

This is the eighth annual report of the Missouri Department of Insurance, Financial Institutions and Professional Registration (DIFP) to the Missouri General Assembly related to insurance coverage for the treatment of autism spectrum disorders (ASDs), including applied behavioral analysis (ABA). The report is based on data filings to the DIFP from every insurer that reported comprehensive health insurance business on their financial annual statement. The DIFP makes every effort to ensure these data are accurate and complete. The accuracy of this report, however, depends largely on the accuracy of the data filed by insurers.

Since the passage of House Bill 1311, health insurance coverage for the treatment of autism has expanded significantly, particularly in the individual health market. The data show that the provision of autism-related services continued to expand into 2018, while the costs as a percent of overall health care payments remained negligible. For 2018, the cost of all autism treatments accounted for just 0.32 percent of total claims incurred, slightly up from 0.28 percent in 2017. The cost of ABA therapy accounted for 0.18 percent of total claim payments. These costs remain consistent with the projections made by the DIFP prior to the passage of House Bill 1311 (2010).

1. COVERAGE

Coverage for ASD-specific treatment, including ABA therapy, significantly expanded in the individual market in 2014, and that trend continued through 2017. Initially, HB1311 required coverage for autism-specific therapies in the group market, but only required the offer of coverage in the individual market. Subsequent changes in federal law extended coverage for autism treatment in the individual market to all non-grandfathered plans. In 2011, the first year that HB 1311 became effective, a little more than one-third of individual policies covered the mandated autism benefits. By 2018, nearly 98.5 percent of individual policies provided the coverage for autism.

Across all market segments in the most recent reporting period



of all insured individuals were covered for treatment associated with autism.

LEARN MORE HERE

2. TREATMENT RATES

Just under 3,700 individuals diagnosed with an ASD submitted over 85,000 claims, of which 51,223 were ABA sessions. This number is up from 14,505 ABA sessions in 2013 (the first year these data were collected), which represents a 250 percent increase.¹

LEARN MORE HERE

ABA SESSIONS 2018 51,223 2013 14,505 250% INCREASE

¹The precise number of individuals seeking an ASD-related treatment is subject to some uncertainty. Data submitted by some insurers in some years appeared to be anomalous. The DIFP is currently subjecting this figure, as well as the overall data, to additional verification procedures. When completed, the DIFP hopes estimates for the number of individuals

3. CLAIM PAYMENTS

Between 2011 and 2018, claim costs incurred for autism services increased from \$4.3 million to nearly \$16 million, of which \$9.1 million was directed to ABA services. These amounts represent just 0.32 percent and 0.28 percent of total claims incurred in 2018, consistent with initial projections produced by the DIFP. For each member month of autism coverage, total autism-related claims amounted to 90 cents, while the cost of ABA therapy amounted to 51 cents.

SSS BILLION IN TOTAL HEALTH CLAIMS Of that \$16 MILLION \$9.1 MILLION to ABA Services

LEARN MORE HERE

4. AVERAGE MONTHLY COST OF TREATMENT

For each individual diagnosed with an ASD who received treatment at some point during 2018, the average monthly cost of treatment across all market segments was \$398, compared to \$341 in 2017. Of that average monthly cost, ABA therapies accounted for \$228. The average, of course, includes individuals receiving minimal treatment as well as individuals receiving more extensive treatments, which likely cost significantly more.

LEARN MORE HERE

5. IMPACT ON PREMIUMS

While costs associated with autism-related treatment have risen during the years since the mandate was enacted, the fact that these costs remain near three-tenths of one percent of overall claim costs means this law continues to have little appreciable impact on insurance premiums.

The DIFP estimated that the mandate would produce additional treatment costs of between 0.2 percent and 0.8 percent of total claims costs, depending largely on treatment rates. The actual treatment rate of 1 in 416 is consistent with assumptions associated with the lowerend of the estimate.



LEARN MORE HERE

seeking treatment for an ASD can be reported with greater certainty. More confidence exists for 2017 and 2018 data, such that the number of individuals seeking treatment for an ASD is reported for these two years.

	2011	2012	2013	2014	2015	2016	2017	2018
Amount Paid for all Autism Services (in millions)	\$4.3	\$6.6	\$8.3	\$9.8	\$10.3	\$11.3	\$14.6	\$16.0
Amount Paid for ABA	\$1.0	\$3.0	\$8.3	\$4.9	\$5.0	\$6.1	\$7.7	\$9.1
All Autism Treatment - Percent of Total Losses	0.10%	0.16%	0.20%	0.21%	0.25%	0.24%	0.28%	0.32%
Monthly Cost per Individual for Autism Treatment	\$143	\$222	\$255	\$278	\$357	\$369	\$341	\$398
Cost Per Member Month								
All Autism Treatment	\$0.25	\$0.38	\$0.48	\$0.50	\$0.60	\$0.62	\$0.79	\$0.90
ABA Services	\$0.06	\$0.17	\$0.22	\$0.26	\$0.30	\$0.32	\$0.42	\$0.51
Number seeking ASD-specific treatment	Not available for prior years				3,769	3,687		
Rate to total insured population							1 in 416	1 in 402

A summary of trends discussed above is displayed in the following table.

6. SELF-FUNDED PLANS

This study focuses upon the fully-insured health insurance market (i.e. those entities over which the DIFP has regulatory jurisdiction). Many employers provide health insurance by "self-funding," that is, employers pay claims from their own funds, often by hiring an insurance company or third party administrator to process the claims. Such plans are governed under the federal Employee Retirement Income Security Act (ERISA), under which state regulation is preempted. Missouri law does extend the autism mandate to the Missouri Consolidated Health Care Plan (MCHCP), which covers most state employees, as well as all self-funded local governments and self-funded school districts. Because the DIFP lacks jurisdiction over private self-funded employers, the number of Missourians receiving autism benefits under private self-funded plans is unknown. The DIFP estimates that selffunded plans insure about two-thirds of individuals that obtained insurance in the private market (i.e. excluding public insurance such as Medicare and Medicaid).

LEARN MORE HERE

7. PROVIDER LICENSURE

The first licenses for applied behavior analysis were issued in Missouri in December 2010. As of mid-January 2018, 593 licenses were issued, and an additional 84 persons obtained assistant behavior analyst licenses. Of these, 492 behavior analyst licenses are still active, as are 40 assistant behavior analyst licenses.

LEARN MORE HERE

INTRODUCTION

House Bill 1311, enacted in 2010, mandated health insurance coverage for medically necessary treatment of autism spectrum disorders (ASDs). All group policies issued or renewed after January 1, 2011 were required to extend ASD coverage to all insureds. All policies issued in the individual market were required to offer such coverage as an optional benefit for additional premium. In addition, the law required coverage for applied behavior analysis (ABA) for children up to 18 years of age. Required coverage for ABA was initially capped at \$40,000 per year, to be annually adjusted for inflation. The annual cap for ABA therapy stands at \$45,853 for 2019.

House Bill 1311 also directs the Department of Insurance, Financial Institutions and Professional Registration (DIFP) to assess the impact of the mandate on the health insurance market. This is the eighth annual report to the Missouri General Assembly.

Data were obtained from all insurers in the state with comprehensive health insurance in force and subject to the autism mandate. These data indicate that the mandate has succeeded in broadly extending coverage to individuals with an ASD. While overall claim costs for ASD-related treatment increased in total dollars between 2011 and 2018, as a percentage of overall health claims in 2018, ASD-related claims amounted to just over three-tenths of one percent (0.32 percent). Since claims are only one component of total costs that impact health insurance rates, the overall impact of the mandate on rates is likely to be significantly less than 0.32 percent.

BACKGROUND

Prior to the passage of HB 1311 in 2010, ASD treatments such as ABA therapy were commonly excluded because they were considered experimental, educational, or habilitative in nature. Prior analysis by the DIFP indicated insurance carriers did not offer benefits of a level or kind that could have been expected to have any significant impact on individuals diagnosed with an ASD. This analysis was consistent with the academic literature, which documented that treatment for ASD was either generally paid out-ofpocket by parents and relatives, provided via public services such as special education programs, or in some cases the condition was left largely untreated. Further, insurer-compensated treatment was not targeted to young individuals for whom treatments are known to be most effective and most likely to achieve an enduring and dramatic improvement in symptoms.²

To address the inadequate coverage for the treatment of ASDs in the private insurance market, and to ensure broader access to treatments, HB 1311 established broad coverage requirements for ASD treatments. Coverage for ABA therapy for individuals 18 and under was required up to \$40,000 per year (to be adjusted for inflation every third

² For a fuller discussion as well as a review of academic literature on the efficacy of ABA for the treatment of autism, see the department's first report at <u>https://insurance.mo.gov/consumers/autismFAQ/documents/2012autismreport.pdf</u>

year thereafter). All group plans were required to provide coverage for all insureds. Individually underwritten health plans were required to extend an offer of coverage for the mandated benefits for an additional premium. In addition, HB 1311 established a system of licensure for behavioral analysts to ensure the delivery of high-quality care.

To monitor the impact of HB 1311 on the health insurance market, the Missouri General Assembly included a requirement for the DIFP to annually collect data pertaining to the costs associated with providing the mandated benefits. The DIFP issued its first annual report on February 1, 2012. That report noted significant hurdles for the implementation of the new law: mandated coverage was not extended until the renewal date of a health insurance policy; therapists required training and credentialing to practice ABA therapy; providers faced infrastructure development to secure compensation for services that were previously excluded by most health insurance plans; and insureds faced a learning curve with respect to the scope of the newly available benefits.

Data over the period 2011-2018 show that as the treatment delivery infrastructure has become more firmly established, the benefits of the ASD coverage mandate are becoming more fully realized.

COVERAGE

All insureds in the small and large group markets were covered for ASD treatment and ABA therapy by 2012. In both 2012 and 2013, a much lower proportion, less than one-third, received similar coverage in the individual market, including individually-underwritten association coverage. Beginning in 2014, federal law required individual and small group plans to provide "essential health benefits," which for Missouri were based on a typical health plan in the small group market in the state. Because Missouri law required all group plans to provide autism and ABA therapy benefits as standard coverage, this requirement was extended to the individual market. As a result, coverage for ASD treatment expanded dramatically in the individual market since 2014.

In 2013, a little less than one-third of individual policies provided the mandated coverage.³ During 2014, coverage expanded to 94 percent of individual policies. Individual plans with grandfathered status under the ACA are not required to provide the coverage. Instead these plans are required under Missouri law to offer the mandated coverage as an optional coverage for an additional premium. As grandfathered plans either exited the market or lost their grandfathered status, coverage expanded to cover 98.5 percent of insureds by 2018.

³ A few insurers in the individual market included autism coverage as a standard benefit, even though they were not legally mandated to do so. For the remainder of the individual market that offered the coverage as an optional benefit for additional premium, only 0.1% of insureds purchased it. See page 7 of DIFP's 2012 Autism Report at http://insurance.mo.gov/consumers/autismFAQ/documents/2012autismreport.pdf.

Percent of Member Months with Coverage for Mandated ASD Benefits by Market Segment 2018

Market Segment	Total Member Months	Member Months of Policies with Autism Coverage	% With Coverage
Individual	2,411,061	2,375,463	98.5%
Small Group	4,242,002	4,242,002	100.0%
Large Group	11,168,534	11,168,534	100.0%
Total	17,821,597	17,786,999	99.8 %

SELF-FUNDED HEALTH BENEFIT PLANS

Many employers provide health insurance by "self-funding" their health plans. Selffunded health plans are arrangements where the employer pays health claims from their own funds, but often contract with a health insurance company or third party administrator to process claims. Such plans are governed under the federal Employee Retirement Income Security Act (ERISA), and states have little jurisdiction over private employers that choose to self-fund. Because the DIFP lacks jurisdiction over private selffunded employers, the number of Missourians receiving autism benefits under private self-funded plans is unknown.

The advocacy group Autism Speaks maintains a list of self-funded private employers voluntarily provide coverage of autism and ABA therapy to their employees. Among this group are many of the most recognizable "high-tech" companies in the country, including Microsoft, Intel, Adobe, Cisco, IBM, Apple, Yahoo and E-Bay. Other companies who have decided to provide coverage include: The Mayo Clinic, Abbott Laboratories, Home Depot, Wells Fargo, JP Morgan Chase & Co, General Motors, Chrysler, United Technologies Corp. and American Express.

In addition, in 2013 the federal government began encouraging plans to provide coverage for ABA services to federal employees. By 2015, 21 states had some coverage available for ABA through the Federal Employees Health Benefits Program (FEHBP). Subsequently, plans participating in the FEHBP were notified that coverage for ABA services would be mandatory for all federal employees beginning in plan year 2017. Regulators cited the "...growing number of providers and research linking behavioral interventions with positive outcomes."⁴

⁴ U.S. Office of Personnel Management. February 26, 2016. <u>FEHB Program Carrier Letter to All FEHB Carriers</u>. The letter is available at <u>https://www.opm.gov/healthcare-insurance/healthcare/carriers/2016/2016-03.pdf</u>

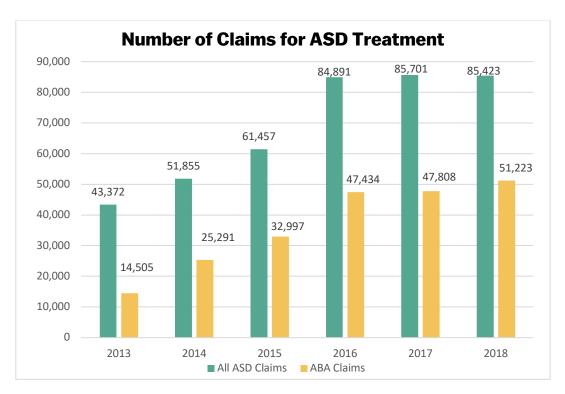
The DIFP encourages readers to check with their employer that may be self-insured to determine if coverage for autism treatments, including ABA therapy, is included in their health benefit plan. Autism Speaks created a "Tool Kit" for employees of self-funded plans to approach their employers about adding benefits to their company health plan. The Self-Funded Employer Tool Kit is located at:

https://www.autismspeaks.org/sites/default/files/2018-09/self-funded-companytoolkit.pdf

TREATMENT RATES

The number of treatments directly related to an ASD affords a glimpse into the extent of services provided. The number of encounters were added to the data collection for data-year 2013, two years after the effective date of the autism mandate. In 2013, insurers covered just over 43,000 encounters for treatment of an ASD. By 2017, this number exceeded 85,000, or an average of about 2 encounters per month for each insured diagnosed with an ASD. This number remained virtually unchanged in 2018.

Data collected by the DIFP indicated that about 3,700 individuals sought ASD-related services in both 2017 and 2018. However, this number is subject to some uncertainty. Data submitted by some insurers in some data years appeared to be anomalous. The DIFP is currently subjecting this figure, as well as the overall data, to additional verification procedures. When completed, the DIFP believes the number of individuals seeking treatment for an ASD can be established with greater certainty.



CLAIM PAYMENTS

During 2018, comprehensive health plans in Missouri incurred just over \$5 billion in total claim costs. Only a small fraction of this amount resulted from ASD-related treatments. Claims for all treatments related to an ASD amounted to \$16 million, representing just over three-tenths of one percent (0.32%) of total claim costs. Costs incurred for ABA therapies were only 0.18 percent of total claims, or \$9.1 million.

Market Segment	Total Incurred Losses	All ASD-Related Incurred Losses	Losses Incurred, ABA
Individual	\$756,940,654	\$1,883,900	\$1,444,455
Small Group	\$1,191,092,915	\$3,387,589	\$1,377,095
Large Group	\$3,061,563,160	\$10,694,903	\$6,321,223
Total	\$5,009,596,729	\$15,966,392	\$9,142,773

ASD-Related Claim Costs in 2018

ASD Treatment as Percent of Incurred Losses in 2018

Market Segment	All ASD-Related Incurred Losses	ABA-Related Incurred Losses
Individual	0.25%	0.19%
Small Group	0.28%	0.12%
Large Group	0.35%	0.21%
Total	0.32%	0.18%

Between 2011 and 2018, claim costs incurred for ASD-related treatments increased from \$4.3 million to \$16 million. Most of the increase resulted from expanded access to ABA therapies, which beginning in 2014 accounted for over half of the dollars spent to deliver ASD-related services, and nearly 57 percent in 2018.

Year (Dollar Amount In Millions) 2014 2011 2012 2013 2015 2016 2017 2018 All Autism Costs \$4.3 \$6.6 \$8.3 \$9.8 \$10.3 \$11.3 \$14.6 \$16.0 ABA \$1.1 \$3.0 \$3.9 \$5.0 \$5.2 \$5.8 \$7.7 \$9.1 % ABA 45.4% 46.2% 51.2% 24.4% 50.5% 51.6% 52.7% 56.9%

Incurred Losses from ASD Treatment, 2011-2017

Another method of expressing the costs of the mandate is the ratio of ASD-related treatment costs to the total member months during which ASD coverage was in effect. The resulting figure should afford a general indication of how monthly premiums might be expected to increase due to extending coverage for ASD treatment. Across all market segments, the average ASD-related claim cost for each month of autism coverage was \$0.90, and \$0.51 for the costs of ABA therapy.

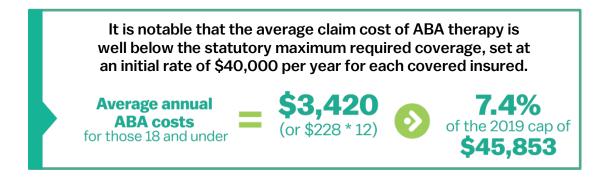
Claim Costs for ASD Treatment Per Member Per Month for Policies with ASD Coverage in 2018

Market Segment	Member Months of Policies with Autism Coverage	All Autism Related Claims	ABA Claims	All Autism- Related Claims, PMPM	ABA-Related Claims, PMPM
Individual	2,375,463	\$1,883,900	\$1,444,455	\$0.79	\$0.61
Small Group	4,242,002	\$3,387,589	\$1,377,095	\$0.80	\$0.32
Large Group	11,168,534	\$10,694,903	\$6,321,223	\$0.96	\$0.57
Total	17,786,999	\$15,966,392	\$9,142,773	\$0.90	\$0.51



AVERAGE MONTHLY COST

For each person receiving any form of treatment directly associated with an ASD, the average monthly claim cost during 2018 was \$398, ranging from \$375 in the small group market to \$711 in the individual market. With respect to the population 18 years of age and younger, the average monthly costs of ABA therapy ranged from \$189 in the small group market to \$676 in the individual market.



Average Monthly Claim Cost Per Individual Treated for an ASD in 2018

	All Ages		Age 18 and Under		
Market Segment	All ASD-Related Treatment	ABA	All ASD-Related Treatment	ABA	
Individual	\$711	\$545	\$853	\$676	
Small Group	\$375	\$153	\$439	\$189	
Large Group	\$376	\$222	\$455	\$288	
Total	\$398	\$228	\$472	\$285	

IMPACT ON PREMIUMS

Prior to the passage of the mandate, the DIFP estimated that the proposed legislation would produce claim costs of between 0.2 percent and 0.8 percent of total losses. Amounts incurred thus far remain at the lower end of the estimate that was provided by the DIFP in its analysis of HB 1311 in 2010.



LICENSURE

House Bill 1311 requires each behavior analyst and assistant behavior analyst pass an examination and obtain board certification to be eligible for a license to practice in Missouri. The first licenses were issued in December 2010. By year-end 2018, licenses were issued to 593 behavior analysts, of which 492 were still active at the time of writing. In addition, 84 assistant behavior analysis licenses were issued, of which 40 were still active. Assistants must practice under the supervision of a behavior analyst. Licensed psychologists and line therapists,⁵ not included in the table, may also provide ABA therapy.

	Behav	Behavior Analysts		Behavior Analysts
Year License Issued	Number Issued	Cumulative Number Issued	Number Issued	Cumulative Number Issued
2010	19	19	0	0
2011	94	113	24	24
2012	49	162	1	25
2013	53	215	14	39
2014	66	281	13	52
2015	58	339	6	58
2016	75	414	9	67
2017	79	493	11	78
2018	100	593	6	84
Total Issued	593		84	
Number currently active (as of 1-17-2018)	492		40	

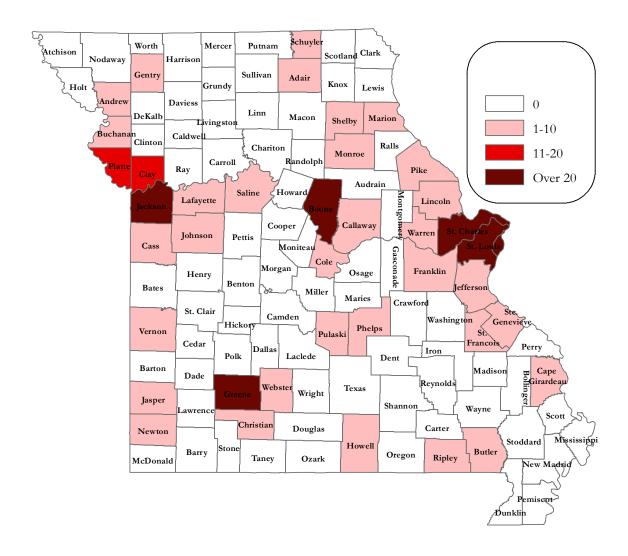
Applied Behavior Analyst Licensure in Missouri

Number of Behavior Analyst



⁵ Line therapists are defined under Section 376.1224 RSMo. Line therapists implement specific behavioral interventions as outlined in a treatment plan under the direct supervision of a licensed behavior analyst.

Number of Active Behavior Analysis Licenses, Including Assistant Behavior Analysts As of January 17, 2019



Most counties, particularly in the rural areas of the state, lack a licensed behavior analyst. Of Missouri's 115 counties, 75 have no resident licensed behavior analysts or assistant behavior analysts.

INQUIRIES AND CONSUMER COMPLAINTS

The DIFP monitors the number of complaints and inquiries received by the department that are related to the ASD coverage mandate. Since the mandate was enacted in 2010, DIFP staff responded to 465 contacts by consumers with questions about coverage for ASD treatment, or who had a complaint against an insurer. Most complaints were related to insurer handling of claims, including claim denials, delays and unsatisfactory settlement amounts. Complaints regarding ASD coverage resulted in \$214,235 in additional payments to consumers.

Consumer Inquiries/Complaints Regarding Autism Mandate

Reason	No. of Complaints/Calls	Recoveries
Denial of Claim	1	\$10,325
Mental Health Parity	1	
Coverage Question	1	\$6,355
Not a complaint (inquiries, etc)	21	

2018

Consumer Inquiries/Complaints Regarding Autism Mandate 2010 - Present

Reason	No. of Complaints/Calls	Recoveries
Premium & Rating	1	
Endorsement/Rider	2	
Willing Provider	1	
Unsatisfactory Settlement/Offer	2	
Medical Necessity	3	
Denial of Claim	42	\$188,438
Usual, Customary, Reasonable Char	1	
Out-of-Network Benefits	1	\$4,472
No Preauthorization	1	
Delays	9	\$12,416
Claim Recoding/Bundling	1	
Recoupment	1	\$849
Internal Appeal	3	
Mental Health Parity	2	\$2,233
Rehabilitative/Habilitative Care	7	
Pediatric Care	8	\$5,827
Coverage Question	9	
Abusive Service	1	
Other	13	
Subtotal	108	\$214,235
Not a complaint (inquiries, etc)	357	
Total	465	\$214,235

The DIFP investigates complaints to evaluate an insurance company's compliance with Missouri law and answers consumer questions through formal inquiries. However, the DIFP is unable to determine what medical care is necessary or appropriate. For disputes over medical necessity or the level of care, Missouri law provides access to an external review process. External review is an additional level of review by an independent medical expert to resolve disputes relating to questions of medical necessity or disputes over the level of care or quantity of therapy visits. More information about the consumer complaint and external review processes can be found at: http://insurance.mo.gov/consumers/complaints/index.php.

EMERGING HEALTH INSURANCE ISSUES

There are a number of issues emerging at the state and national level that will undoubtedly impact and shape health insurance coverage, and coverage for autism treatments, over the next several years. The DIFP has identified a few of these within this report and will continue to monitor and advise stakeholders on the impact of these and other trends in upcoming reports.

1. RATE REVIEW

Since the inception of this report, the DIFP has only been able to estimate the impact of the autism mandate based on incurred claims. That is because Missouri was the only state insurance department in the country that did not receive health insurance rates from insurance companies. As a part of SB 865/866 which was enacted in the 2016 legislative session, the DIFP began receiving health insurance rates for all health plans beginning for plans issued on or after January 1, 2018. The rate review process allows the DIFP to closely monitor rate increases in advance of each effective year. Through the rate review process, the DIFP has not been presented with any data or evidence to indicate the impact of the autism mandate exceeds the impact this report has estimated.

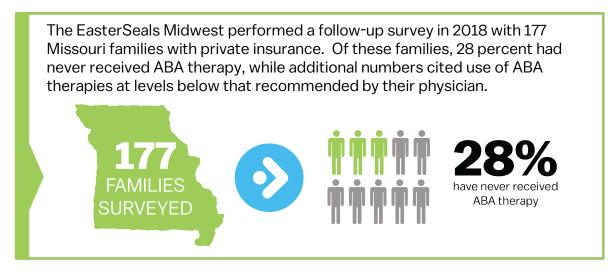
2. COST-SHARING

The DIFP was recently contacted by autism advocates and advocacy groups regarding concerns about the increasing financial burden on families of insured autistic individuals. The advocates expressed concerns that despite the success of the mandate, families were struggling because of significant financial obligations imposed through increasing cost-sharing provisions in health plans. They expressed concern that the increasing cost sharing obligations are beginning to seriously erode the success realized in the law's original passage.

The EasterSeals Midwest shared a survey they conducted with 127 Missouri families in October of 2016, regarding out-of-pocket costs for medically required treatment for autism. In the survey, 57% of respondents said they have to limit or deny their child's treatment because of the out-of-pocket expenses.



The respondents indicated that treatments were not specific to applied behavioral analysis (ABA), but also included speech and occupational therapy. Some respondents indicated that due to the financial burdens on the family, they were seeking assistance from the Children's Miracle Network and itinerant services through their school district to supplement their health insurance coverage.



The primary obstacle to access cited by respondents was out-of-pocket costs, followed by a lack of local providers. The DIFP requested additional information, particularly information pertaining to individuals insured by licensed insurers, as opposed to employer self-funded plans not subject to the ABA mandate.

3. MARKET UNCERTAINTY

Recently, state insurance regulators expressed concern about the future of state health insurance markets in the face of uncertainty regarding possible reforms of the ACA. On January 24, 2017, the National Association of Insurance Commissioners (NAIC penned a letter urging members of Congress to "...seek the input of state insurance regulators and the NAIC" as a part of any effort to reform current federal law. Of particular concern was that reforms could upend the long-standing system of state-based regulation and the wide variety of consumer protections developed and maintained by the states. More to the point of this report, such reforms could reverse the gains made in autism coverage in Missouri, particularly in the individual market.

Essential health benefits: Since 2014, this report has documented on the rapid expansion of autism coverage into the individual health insurance market. Initially, Missouri law did not extend the autism mandate to the individual market. Instead, Missourians were given the option to purchase such coverage in the individual market for an additional premium. Because take-up rates of autism coverage were quite low and the market for such coverage was subject to "adverse selection,"⁶ the coverage was often unaffordable.

⁶ Adverse selection refers to insurance markets that attract disproportionately high risk individuals. With respect to the autism mandate in the individual market, there was nearly perfect adverse selection since only those with a covered

Beginning in 2014, provisions of the Affordable Care Act required that nongrandfathered health plans provide "essential health benefits," ten broad categories of health services, as outlined in the state's benchmark plan. In Missouri the benchmark plan includes the autism mandate. This resulted in autism coverage expanding into the non-grandfathered individual health insurance market. Changes to the Essential Health Benefit provision of the Affordable Care Act may impact autism coverage in the individual insurance market and the rate of insurance coverage in future years.

Short Term Health Plans: One such change is a new federal rule extending the duration of short term health plans from three months to 364 days, and allows these plans to be renewed for up to three years. Because these plans are not subject to ACA requirements, they may offer less coverage than is mandated by the ACA, and applicants may be subject to surcharges based on health status or find that insurers refuse to cover preexisting medical conditions altogether. For this reason, such plans are generally less expensive than ACA-compliant plans, and concern has been expressed by insurance regulators that the result could be adverse-selection as younger and healthier individuals may disproportionately select short term plans, resulting in an older and less healthy ACA insurance pool, thus driving up premiums for ACA plans.

With respect to the autism mandate, short term plans would still be subject to Missouri's ABA mandate. However, as noted above, individually-underwritten plans are only required to make an offer of ABA coverage under Missouri statute, and they may charge significant additional premiums for such coverage.

The DIFP received information through consumer complaints and other inquiries that premiums for these autism riders offered in the individual market could exceed \$1,000 per month.

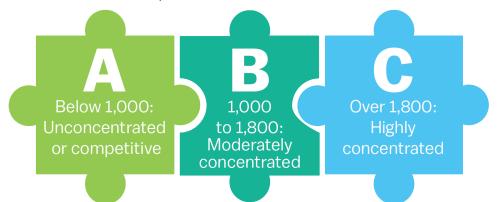
As always, the DIFP encourages all Missourians to carefully weigh the costs and benefits of different benefit designs, and consider the trade-off between lower premiums and higher out-of-pocket costs. In that regard, the DIFP has a shopping tool available to assist Missourians in comparing different plans. That tool can be found on the DIFP website at:

https://insurance.mo.gov/consumers/health/documents/HealthInsuranceShoppingTool.pdf

individual with an ASD had any incentive to purchase the optional coverage. As a result, the cost of such coverage was significantly higher than if the risk had been shared across the entire individual market, as is the case currently.

THE HEALTH INSURANCE MARKET IN MISSOURI

The health insurance market in Missouri is among the most concentrated and least competitive insurance markets in the state. Three common measures of market competitiveness are displayed in the following table. The *Herfindahl-Hirschman Index (HHI)* is widely employed by economists to measure overall market concentration. The HHI is calculated as the sum of the squared market share of all market participants. Its value can range from 10,000 in a pure monopoly to 0 in a highly fragmented and competitive market. One common interpretation of the HHI is provided by the Antitrust Division of the United States Department of Justice:



For Missouri, the largest property and casualty insurance lines all have HHIs below or very near the competitive threshold of 1,000. However, all segments of the comprehensive health insurance marketplace significantly exceed the HHI floor for a highly concentrated (and therefore presumptively non-competitive) market. In addition, not all insurers are active in all regions of the state, such that some regions are even less competitive than is suggested by the statewide HHI values.

The market shares of the largest insurers indicate that health insurance is dominated by just a few carriers. The largest four insurer groups have a combined market share of 89 percent or more in all three markets. The largest eight writers control nearly 100 percent of all health insurance market segments.

Line of Business	Insurer Groups w > \$100k Premium	нні	Top 4 Market Share	Top 8 Market Share
Health	nsurance			
Individual (including Association)	9	2,145	89.4%	100%
Small Group	8	2,473	89.5%	100%
Large Group	10	2,441	93.6%	99.9%
P&C	Lines			
Private Auto	67	1,065	52.8%	74.3%
Homeowners	52	1,175	58.1%	76.2%
Commercial Auto	90	355	29.1%	44.3%
Work Comp	85	837	44.8%	59.7%
Commercial Multi-Peril	79	411	29.8%	48.3%

Market Concentration Indices, 2017

Source: Calculated from companies' Financial Annual Statement for reporting year 2017 (2016 data year).

The comprehensive health insurance market continues to return robust profits, as is indicated in the tables below. For insurers with more than \$100,000 of health insurance premium in MO, the health insurers earned a net gain of over \$3.1 billion on Missouri business over the six year period of 2010-2017. The same insurers had a net gain of \$43.4 billion from all of the states in which they are active.

Missouri			US Total					
Year	Premium, Comprehensive Health Ins.	Net Gain	Premium, Comprehensive Health Ins.	Net Gain				
2010	\$5,165,788,548	\$439,795,394	\$47,411,007,597	\$5,200,557,519				
2011	\$5,170,557,530	\$451,739,098	\$47,906,477,104	\$5,323,373,073				
2012	\$5,095,219,813	\$443,732,912	\$46,712,967,151	\$4,837,290,150				
2013	\$4,972,039,866	\$405,359,041	\$44,391,027,629	\$4,423,701,864				
2014	\$5,157,419,617	\$256,903,512	\$49,690,481,345	\$5,629,397,158				
2015	\$5,480,817,538	\$203,202,421	\$51,695,490,919	\$4,288,405,069				
2016	\$5,857,372,642	\$403,478,015	\$54,310,506,805	\$6,240,872,204				
	\$6,157,243,262	\$453,881,043	\$54,171,581,224	\$7,597,200,363				
2010-2017		\$3,058,091,43		\$43,540,797,400				

Net Gain on Health Insurance for Insurers with Greater Than \$100,000 Health Insurance Premium in MO

Source: Financial Annual Statement, Supplemental Health Care Exhibit 2010-2015.

Strong net gains in health insurance, as well as other lines of insurance, made possible significant disbursements of dividends. Companies with over \$100,000 in comprehensive health coverage in Missouri paid out \$56.0 billion in total dividends paid to shareholders over this period.

Dividends, Insurers with Greater Than \$100,000 MO Health Insurance Premium

Source: Calculated from Insurers' Financial Annual Statements

MEDICAL LOSS RATIO REBATES

The Affordable Care Act (ACA) requires insurers to pay out between 80 and 85 percent of premium to cover medical care (depending on market segment). Insurers failing to achieve these minimum loss ratios must return the excess premium to policyholders in the form of rebates. Missouri has benefited more than most states from these provisions of the ACA.

Between 2012 and 2018, Missouri policyholders were refunded over \$188 million in the form of rebates. Expressed as dollars refunded divided by the number of insureds, Missouri rebates exceed all other states in 2012 and 2014 for the small employer market, and ranked 3rd in both 2016 and 2017. Over all markets, Missouri ranked as high as second in 2012 and as low as twelfth in 2015.

The following chart highlights the rebates per enrollee for Missouri and how Missouri ranks against other states in terms of the size of rebates given.

State Rank of Rebate per Enrollee (\$ Rebate / # of Insureds) (High to Low)									
Year	Total Rebate	Ind.	Small Group	Large Group	All Comp. Plans	Rank by Total Rebate Dollar Amount			
2012	\$60,664,564	7	1	19	2	6			
2013	\$19,186,415	18	4	7	11	7			
2014	\$14,609,316	19	1	33	11	4			
2015	\$13,598,380	38	2	27	12	11			
2016	\$20,912,407	9	3	21	8	6			
2017	\$13,767,411	18	3	31	10	10			
2018	\$45,538,434	4	4	33	4	5			
Total	\$188,276,927								

Medical Loss Ratio Rebate in Missouri

Source: US Department of Health & Human Services MLR data; ranks calculated by DIFP.

CONCLUSION

The costs associated with the coverage mandate for the treatment of ASDs and ABA therapy has to date been minimal, even as the mandate has led to dramatically expanded coverage and the delivery of medically beneficial services. Applied behavior analysis therapies have been shown to dramatically reduce long-term costs for a significant proportion of individuals diagnosed with an ASD, and to significantly improve their quality of life. The law has achieved its purposes in an unqualified way for every measureable metric.

The DIFP will continue to monitor the marketplace, and provide assistance to consumers with questions or concerns regarding the ASD coverage mandate. More information, and resources to assist insurance consumers, can be found on the department's website at http://insurance.mo.gov/consumers/autismFAQ/.

APPENDIX – AUTISM RESOURCES

The following links are to resources that may be useful to families, medical providers, or anyone else wishing to learn more about autism. All links were tested on 1/28/2019.

Missouri Department of Insurance, Financial Institutions and Professional Registration has a variety of Autism-related resources on its website:

http://insurance.mo.gov/consumers/autismFAQ/. To file a complaint, consumers can access a form on the website, or call 800-726-7390.

Autism Speaks works to raise awareness of autism, and their internet page provides a wealth of information about the condition, available services, current research, news, and much more. Their page can be found at

<u>http://www.autismspeaks.org/</u> They maintain a page for Missouri-specific events at <u>http://communities.autismspeaks.org/site/c.ihLPK1PDLoF/b.7512615/k.C037/Missouri_Resour</u> ces.htm

The Centers for Disease Control (CDC), the nation's health protection agency, maintains a page devoted to autism at http://www.cdc.gov/ncbddd/autism/index.html. The CDC also maintains a helpful list of links to other websites to assist families touched by autism at http://www.cdc.gov/ncbddd/autism/index.html. The CDC also maintains a helpful list of links to other websites to assist families touched by autism at http://www.cdc.gov/ncbddd/autism/links.html.

Missouri Families for Effective Autism Treatment (MO-FEAT) describes its mission as providing "advocacy, education and support for families of the autism community, and to support early diagnosis and effective treatment." It is headquartered in St. Louis, and they maintain a web-page at

<u>http://www.mo-feat.org/</u> MO-FEAT publishes an excellent guide to autism centers and additional medical providers at <u>http://www.mo-feat.org/Files/Directory%20for%20Web.pdf</u>.

Missouri funds four autism centers to promote advancements in research and treatment. The Thompson Center For Autism & Neurodevelopmental Disorders is affiliated with the University of Missouri and located in Columbia, <u>http://thompsoncenter.missouri.edu/</u>. The Knights of Columbus Developmental Center is hosted by Cardinal Glennon Hospital in St. Louis, <u>https://www.ssmhealth.com/cardinal-glennon/developmental-pediatrics/autism</u>. The Children's Mercy Hospital & Clinics Developmental & Behavioral Sciences is located in Kansas City, <u>http://www.childrensmercy.org/Autism/</u>. The fourth center is affiliated with Southeast Missouri State University in Cape Girardeau, <u>http://www.semo.edu/autismcenter/</u>

Valuable services are available through the Missouri Department of Mental Health's Division of Developmental Disabilities, which serves a diverse population, including those with cerebral palsy, head injuries, certain learning disabilities, as well as autism. To be eligible for services, individuals must be "substantially limited in their ability to function independently." See their page at http://dmh.mo.gov/dd/

The National Autism Center describes its mission as "...providing reliable information, promoting best practices, and offering comprehensive resources for families, practitioners, and communities." See http://www.nationalautismcenter.org/about/

INSURANCE CONSUMER HOTLINE

800-726-7390

For questions about your insurance policy or to file a complaint against an insurance company or agent:

> difp.mo.gov 800-726-7390



Harry S Truman Building, Room 530 301 W. High St. PO Box 690 Jefferson City, MO 65102