2009 Missouri

Health Maintenance Organization Report

Life and Healthcare Section
November 2010



Missouri Health Maintenance Organization Report Table of Contents

Introduction	
Missouri Licensed Health Maintenance Organizations	
Missouri HMO Enrollment Information	5
Missouri Year End Member Totals	6
Missouri Year End Enrollment	
Missouri Enrollment Demographics - All Missouri Enrollees	
Missouri Enrollment Market Share	
Missouri Year End Commercial Enrollment	
Missouri Commercial Enrollment Demographics	
Missouri Year End Medicare & Medicaid Enrollment	
Missouri Medicare & Medicaid Enrollment Demographics	
Missouri Year End Enrollment by Holding Company	
Missouri Enrollment Market Share by Holding Company	
Major Medical Health Plan & Historical Membership	
Individual and Employer Group Comprehensive Medical Expense Information	
HMO Financial Information	
Missouri Year End Premium Related Revenue Totals	
Missouri HMO Premium Related Data	
Missouri HMO Premium Related Market Shares	
Major Medical Health Plan & Historical Premium	
Top 5 Market Share HMOs by Year	
Missouri HMO Premium Related Data by Holding Company	
Missouri HMO Premium Based Market Shares	
Missouri Commercial Premiums Per Member Per Month	
Missouri Historical Commercial Premiums Per Member Per Month	
Missouri HMO Cost Comparisons	
Missouri Commercial Costs	
Missouri Medicare Costs	
Missouri Medicaid Costs	
Missouri Costs of Services	
Missouri Costs of Services for Commercial Business	
Missouri Per Member Per Month Costs for Commercial Business	
Missouri Costs of Services for Medicare & Medicaid	
Missouri Per Member Per Month Cost for Medicare & Medicaid	
Results for Nationwide Operations	
Balance Sheet Items	
Income Statement Items	
Revenues by Category	
Liquidity Indicators	
Efficiency Indicators	
Performance Indicators	
5 Year Financial History	
Plan Wide Net Income (Loss)	
Plan Wide Total Assets	
Plan Wide Total Liabilities	
Plan Wide Total Liabilities, Capital and Surplus	
Plan Wide Net Premium Income.	
Plan Wide Total Revenues.	
Plan Wide Medical and Hospital Expenses	
Plan Wide Administration Expenses.	
Plan Wide Current Ratio.	
Plan Wide Medical Loss Ratio	
Plan Wide Administration Expenses to Total Revenue.	
Plan Wide Total Claims Incurred for Prior Year	
Plan Wide Estimated Liability of Unpaid Claims Prior Year	
Plan Wide Analysis of Liability Reserves	70

Missouri Health Maintenance Organization Report Table of Contents

Utilization Review and Grievance Activities for Missouri HMOs	71-73
Access to Medical Providers	
Health Maintenance Organization Profiles	77-79
Aetna Health, Inc.	80-83
Alliance For Community Health, LLC dba Molina Healthcare of Missouri	84-87
Blue-Advantage Plus of Kansas City, Inc. dba Blue-Advantage Plus	88-91
Children's Mercy's Family Health Partners, Inc.	92-95
CIGNA Healthcare of Ohio, Inc. dba CIGNA Healthcare of Kansas/Missouri	96-99
CIGNA Healthcare of St. Louis, Inc.	
Community Health Plan	104-107
Coventry Health Care of Kansas, Inc	
Cox Health Systems HMO, Inc	
Essence Healthcare, Inc.	117-120
Good Health HMO, Inc. dba Blue-Care, Inc.	121-124
Group Health Plan, Inc	
Harmony Health Plan of Illinois, Inc. dba Harmony Health Plan of Missouri	
Healthcare USA of Missouri, LLC	135-138
HealthLink HMO, Inc. dba HealthLink HMO	
HMO Missouri, Inc. dba Anthem Blue Cross & Blue Shield	
Humana Health Plan, Inc	
Mercy Health Plans of Missouri, Inc.	153-157
Missouri Care, Inc	
UnitedHealthcare of the Midwest, Inc	
Enrollment by Regions & Metropolitan Statistical Areas (MSAs)	167
Missouri Counties with HMOs	
Missouri Counties with Active Commercial Marketing (excluding Medicaid Companies)	169
Missouri Geographic Regions	
Missouri Total Enrollment in Each Region.	171
Central Region Counties and Enrollment.	
Eastern Region Counties and Enrollment.	174-175
Northeastern Region Counties and Enrollment.	
Northwestern Region Counties and Enrollment	
South Central Region Counties and Enrollment.	
Southeastern Region Counties and Enrollment.	
Southwestern Region Counties and Enrollment.	
Western Region Counties and Enrollment.	
Missouri Metropolitan Statistical Areas	188
Missouri Total Enrollment in Each MSA	189
Columbia MSA Counties and Enrollment	
Jefferson City MSA Counties and Enrollment	
Joplin MSA Counties and Enrollment	
Kansas City MSA Counties and Enrollment	
Springfield MSA Counties and Enrollment	
St. Joseph MSA Counties and Enrollment	
St. Louis MSA Counties and Enrollment	
End-Notes	
Available from the Missouri DIFP and Missouri DHSS	206

Introduction

This report provides the public with financial and operational data on health maintenance organizations (HMOs) operating in Missouri.

The information is intended for general comparisons and evaluations. The information is not, in any form, an endorsement or an objection by the M issouri D epartment of I nsurance, F inancial I nstitutions and P rofessional R egistration (DIFP) about the operations of any HMO.

All data in the report, based on the 2009 calendar year, comes from HMO annual financial statements and supplemental data filed with DIFP by each Missouri-licensed HMO operational at year-end 2009 (unless otherwise noted).

The report's accuracy is limited by the quality of data provided to DIFP by the HMOs. Future printings of the report may update any erroneous data brought to the attention of DIFP.

Questions, corrections and comments regarding this report should be directed to the Missouri Department of Insurance, Financial Institutions and Professional Registration, Life & Healthcare Section, P.O. Box 690, Jefferson City, Missouri 65102-0690 or by email at hmo@insurance.mo.gov.

Format:

In general, market share and market change numbers are rounded to the nearest one tenth of one percent. In some cases, the sum may not add to 100%. In some cases, activity amounted to less than one-tenth of one percent, and appears as 0.0%.

Missouri Licensed Health Maintenance Organizations

Aetna Health, Inc.

(800) 872-3862 980 Jolly Road Blue Bell, PA 19422-1904 www.aetna.com

Alliance For Community Health, LLC dba Molina Healthcare of Missouri

(314) 819-5300 12400 Olive Blvd, Suite 100 St. Louis, MO 63141 www.molinahealthcare.com

Blue-Advantage Plus of Kansas City, Inc. dba Blue-Advantage Plus

(816) 395-2222 2301 Main Street Kansas City, MO 64108-2428 www.bluekc.com

Children's Mercy's Family Health Partners, Inc.

(816) 559-9400 2420 Pershing Road, Garden Level, Suite G10 Kansas City, MO 64108 www.fhp.org

CIGNA Healthcare of Ohio, Inc. dba CIGNA Healthcare of Kansas/Missouri

(216) 642-1700 440 Polaris Parkway, Suite 300 Columbus, OH 43240 www.cigna.com CIGNA Healthcare of St. Louis, Inc.

(314) 290-7300 231 S. Bemiston St. Louis, MO 63105 <u>www.cigna.com</u>

Community Health Plan

(816) 271-1247 137 N. Belt St. Joseph, MO 64506 www.mychp.com

Coventry Health Care of Kansas, Inc.

(816) 221-8400 8320 Ward Parkway Kansas City, MO 64114 www.coventryhealthcare.com

Cox Health Systems HMO, Inc.

(417) 269-2900 3200 South National, Building B Springfield, MO 65801-5750 www.coxhealthplans.com

Essence Healthcare, Inc.

(314) 851-3600 13900 Riverport Drive Maryland Heights, MO 63043 www.essencehealthcare.com

Missouri Licensed Health Maintenance Organizations, (cont'd)

Good Health HMO, Inc. dba Blue-Care, Inc.

(816) 395-2222 2301 Main Street Kansas City, MO 64108-2428 www.bluekc.com

Group Health Plan, Inc.

(314) 506-1700 550 Maryville Centre Drive, Suite 300 St. Louis, MO 63141-5818 http://chcmissouri.coventryhealthcare.com/

Harmony Health Plan of Illinois, Inc. dba Harmony Health Plan of Missouri

(813) 290-6200 8735 Henderson Road Tampa, FL 33634 www.wellcare.com

Healthcare USA of Missouri, LLC

(314) 241-5300 10 S. Broadway, Suite 1200 St. Louis, MO 63102-1713

http://chcmedicaid-missouri.coventryhealthcare.com/

HealthLink HMO, Inc. dba HealthLink HMO

(314) 923-4444 1831 Chestnut Street St. Louis, MO 63103-2275 www.healthlink.com HMO Missouri, Inc. dba Anthem Blue Cross & Blue Shield

(314) 923-4444 1831 Chestnut St. Louis, MO 63103-2275 www.anthem.com

Humana Health Plan, Inc.

(502) 580-1000 321 W. Main Street, 12th Floor Louisville, KY 40202 www.humana.com

Mercy Health Plans of Missouri, Inc.

(314) 214-8100 14528 S. Outer 40, Suite 300 Chesterfield, MO 63017-5705 www.mercyhealthplans.com

Missouri Care, Inc.

(573) 441-2100 2404 Forum Boulevard Columbia, MO 65203 www.missouricare.com

UnitedHealthcare of the Midwest, Inc.

(314) 592-7000 13655 Riverport Drive, PO Box 2560 Maryland Heights, MO 63043-8560 www.uhc.com

Missouri HMO Enrollment Information

This section presents enrollment data for Missouri-licensed HMOs as of 12/31/09, reported in the 2009 HMO Annual Supplement Report. An HMO enrollee is defined as a member or eligible dependent of a member for whom the HMO has accepted financial responsibility for provision of contracted health services.

This information EXCLUDES:

- 1. enrollment of persons in preferred provider organizations (PPOs) and
- 2. enrollment of persons in self-funded employer plans for which HMOs or their affiliates provide administrative services only

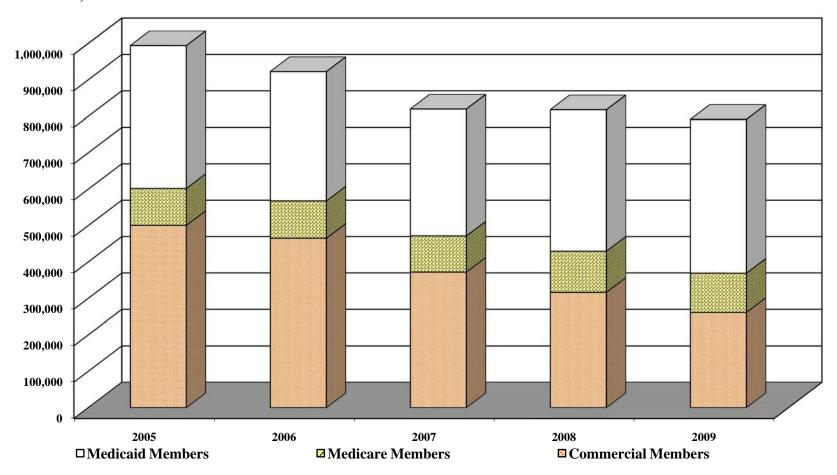
Accurate risk and health services management assessment requires analysis of membership experience for which the HMO has assumed financial liability. Therefore, statutory filings used as data sources for this report exclude administrative service-only (ASO) members. (End-notes to tables indicate which submitted data has been adjusted to exclude ASO members and maintain comparability of en rollment data.) A dministrative arrangements allow an HMO to earn fees from network rental, utilization review, claims processing and/or other administrative services. Administrative fees are not considered premium revenue.

This section reports commercial, Medicare and Medicaid enrollment. Commercial enrollees purchase managed care coverage either directly or more commonly through their employers. Medicare and Medicaid enrollees are Medicare and Medicaid beneficiaries who enroll in HMOs that have arranged for the provision of health care services under agreements with the Centers for Medicare & Medicaid Services (CMS) and/or the MO HealthNet Division.

The "HMO Profiles" section and the "Enrollment by Regions and Metropolitan Statistical Areas" section of this report each present 2009 HMO enrollment under slightly different conditions from each other and from this section. This section uses **total year-end enrollment**. The "HMO Profiles" section reports **average enrollment over the course of the year** with age and gender components. The "Enrollment by Regions" section uses total year-end enrollment **by residential zip code**. **Total enrollment numbers will vary between these sections** due to different reporting conditions.

Missouri Year End Member Totals ¹

includes Commercial, Medicare and Medicaid enrollment



Missouri Year End Member Totals and % Change³

	2005	2006	% Change (2005-2006) ³	2007	% Change (2006-2007) ³	2008	% Change (2007-2008) ³	2009	% Change (2008-2009) ³
Commercial Members	500,501	465,113	-7.1%	372,053	-20.0%	316,186	-15.0%	261,302	-17.4%
Medicare Members ²	101,667	102,653	1.0%	99,536	-3.0%	113,363	13.9%	107,831	-4.9%
Medicaid Members	391,749	354,726	-9.5%	348,021	-1.9%	388,136	11.5%	422,139	8.8%
Total Members	993,917	922,492	-7.2%	819,610	-11.2%	817,685	-0.2%	791,272	-3.2%

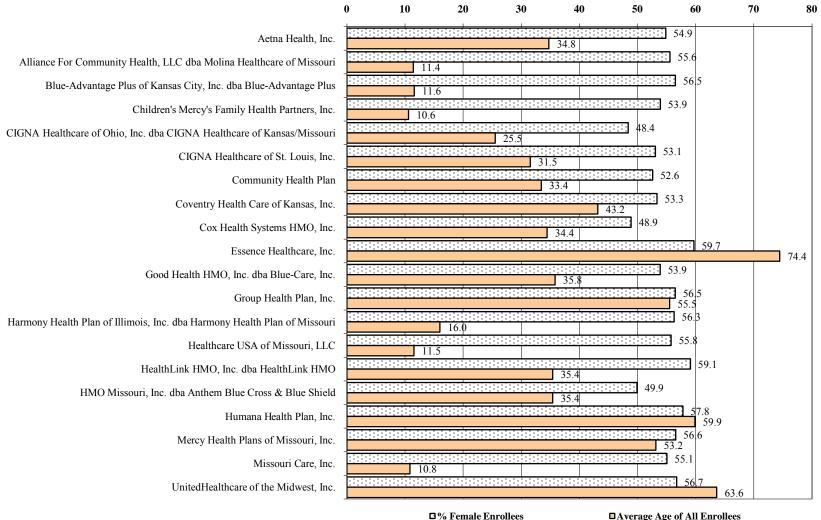
Missouri Year End Enrollment ¹ includes Commercial, Medicare and Medicaid enrollment

	Total E	nrollment	% Change in	Total Market Share		
Health Maintenance Organization	12/31/09	12/31/08	Enrollment ^{3, 23}	12/31/09	12/31/08	
Aetna Health, Inc.	5,438	10,005	-45.6%	0.7%	1.2%	
Alliance For Community Health, LLC dba Molina Healthcare of Missouri	78,639	77,607	1.3%	9.9%	9.5%	
Blue-Advantage Plus of Kansas City, Inc. dba Blue-Advantage Plus	31,055	28,405	9.3%	3.9%	3.5%	
Children's Mercy's Family Health Partners, Inc.	54,786	47,986	14.2%	6.9%	5.9%	
CIGNA Healthcare of Ohio, Inc. dba CIGNA Healthcare of Kansas/Missouri	746	925	-19.4%	0.1%	0.1%	
CIGNA Healthcare of St. Louis, Inc.	198	469	-57.8%	0.0%	0.1%	
Community Health Plan	4,496	6,190	-27.4%	0.6%	0.8%	
Coventry Health Care of Kansas, Inc.	27,231	35,862	-24.1%	3.4%	4.4%	
Cox Health Systems HMO, Inc.	5,533	5,033	9.9%	0.7%	0.6%	
Essence Healthcare, Inc.	17,400	14,490	20.1%	2.2%	1.8%	
Good Health HMO, Inc. dba Blue-Care, Inc.	77,513	75,460	2.7%	9.8%	9.2%	
Group Health Plan, Inc.	44,866	61,944	-27.6%	5.7%	7.6%	
Iarmony Health Plan of Illimois, Inc. dba Harmony Health Plan of Missouri	17,791	14,965	18.9%	2.2%	1.8%	
Iealthcare USA of Missouri, LLC	193,718	179,322	8.0%	24.5%	21.9%	
HealthLink HMO, Inc. dba HealthLink HMO ⁶	21	22	-4.5%	0.0%	0.0%	
IMO Missouri, Inc. dba Anthem Blue Cross & Blue Shield	85,639	98,199	-12.8%	10.8%	12.0%	
Humana Health Plan, Inc.	19,369	20,162	-3.9%	2.4%	2.5%	
Mercy Health Plans of Missouri, Inc.	35,386	42,282	-16.3%	4.5%	5.2%	
Missouri Care, Inc.	47,318	41,238	14.7%	6.0%	5.0%	
UnitedHealthcare of the Midwest, Inc.	44,129	57,119	-22.7%	5.6%	7.0%	
TOTALS	791,272	817,685	-3.2%	100.0%	100.0%	

Missouri Enrollment Demographics - All Missouri Enrollees 5

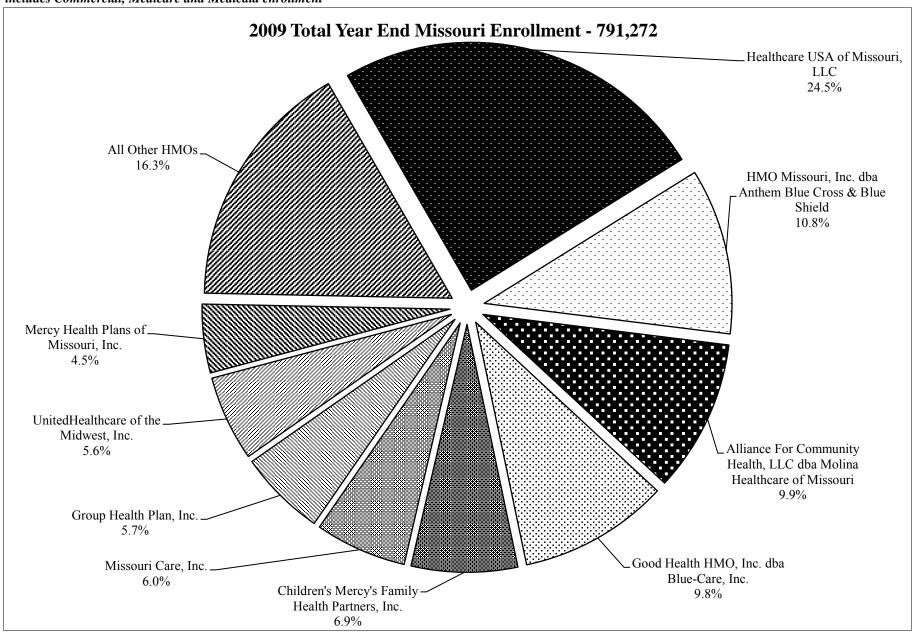
includes Commercial, Medicare and Medicaid enrollment

Average Age of All Missouri Enrollees & Percent of All Missouri Enrollees Who Are Female



■ Average Age of All Enrollees

average age of all enrollees (Commercial, Medicare & Medicaid) 28.1 54.9% average percentage of all enrollees who are female

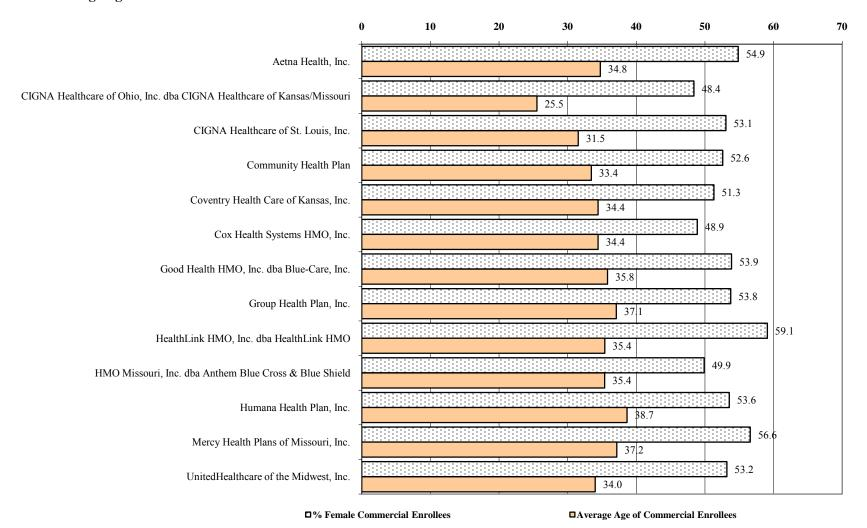


Missouri Year End Commercial Enrollment 1

	Commercia	l Enrollment	% Change in	Commercial Market Share		
Health Maintenance Organization	12/31/09	12/31/08	Enrollment ^{3, 23}	12/31/09	12/31/08	
Aetna Health, Inc.	5,438	10,005	-45.6%	2.1%	3.2%	
CIGNA Healthcare of Ohio, Inc. dba CIGNA Healthcare of Kansas/Missouri	746	925	-19.4%	0.3%	0.3%	
CIGNA Healthcare of St. Louis, Inc.	198	469	-57.8%	0.1%	0.1%	
Community Health Plan	4,496	6,190	-27.4%	1.7%	2.0%	
Coventry Health Care of Kansas, Inc.	21,409	29,678	-27.9%	8.2%	9.4%	
Cox Health Systems HMO, Inc.	5,533	5,033	9.9%	2.1%	1.6%	
Good Health HMO, Inc. dba Blue-Care, Inc.	77,513	75,460	2.7%	29.7%	23.9%	
Group Health Plan, Inc.	22,610	43,166	-47.6%	8.7%	13.7%	
HealthLink HMO, Inc. dba HealthLink HMO ⁶	21	22	-4.5%	0.0%	0.0%	
HMO Missouri, Inc. dba Anthem Blue Cross & Blue Shield	85,601	98,156	-12.8%	32.8%	31.0%	
Humana Health Plan, Inc.	6,170	7,424	-16.9%	2.4%	2.3%	
Mercy Health Plans of Missouri, Inc.	20,044	25,070	-20.0%	7.7%	7.9%	
UnitedHealthcare of the Midwest, Inc.	11,523	14,588	-21.0%	4.4%	4.6%	
Withdrawn HMOs and/or Product Lines	0	0	0.0%	0.0%	0.0%	
TOTALS	261,302	316,186	-17.4%	100.0%	100.0%	

Missouri Commercial Enrollment Demographics ⁵

Average Age of Missouri Commercial Enrollees & Percent of Missouri Commercial Enrollees Who Are Female



average age of commercial enrollees 35.6 average % of commercial enrollees who are female 52.4%

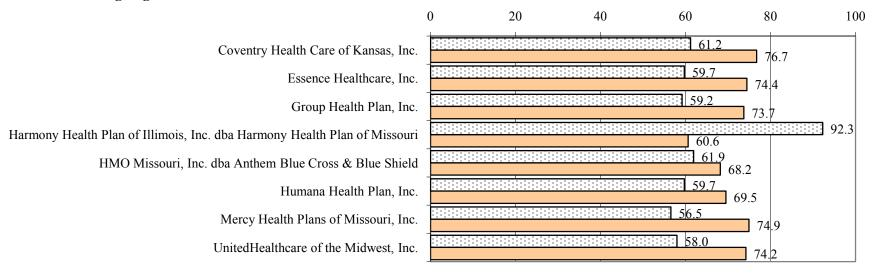
Missouri Year End Medicare & Medicaid Enrollment 1

Medicare	Medicare	Enrollment	% Change in	Medicare Market Share	
Health Maintenance Organization	12/31/09	12/31/08	Enrollment ^{3, 23}	12/31/09	12/31/08
Coventry Health Care of Kansas, Inc.	5,822	6,184	-5.9%	5.4%	5.5%
Essence Healthcare, Inc.	17,400	14,490	20.1%	16.1%	12.8%
Group Health Plan, Inc.	22,256	18,778	18.5%	20.6%	16.6%
Harmony Health Plan of Illimois, Inc. dba Harmony Health Plan of Missouri	1,168	1,387	-15.8%	1.1%	1.2%
HMO Missouri, Inc. dba Anthem Blue Cross & Blue Shield	38	43	-11.6%	0.0%	0.0%
Humana Health Plan, Inc.	13,199	12,738	3.6%	12.2%	11.2%
Mercy Health Plans of Missouri, Inc.	15,342	17,212	-10.9%	14.2%	15.2%
UnitedHealthcare of the Midwest, Inc.	32,606	42,531	-23.3%	30.2%	37.5%
Withdrawn HMOs and/or Product Lines	0	0	0.0%	0.0%	0.0%
TOTALS ²	107,831	113,363	-4.9%	100.0%	100.0%

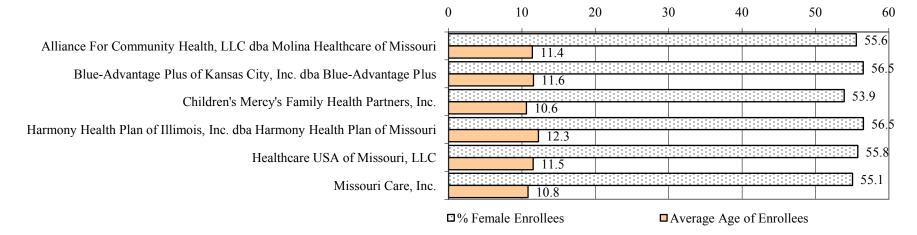
Medicaid	Madicaid	Enrollment	% Change in	Medicaid Market Share	
Blue-Advantage Plus of Kansas City, Inc. dba Blue-Advantage Plus Children's Mercy's Family Health Partners, Inc. Harmony Health Plan of Illimois, Inc. dba Harmony Health Plan of Missouri	12/31/09	12/31/08	Enrollment ^{3, 23}	12/31/09	12/31/08
Alliance For Community Health, LLC dba Molina Healthcare of Missouri	78,639	77,607	1.3%	18.6%	20.0%
Blue-Advantage Plus of Kansas City, Inc. dba Blue-Advantage Plus	31,055	28,405	9.3%	7.4%	7.3%
Children's Mercy's Family Health Partners, Inc.	54,786	47,986	14.2%	13.0%	12.4%
Harmony Health Plan of Illimois, Inc. dba Harmony Health Plan of Missouri	16,623	13,578	22.4%	3.9%	3.5%
Healthcare USA of Missouri, LLC	193,718	179,322	8.0%	45.9%	46.2%
Missouri Care, Inc.	47,318	41,238	14.7%	11.2%	10.6%
Withdrawn HMOs and/or Product Lines	0	0	0.0%	0.0%	0.0%
TOTALS	422,139	388,136	8.8%	100.0%	100.0%

Missouri Medicare & Medicaid Enrollment Demographics 5

Average Age of All Missouri Medicare Enrollees & Percent of All Missouri Medicare Enrollees Who Are Female²



Average Age of All Missouri Medicaid Enrollees & Percent of All Missouri Medicaid Enrollees Who Are Female



 $average \ age \ of \ Medicare \ enrollees \ 73.6$ $average \ \% \ of \ Medicare \ enrollees \ who \ are \ Female \ 58.6\%$

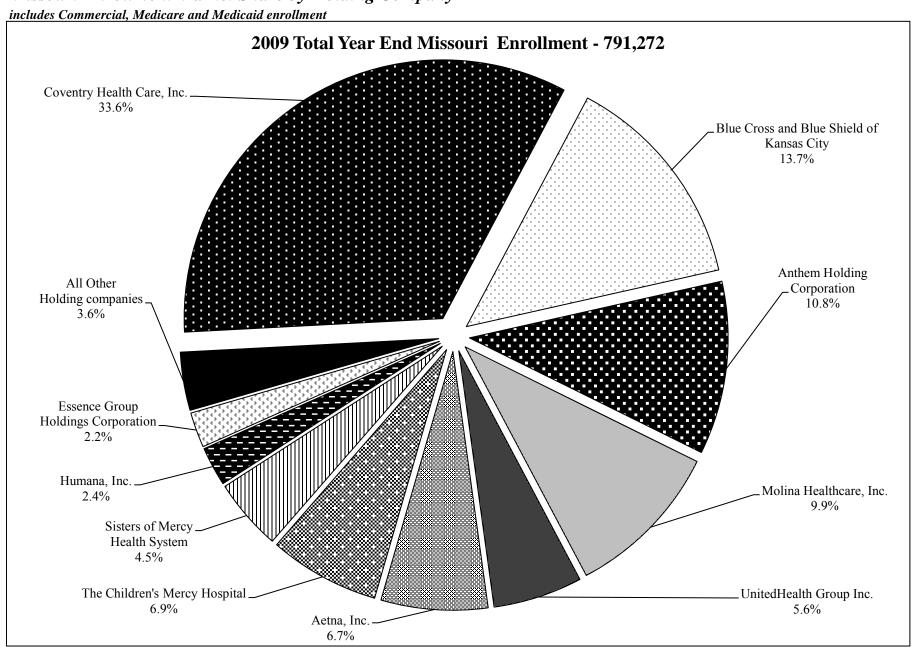
average age of Medicaid enrollees 11.4 average % of Medicaid enrollees who are female 55.5%

Missouri Year End Enrollment by Holding Company 1,7,11

includes Commercial, Medicare and Medicaid enrollment

		Total E	nrollment	Market Share		
Holding Company	Affiliated HMO(s)	12/31/09	12/31/08	12/31/09	12/31/08	
	Coventry Health Care of Kansas, Inc.					
Coventry Health Care, Inc.	Group Health Plan, Inc.	265,815	277,128	33.6%	33.9%	
	Healthcare USA of Missouri, LLC					
Blue Cross and Blue Shield of Kansas City	Blue-Advantage Plus of Kansas City, Inc. dba Blue-Advantage Plus	108,568	103,865	13.7%	12.7%	
Blue Closs and Blue Smeld of Kansas City	Good Health HMO, Inc. dba Blue-Care, Inc.	108,308	103,863	13.770	12.770	
Anthem Holding Corporation	HMO Missouri, Inc. dba Anthem Blue Cross & Blue Shield	85,639	98,199	10.8%	12.0%	
Molina Healthcare, Inc.	Alliance For Community Health, LLC dba Molina Healthcare of Missouri	78,639	77,607	9.9%	9.5%	
UnitedHealth Group Inc.	UnitedHealthcare of the Midwest, Inc.	44,129	57,119	5.6%	7.0%	
Aetna, Inc.	Aetna Health, Inc.	52,756	51,243	6.7%	6.3%	
Aetna, mc.	Missouri Care, Inc.	32,730	31,243	0.770	0.5%	
The Children's Mercy Hospital	Children's Mercy's Family Health Partners, Inc.	54,786	47,986	6.9%	5.9%	
Sisters of Mercy Health System	Mercy Health Plans of Missouri, Inc.	35,386	42,282	4.5%	5.2%	
Humana, Inc.	Humana Health Plan, Inc.	19,369	20,162	2.4%	2.5%	
Essence Group Holdings Corporation	Essence Healthcare, Inc.	17,400	14,490	2.2%	1.8%	
WellCare Health Plans, Inc.	Harmony Health Plan of Illimois, Inc. dba Harmony Health Plan of Missouri	17,791	14,965	2.2%	1.8%	
Heartland Health	Community Health Plan	4,496	6,190	0.6%	0.8%	
Cox Health	Cox Health Systems HMO, Inc.	5,533	5,033	0.7%	0.6%	
CICNA Comparation	CIGNA Healthcare of Ohio, Inc. dba CIGNA Healthcare of Kansas/Missouri	944	1,394	0.1%	0.20/	
CIGNA Corporation	CIGNA Healthcare of St. Louis, Inc.	944	1,394	0.1%	0.2%	
WellPoint, Inc.	HealthLink HMO, Inc. dba HealthLink HMO ⁶	21	22	0.0%	0.0%	
Withdrawn HMOs and/or Product Lines		0	0	0.0%	0.0%	
Totals		791,272	817,685	100.0%	100.0%	

Missouri Enrollment Market Share by Holding Company 5,7,11

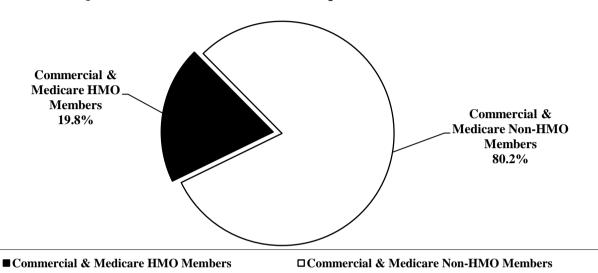


Major Medical Health Plan & Historical Membership

includes Commercial and Medicare membership

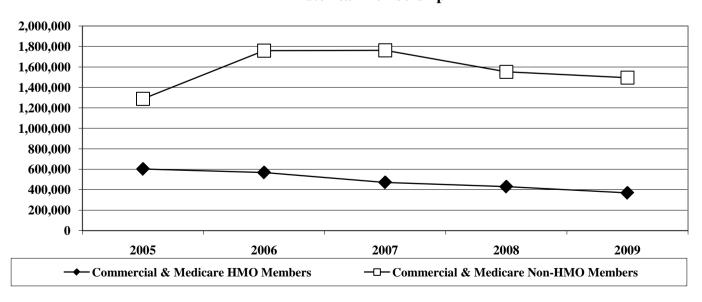
Major Medical Health Plan Membership	Membership	Market Share
Commercial & Medicare HMO Members ⁵	369,133	19.8%
Commercial & Medicare Non-HMO Members ¹⁴	1,495,506	80.2%
TOTALS	1,864,639	100.0%

Major Medical Health Plan Membership - Market Share



Historical Membership	2005	2006	2007	2008	2009
Commercial & Medicare HMO Members ¹	602,168	567,766	471,589	429,549	369,133
Commercial & Medicare Non-HMO Members ¹³	1,287,867	1,759,675	1,762,571	1,552,202	1,495,506
TOTALS	1,890,035	2,327,441	2,234,160	1,981,751	1,864,640

Historical Membership



Individual and Employer Group Comprehensive Medical Expense Information

Missouri Licensed HMOs

This information is broken down into four Enrollment Categories:

Individual – Coverage sold directly to individuals and their families

Small Employer (2 - 50 Employees) – As defined by the federal Health Insurance Portability and Accountability Act (HIPAA).

Large Employer/Union (over 50 Employees) – As defined by the federal Health Insurance Portability and Accountability Act (HIPAA).

Number of Employers – Not applicable on page 18, for individual coverage.

Number of Enrollees – Equals the number of subscribers plus all dependents.

Direct Premium Written – The amount charged when a subscriber contracts for insurance coverage before reinsurance has been ceded and/or assumed.

Direct Premium Earned – The amount of premium at tributable to the coverage already provided in a given period before reinsurance has been ceded and/or assumed.

Direct Losses Paid – The sum of all payments made during the year for the benefit of insurance claimants, before reinsurance has been ceded and/or assumed. These payments include amounts paid in the current year for claims arising from coverage in prior years and exclude amounts which will be paid in future years for claims arising from the current year. Hence, this item is not a measure of actual cost of current coverages, but only of current cash flows.

Direct Losses Incurred – The sum of direct losses paid plus an estimate at the close of the year of the amounts to be paid in the future for all claims arising from the current and all prior years, minus the corresponding estimate made at the close of business for the preceding year. This includes estimated amounts for incurred-but-not-reported (IBNR) claims.

Medical Loss Ratio – Direct Losses Incurred divided by Direct Premiums Earned. In some cases, losses are allocated by the company across all markets, resulting in a consistent Medical Loss Ratio in all markets where the company has business.

Premium PMPM & Average PMPM – For the individual market, average premium per member, per month, is calculated by dividing total reported premium by total reported cumulative member months. F or the group markets, average premium per member, per month, is calculated by assuming that every member reported at the end of the year was there for all 12 months of the year. Total premium is divided by the product of total membership times 12.

Association Groups – information on association groups is generally excluded. The Missouri Department of Insurance, Financial Institutions and Professional Registration (DIFP) doesn't collect data on association group activity, except for associations with special exemptions as set forth in Missouri law at section 376.421, RSMo (HB 1827, 2006). Two HMOs, Coventry Health Care of Kansas, Inc. and Cox Health Systems HMO, Inc. reported this activity. The activity reported is incorporated into the regular large and small employer group data.

NOTE: The number of enrollees and employers is being reported as of December 31, 2009, while premium and loss information is being cumulatively reported for the entire calendar year of 2009. As a result, any company that did not have active enrollment at the end of the year may still have premium and loss information.

Individual Comprehensive Medical Expense Information ⁴

as of 12/31/09

Health Maintenance Organization	Number of	Cumulative Member	Direct Premiums	Direct Premiums	Direct	Direct	Medical Loss	Premium
Health Maintenance Organization	Enrollees	Months	Written	Earned	Losses Paid	Losses Incurred	Ratio ²³	PMPM ²³
Aetna Health, Inc.	10	124	\$56,441	\$56,441	\$57,369	\$57,693	102.2%	\$455.17
Good Health HMO, Inc. dba Blue-Care, Inc.	88	1,158	\$448,149	\$448,149	\$644,226	\$384,659	85.8%	\$387.00
Group Health Plan, Inc.	4	69	\$120,009	\$120,009	\$73,078	\$68,904	57.4%	\$1,739.26
HealthLink HMO, Inc. dba HealthLink HMO^6	22	261	\$145,294	\$145,294	\$67,163	\$61,891	42.6%	\$556.68
HMO Missouri, Inc. dba Anthem Blue Cross & Blue Shield	712	10,261	\$4,459,959	\$4,461,097	\$4,041,237	\$3,548,163	79.5%	\$434.76
Humana Health Plan, Inc.	2	34	\$35,962	\$35,962	\$39,542	\$37,842	105.2%	\$1,057.71
All HMOs	828	11,783	\$5,209,373	\$5,210,511	\$4,865,246	\$4,101,459	78.7%	\$442.21

Large Employer Comprehensive Medical Expense Information ⁵

HIPAA Large Employer/Union Definition (over 50 employees)

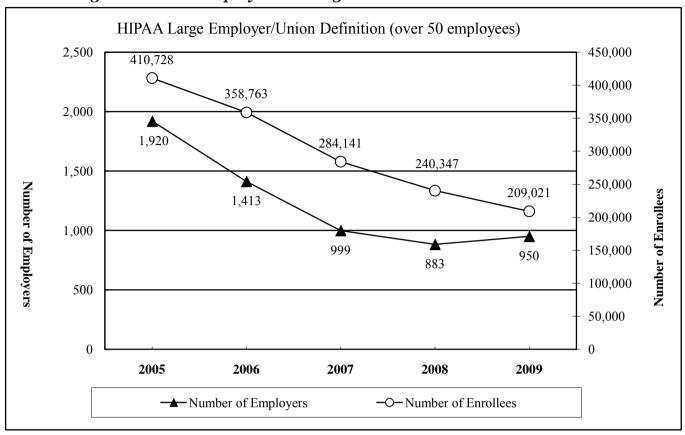
	as of 1	2/31/09	Direct	Direct	Direct	Direct	Medical	Average
Health Maintenance Organization	Number of	Number of	Premiums	Premiums	Losses	Losses	Loss	Premium
	Employers	Enrollees	Written	Earned	Paid	Incurred	Ratio 23	PMPM ²³
Aetna Health, Inc.	327	5,363	\$25,658,424	\$25,658,424	\$24,699,098	\$24,424,796	95.2%	\$398.70
CIGNA Healthcare of Ohio, Inc. dba CIGNA Healthcare of Kansas/Missouri	14	746	\$2,968,491	\$2,968,491	\$2,460,332	\$2,465,281	83.0%	\$331.60
CIGNA Healthcare of St. Louis, Inc.	9	197	\$1,605,924	\$1,605,924	\$1,275,111	\$1,228,594	76.5%	\$679.32
Community Health Plan	14	1,610	\$15,206,284	\$15,206,284	\$14,869,839	\$14,932,570	98.2%	\$787.07
Coventry Health Care of Kansas, Inc. ²⁴	26	15,462	\$59,684,865	\$59,684,865	\$51,022,298	\$51,150,667	85.7%	\$321.67
Cox Health Systems HMO, Inc.	13	2,419	\$9,308,193	\$9,308,193	\$7,682,959	\$7,509,786	80.7%	\$320.66
Good Health HMO, Inc. dba Blue-Care, Inc.	227	66,606	\$296,365,809	\$296,365,809	\$263,921,494	\$260,953,136	88.1%	\$370.79
Group Health Plan, Inc.	41	18,827	\$103,208,796	\$103,208,796	\$89,648,479	\$86,754,763	84.1%	\$456.83
HealthLink HMO, Inc. dba HealthLink HMO ⁶	0	0	\$0	\$0	\$0	\$0	0.0%	\$0.00
HMO Missouri, Inc. dba Anthem Blue Cross & Blue Shield	215	47,889	\$192,724,366	\$200,422,786	\$179,264,095	\$175,332,864	87.5%	\$348.76
Humana Health Plan, Inc.	35	18,568	\$149,460,008	\$149,460,008	\$93,467,921	\$91,970,286	61.5%	\$670.78
Mercy Health Plans of Missouri, Inc.	23	19,956	\$95,451,894	\$95,451,894	\$90,419,346	\$88,947,796	93.2%	\$398.59
UnitedHealthcare of the Midwest, Inc.	6	11,378	\$41,263,103	\$41,263,103	\$40,233,796	\$39,860,873	96.6%	\$302.21
All HMOs	950	209,021	\$992,906,157	\$1,000,604,577	\$858,964,768	\$845,531,412	84.5%	\$398.93

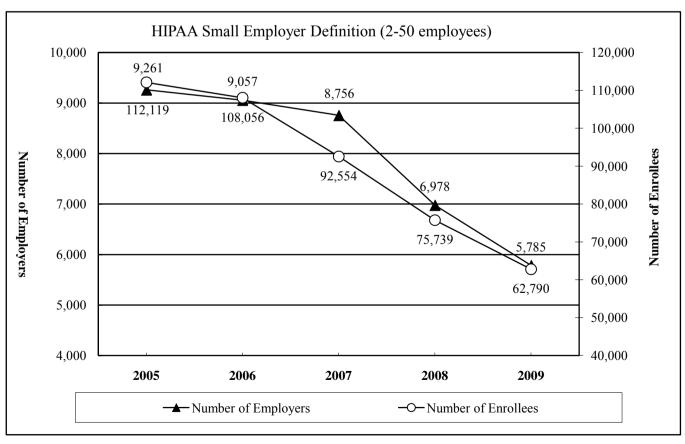
Small Employer Comprehensive Medical Expense Information ⁵

HIPAA Small Employer Definition (2-50 Employees)

	as of 1	2/31/09	Direct	Direct	Direct	Direct	Medical	Average
Health Maintenance Organization	Number of	Number of	Premiums	Premiums	Losses	Losses	Loss	Premium
	Employers	Enrollees	Written	Earned	Paid	Incurred	Ratio 23	PMPM ²³
Aetna Health, Inc.	73	384	\$2,834,574	\$2,834,574	\$2,644,006	\$2,611,897	92.1%	\$615.14
CIGNA Healthcare of Ohio, Inc. dba CIGNA Healthcare of Kansas/Missouri	0	0	\$0	\$0	\$0	\$0	0.0%	\$0.00
CIGNA Healthcare of St. Louis, Inc.	0	0	\$0	\$0	\$0	\$0	0.0%	\$0.00
Community Health Plan	175	3,060	\$8,737,938	\$8,737,938	\$8,284,690	\$8,321,144	95.2%	\$237.96
Coventry Health Care of Kansas, Inc. ²⁴	700	5,947	\$23,690,722	\$23,690,722	\$19,002,814	\$18,515,205	78.2%	\$331.97
Cox Health Systems HMO, Inc.	55	1,702	\$6,468,406	\$6,468,406	\$5,339,006	\$5,218,665	80.7%	\$316.71
Good Health HMO, Inc. dba Blue-Care, Inc.	1,308	9,923	\$38,637,000	\$38,637,000	\$28,223,000	\$29,531,000	76.4%	\$324.47
Group Health Plan, Inc.	284	3,779	\$15,548,837	\$15,548,837	\$16,087,922	\$15,281,133	98.3%	\$342.88
HealthLink HMO, Inc. dba HealthLink HMO ⁶	0	0	\$0	\$0	\$0	\$0	0.0%	\$0.00
HMO Missouri, Inc. dba Anthem Blue Cross & Blue Shield	3,139	36,818	\$124,247,937	\$124,384,441	\$93,584,202	\$91,720,815	73.7%	\$281.53
Humana Health Plan, Inc.	24	883	\$1,858,783	\$1,858,783	\$5,037,264	\$5,083,150	273.5%	\$175.42
Mercy Health Plans of Missouri, Inc.	16	149	\$836,186	\$836,186	\$1,036,137	\$838,234	100.2%	\$467.67
UnitedHealthcare of the Midwest, Inc.	11	145	\$1,558,178	\$1,558,178	\$1,164,388	\$1,153,595	74.0%	\$895.50
All HMOs	5,785	62,790	\$224,418,561	\$224,555,065	\$180,403,429	\$178,274,838	79.4%	\$298.02

5 Year Large and Small Employer Coverage Trends 1





HMO Financial Information

The tables and charts in this section describe the financial operations of health maintenance organizations licensed and active in Missouri in 2009.

The first portion of the section pertains to the HMOs' Missouri market activities including:

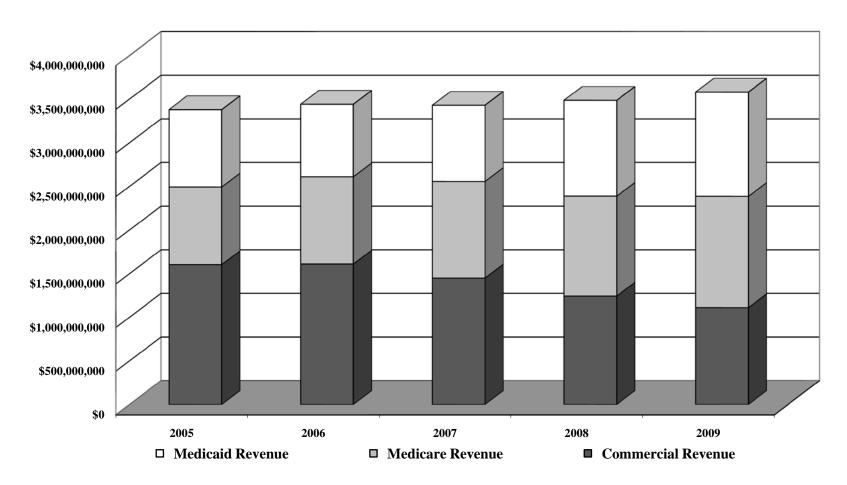
- Total Missouri premium by payment category (Commercial, Medicare, and Medicaid revenues) from 2005 to 2009;
- Missouri market shares by HMO and by holding company; and
- Commercial premiums per member per month (PMPM).

The second half of this section focuses on the HMOs' nationwide business experience. C ore items are presented from each HMO's financial statement.

In addition, three tables depicting the business experience of the HMOs indicate the relative liquidity, efficiency and performance of each HMO. Included in these indicators are medical loss and administrative expense ratios, which are commonly tracked as measures of an HMO's cost-management effectiveness. Note that these ratios and indicators are dependent upon the model type, length of time in operations and accounting practices. If necessary, adjustments have been made (and noted) to maintain data comparability.

Though these ratios and indicators have been commonly accepted and often referred to in industry analyses, no benchmarks or target values have been established. The values shown for any one HMO relative to another are not meant to be interpreted as an endorsement or rating by DIFP. The information is intended to serve only as a basis for comparison, using commonly accepted industry measures.

Missouri Year End Premium Related Revenue Totals 7



Missouri Premium Related Revenue Totals and % Change³

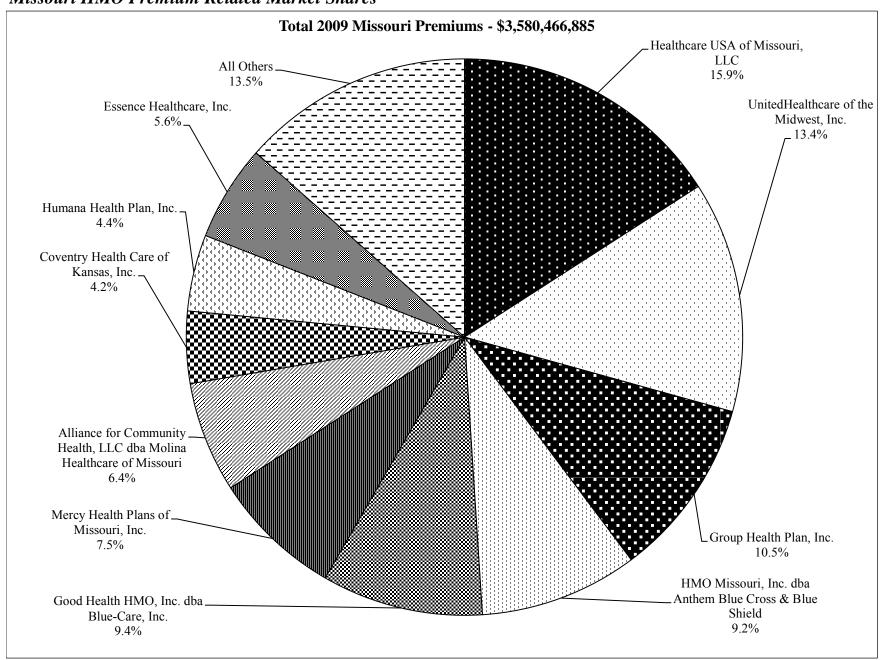
	2005	2006	% Change (2005-2006) ³	2007	% Change (2006-2007) ³	2008	% Change (2007-2008) ³	2009	% Change (2008-2009) ³
Commercial Revenue	\$ 1,603,071,204	\$ 1,609,932,208	0.4%	\$ 1,449,596,165	-10.0%	\$ 1,242,499,634	-14.3%	\$ 1,110,030,574	-10.7%
Medicare Revenue ²	\$ 890,486,448	\$ 999,928,985	12.3%	\$ 1,106,468,651	10.7%	\$ 1,145,071,884	3.5%	\$ 1,275,379,243	11.4%
Medicaid Revenue	\$ 885,092,454	\$ 830,626,305	-6.2%	\$ 872,929,908	5.1%	\$ 1,097,928,028	25.8%	\$ 1,195,057,068	8.8%
Total Premium Revenue	\$ 3,378,650,106	\$ 3,440,487,498	1.8%	\$ 3,428,994,724	-0.3%	\$ 3,485,499,546	1.6%	\$ 3,580,466,885	2.7%

Missouri HMO Premium Related Data ⁴

in descending order of 2009 Missouri Market Share

Health Maintenance Organization	Missouri Market Share	Missouri Commercial Premiums	Missouri Medicare Premiums ²	Missouri Medicaid Premiums	Total Missouri Premiums	% Change in Premium Related Revenues (2008-2009) ^{3, 23}
Healthcare USA of Missouri, LLC	15.9%	\$0	\$0	\$569,032,007	\$569,032,007	10.6%
UnitedHealthcare of the Midwest, Inc.	13.4%	\$42,821,281	\$437,891,595	\$0	\$480,712,876	5.4%
Group Health Plan, Inc.	10.5%	\$118,877,642	\$255,328,599	\$0	\$374,206,241	-4.3%
HMO Missouri, Inc. dba Anthem Blue Cross & Blue Shield	9.2%	\$329,268,324	\$265,726	\$0	\$329,534,050	-4.3%
Good Health HMO, Inc. dba Blue-Care, Inc.	9.4%	\$335,450,958	\$0	\$0	\$335,450,958	11.5%
Mercy Health Plans of Missouri, Inc.	7.5%	\$96,288,080	\$173,871,281	\$0	\$270,159,361	-7.0%
Alliance for Community Health, LLC dba Molina Healthcare of Missouri	6.4%	\$0	\$0	\$230,222,478	\$230,222,478	2.2%
Coventry Health Care of Kansas, Inc.	4.2%	\$86,578,568	\$63,324,671	\$0	\$149,903,239	-17.2%
Humana Health Plan, Inc.	4.4%	\$27,737,106	\$131,414,419	\$0	\$159,151,525	3.3%
Essence Healthcare, Inc.	5.6%	\$0	\$199,608,151	\$0	\$199,608,151	33.4%
Children's Mercy's Family Health Partners, Inc.	3.8%	\$0	\$0	\$137,543,071	\$137,543,071	11.0%
Missouri Care, Inc.	3.5%	\$0	\$0	\$124,043,374	\$124,043,374	10.3%
Blue-Advantage Plus of Kansas City, Inc. dba Blue-Advantage Plus	2.4%	\$0	\$0	\$87,127,017	\$87,127,017	2.6%
Harmony Health Plan of Illinois, Inc. dba Harmony Health Plan of Missouri	1.7%	\$0	\$13,674,801	\$47,089,121	\$60,763,922	26.5%
Aetna Health, Inc.	0.8%	\$28,407,716	\$0	\$0	\$28,407,716	-28.3%
Community Health Plan	0.7%	\$23,944,222	\$0	\$0	\$23,944,222	-14.2%
Cox Health Systems HMO, Inc.	0.4%	\$15,936,968	\$0	\$0	\$15,936,968	-13.0%
CIGNA Healthcare of Ohio, Inc. dba CIGNA Healthcare of Kansas/Missouri	0.1%	\$2,968,491	\$0	\$0	\$2,968,491	-34.5%
CIGNA Healthcare of St. Louis, Inc.	0.0%	\$1,605,924	\$0	\$0	\$1,605,924	15.3%
HealthLink HMO, Inc. dba HealthLink HMO ⁶	0.0%	\$145,294	\$0	\$0	\$145,294	-21.8%
All HMOs with Missouri Premiums in 2009	100.0%	\$1,110,030,574	\$1,275,379,243	\$1,195,057,068	\$3,580,466,885	2.7%

Missouri HMO Premium Related Market Shares ⁴



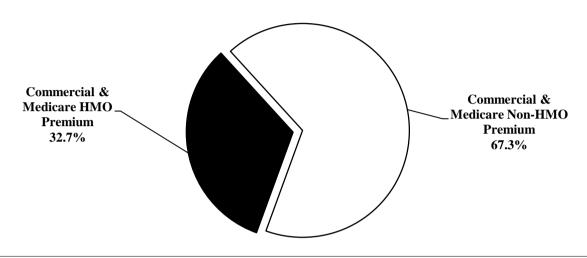
Major Medical Health Plan & Historical Premium

■Commercial & Medicare HMO Premium

includes Commercial and Medicare premium

Major Medical Health Plans Premiums	Premiums	Market Share
Commercial & Medicare HMO Premium ⁴	\$2,385,409,817	32.7%
Commercial & Medicare Non-HMO Premium ¹⁴	\$4,917,906,054	67.3%
TOTALS	\$7,303,315,871	100.0%

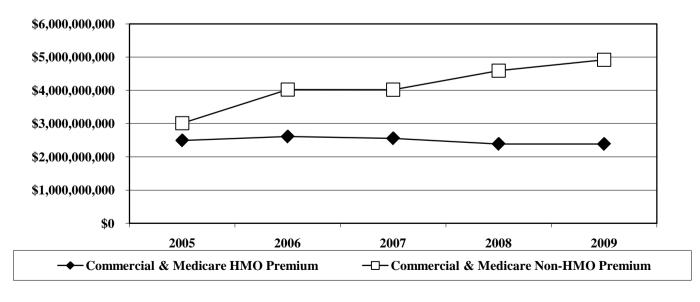
Major Medical Health Plans Premiums - Market Share



Premium Membership	2005	2006	2007	2008	2009
Commercial & Medicare HMO Premium ⁷	\$2,493,557,652	\$2,609,861,193	\$2,556,064,816	\$2,387,571,518	\$2,385,409,817
Commercial & Medicare Non-HMO Premium ¹³	\$3,011,349,008	\$4,023,660,204	\$4,020,142,689	\$4,590,250,670	\$4,917,906,054
TOTALS	\$5,504,906,660	\$6,633,521,397	\$6,576,207,505	\$6,977,822,188	\$7,303,315,871

Historical Premiums

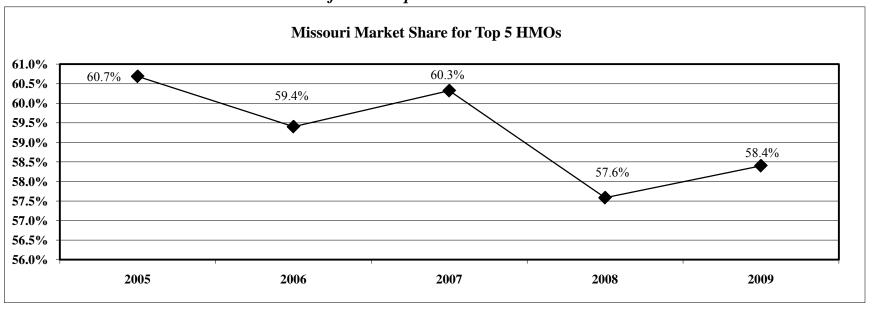
□ Commercial & Medicare Non-HMO Premium



Top 5 Market Share HMOs by Year 7

2005 16.2% UnitedHealthcare of the Midwest, Inc. 12.9% Group Health Plan, Inc. 2008 14.8% Healthcare USA of Missouri, LLC 13.1% UnitedHealthcare of the Midwest, Inc.	
11.3% Mercy Health Plans of Missouri, Inc. 11.2% Group Health Plan, Inc.	
10.2% Healthcare USA of Missouri, LLC 9.9% HMO Missouri, Inc. dba Anthem Blue Cross & Blue Sh	ield
10.1% HMO Missouri, Inc. dba Anthem Blue Cross & Blue Shield 8.6% Good Health HMO, Inc. dba Blue-Care, Inc.	
2006 16.3% UnitedHealthcare of the Midwest, Inc. 2009 15.9% Healthcare USA of Missouri, LLC	
12.4% Group Health Plan, Inc. 13.4% UnitedHealthcare of the Midwest, Inc.	
11.7% HMO Missouri, Inc. dba Anthem Blue Cross & Blue Shield 10.5% Group Health Plan, Inc.	
9.5% Mercy Health Plans of Missouri, Inc. 9.2% HMO Missouri, Inc. dba Anthem Blue Cross & Blue Sh	ield
9.5% Healthcare USA of Missouri, LLC 9.4% Good Health HMO, Inc. dba Blue-Care, Inc.	
2007 17 00/ Hariad Harakharan afaha Midasan Lua	
2007 16.0% UnitedHealthcare of the Midwest, Inc.	
12.8% Healthcare USA of Missouri, LLC	
11.7% Group Health Plan, Inc.	
11.0% HMO Missouri, Inc. dba Anthem Blue Cross & Blue Shield	
8.8% Mercy Health Plans of Missouri, Inc.	

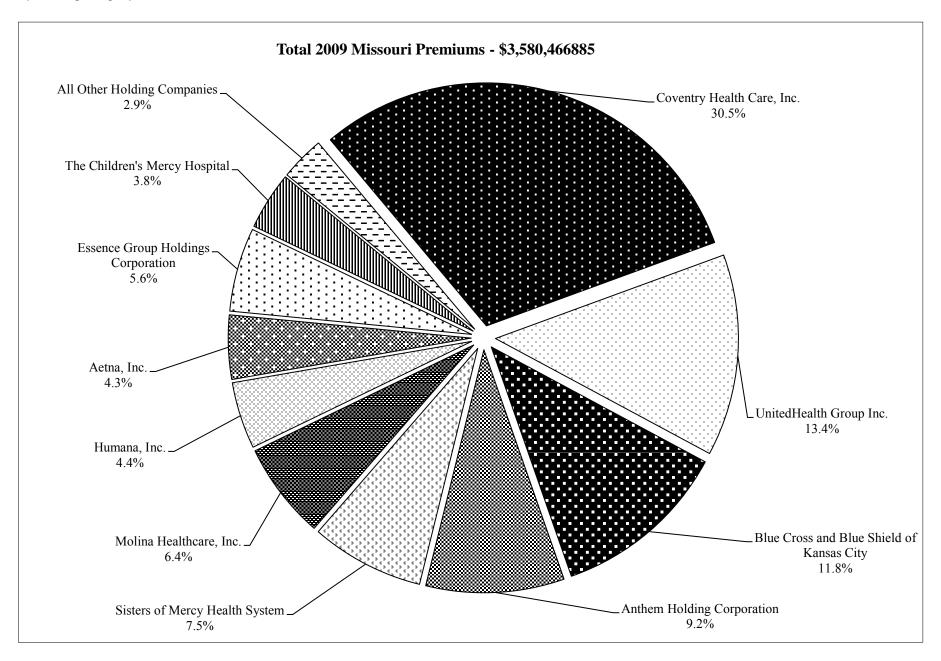
Historical Missouri Market Concentration for the Top 5 HMOs Based on Premium



Missouri HMO Premium Related Data by Holding Company 4,11 in descending order of 2009 Missouri Market Share

Holding Companies	Missouri Market Share	Missouri Commercial Premiums	Missouri Medicare Revenue ²	Missouri Medicaid Revenue	Total MO Premium Related Revenues	% Change in Premium Related Revenues (2008-2009) ^{3, 23}
Coventry Health Care, Inc.	30.5%	\$205,456,210	\$318,653,270	\$569,032,007	\$1,093,141,487	0.6%
UnitedHealth Group Inc.	13.4%	\$42,821,281	\$437,891,595	\$0	\$480,712,876	5.4%
Blue Cross and Blue Shield of Kansas City	11.8%	\$335,450,958	\$0	\$87,127,017	\$422,577,975	5.0%
Anthem Holding Corporation	9.2%	\$329,268,324	\$265,726	\$0	\$329,534,050	-4.3%
Sisters of Mercy Health System	7.5%	\$96,288,080	\$173,871,281	\$0	\$270,159,361	-7.0%
Molina Healthcare, Inc.	6.4%	\$0	\$0	\$230,222,478	\$230,222,478	2.2%
Humana, Inc.	4.4%	\$27,737,106	\$131,414,419	\$0	\$159,151,525	3.3%
Aetna, Inc.	4.3%	\$28,407,716	\$0	\$124,043,374	\$152,451,090	0.3%
Essence Group Holdings Corporation	5.6%	\$0	\$199,608,151	\$0	\$199,608,151	33.4%
The Children's Mercy Hospital	3.8%	\$0	\$0	\$137,543,071	\$137,543,071	11.0%
WellCare Health Plans, Inc.	1.7%	\$0	\$13,674,801	\$47,089,121	\$60,763,922	26.5%
Heartland Health	0.7%	\$23,944,222	\$0	\$0	\$23,944,222	-14.2%
Cox Health	0.4%	\$15,936,968	\$0	\$0	\$15,936,968	-13.0%
CIGNA Corporation	0.1%	\$4,574,415	\$0	\$0	\$4,574,415	-22.8%
WellPoint, Inc.	0.0%	\$145,294	\$0	\$0	\$145,294	-21.8%
All HMO Subsidiaries with MO Premiums in 2009	100.0%	\$1,110,030,574	\$1,275,379,243	\$1,195,057,068	\$3,580,466,885	2.7%

by Holding Company

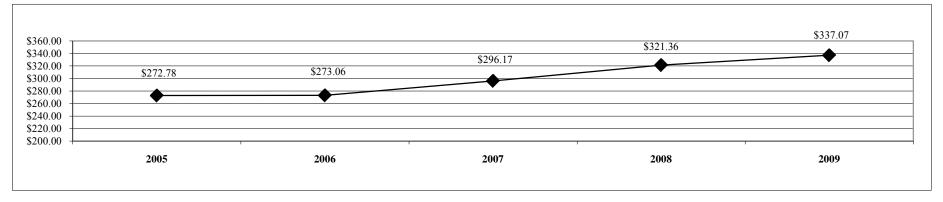


Missouri Commercial Premiums Per Member Per Month ⁴

		nmercial P lber Per M	remiums onth (PMPM)		nercial is Earned		mercial Iember Months
Health Maintenance Organization	2009	2008	% Change ^{3, 23}	2009	2008	2009	2008
Aetna Health, Inc.	\$333.53	\$317.30	5.1%	\$28,407,716	\$39,600,550	85,173	124,806
CIGNA Healthcare of Ohio, Inc. dba CIGNA Healthcare of Kansas/Missouri	\$336.37	\$319.33	5.3%	\$2,968,491	\$4,529,643	8,825	14,185
CIGNA Healthcare of St. Louis, Inc.	\$322.60	\$281.93	14.4%	\$1,605,924	\$1,393,286	4,978	4,942
Community Health Plan	\$374.93	\$371.75	0.9%	\$23,944,222	\$27,903,349	63,864	75,060
Coventry Health Care of Kansas, Inc.	\$314.67	\$289.48	8.7%	\$86,578,568	\$115,552,323	275,142	399,168
Cox Health Systems HMO, Inc.	\$311.88	\$303.45	2.8%	\$15,936,968	\$18,320,848	51,100	60,375
Good Health HMO, Inc. dba Blue-Care, Inc.	\$361.73	\$356.35	1.5%	\$335,450,958	\$300,887,988	927,346	844,353
Group Health Plan, Inc.	\$363.68	\$328.29	10.8%	\$118,877,642	\$180,748,585	326,878	550,572
HealthLink HMO, Inc. dba HealthLink HMO ⁶	\$556.68	\$703.34	-20.9%	\$145,294	\$185,682	261	264
HMO Missouri, Inc. dba Anthem Blue Cross & Blue Shield	\$305.11	\$278.79	9.4%	\$329,268,324	\$344,018,281	1,079,168	1,233,987
Humana Health Plan, Inc.	\$381.53	\$352.12	8.4%	\$27,737,106	\$31,111,642	72,699	88,354
Mercy Health Plans of Missouri, Inc.	\$362.35	\$355.45	1.9%	\$96,288,080	\$112,535,780	265,732	316,602
UnitedHealthcare of the Midwest, Inc.	\$324.45	\$319.79	1.5%	\$42,821,281	\$49,154,616	131,982	153,710
Withdrawn HMO's	\$0.00	\$0.00	0.0%	\$0	\$16,557,061	0	0
All HMOs with Missouri Premiums in Each Year	\$ 337.07	\$321.36	4.9%	\$1,110,030,574	\$1,242,499,634	3,293,148	3,866,378
Average Commercial Premium Per Member Per Month, All HMO's \$340.00 \$335.00 \$330.00 \$325.00 \$320.00 \$315.00	\$1,300,000,0 \$1,250,000,0 \$1,200,000,0 \$1,150,000,0 \$1,100,000,0 \$1,050,000,0	000	Premiums Earned, All HMO's	\$1,110,030,574	4.000.000	Cumulative Member Montl	3,293,148
2008 2009	\$1,000,000,0	00	2008	2009	3,000,000	2008	2009

Missouri Historical Commercial Premiums Per Member Per Month

Health Maintenance Organization	2005	2006	2007	2008	2009	% Change (2005 - 2009) ²⁰
Aetna Health, Inc.	\$252.26	\$263.05	\$276.65	\$317.30	\$333.53	32.2%
CIGNA Healthcare of Ohio, Inc. dba CIGNA Healthcare of Kansas/Missouri	\$236.70	\$259.55	\$276.82	\$319.33	\$336.37	42.1%
CIGNA Healthcare of St. Louis, Inc.	\$294.48	\$310.41	\$340.23	\$281.93	\$322.60	9.5%
Community Health Plan	\$295.29	\$323.99	\$330.18	\$371.75	\$374.93	27.0%
Coventry Health Care of Kansas, Inc.	\$242.27	\$252.31	\$263.26	\$289.48	\$314.67	29.9%
Cox Health Systems HMO, Inc.	\$236.23	\$234.77	\$258.25	\$303.45	\$311.88	32.0%
Good Health HMO, Inc. dba Blue-Care, Inc.	\$278.90	\$301.32	\$335.98	\$356.35	\$361.73	29.7%
Group Health Plan, Inc.	\$244.80	\$261.19	\$300.74	\$328.29	\$363.68	48.6%
HealthLink HMO, Inc. dba HealthLink HMO ⁶	\$61.34	\$43.09	\$32.82	\$703.34	\$381.53	521.9%
HMO Missouri, Inc. dba Anthem Blue Cross & Blue Shield	\$235.95	\$251.89	\$264.47	\$278.79	\$556.68	135.9%
Humana Health Plan, Inc.	\$256.52	\$302.69	\$326.15	\$352.12	\$305.11	18.9%
Mercy Health Plans of Missouri, Inc.	\$259.56	\$280.40	\$334.34	\$355.45	\$362.35	39.6%
UnitedHealthcare of the Midwest, Inc.	\$315.19	\$341.94	\$337.21	\$319.79	\$324.45	2.9%
Withdrawn HMO's	\$261.92	\$288.09	\$299.51	\$0.00	\$0.00	-100.0%
All HMOs with Missouri Premiums in Each Year ²³	\$272.78	\$273.06	\$296.17	\$321.36	\$337.07	23.6%



Missouri HMO Cost Comparisons

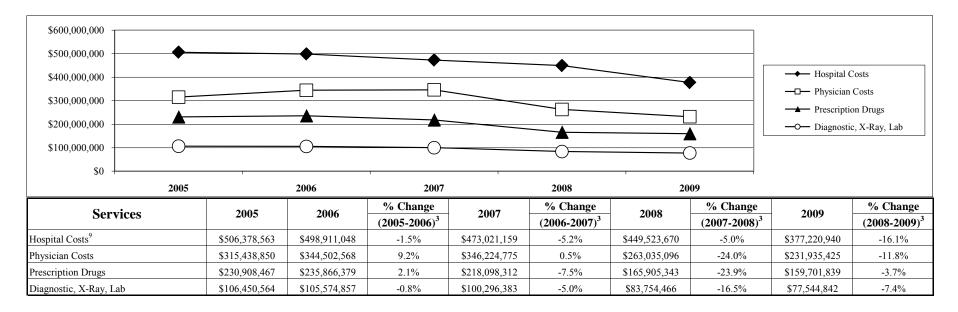
The information in this section shows how dollars are spent on different categories of health care.

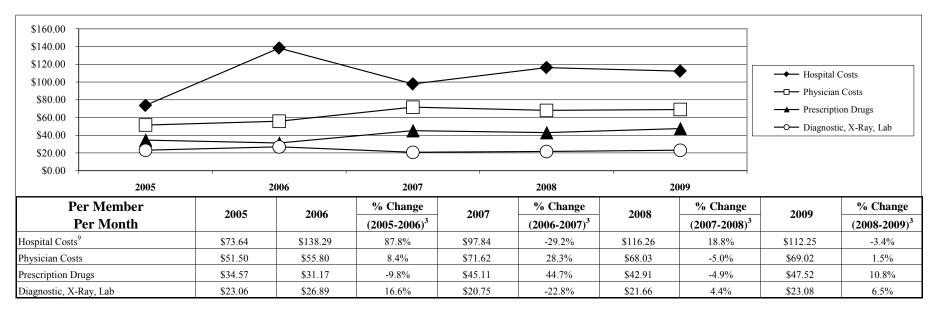
Historically, hospital costs represent the largest percentage of all medical costs. Partly because of its incentives to get preventive care before hospitalization is necessary, managed care was promoted as the most effective solution for addressing rapidly rising medical costs found during the 1970s to the early 1990s. As the data on these pages show, Missouri's commercial HMOs spend proportionally more on pharmacy and outpatient physician care, and proportionally less on inpatient hospital care compared to Medicare and Medicaid HMOs.

In the late 1990's and the early part of the current decade, rising pharmaceutical costs received considerable attention. While dramatic increases have occurred in drug-related spending, health policy a nalysts tend to see pharmaceutical spending as an important 'release valve' slowing the rising cost of hospital care. (See "Outpatient Prescription Drug Expenses in the U.S. Community Population, 2003, MEPS Chartbook No. 16 Medical Expenditure Panel Survey" published by the U.S. Department of Health and Human Services, Agency for Healthcare Research and Quality. http://www.meps.ahrq.gov/mepsweb/data-files/publications/cb16/cb16.pdf)

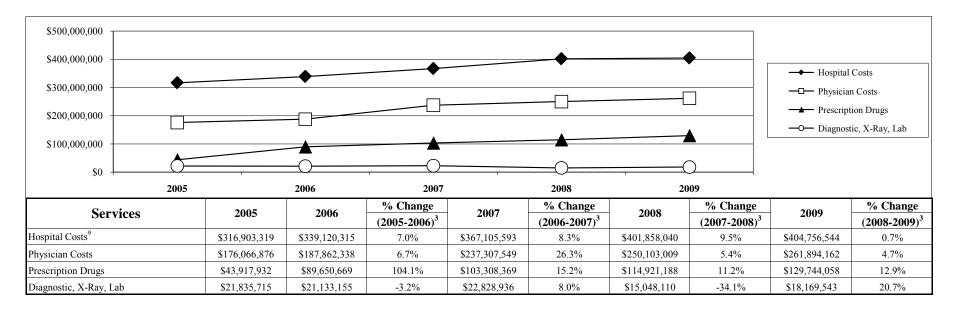
In more recent years, the rising costs of diagnostic imaging have become a target for scrutiny in managed care plans. Plans have begun i mposing s trict prior-authorization requirements for i maging s ervices. There has also been an increase in the use of imaging vendors, to limit the network of imaging providers. But, as with pharmaceutical expenses, the data on diagnostic imaging indicates that diagnostic imaging costs the HMOs af raction of what they pay for hospital and physician care. Attempting to control the cost of imaging services will do little to reduce the total cost of healthcare, but will add significantly to the HMO's administrative costs. In addition, a large and growing body of peer-reviewed medical literature points to the clinical and economic advantages of diagnostic imaging technology, particularly in areas where older diagnostic techniques are known to have reliability problems.

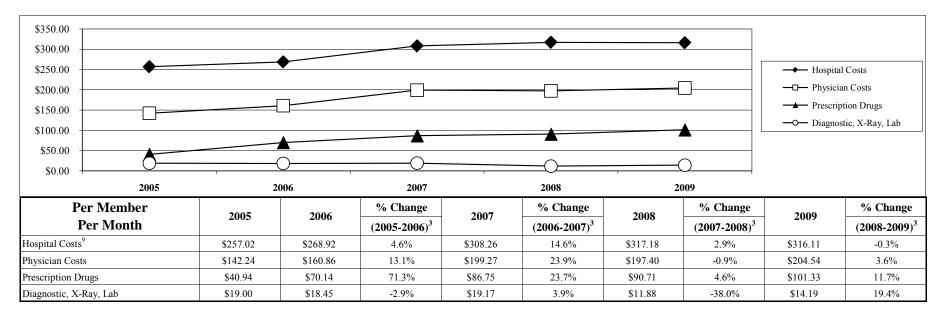
Missouri Commercial Costs 1



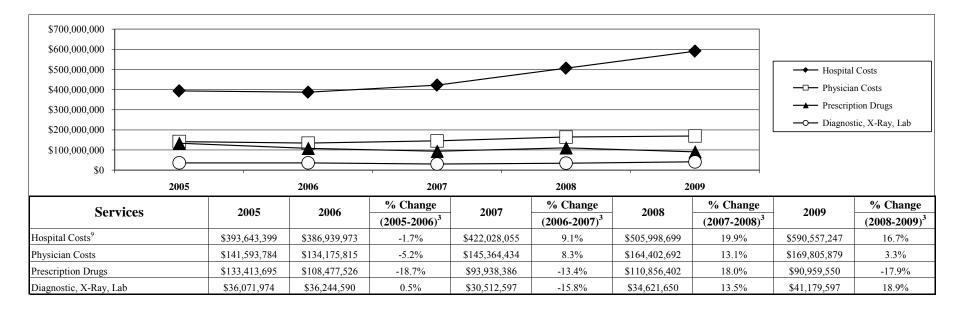


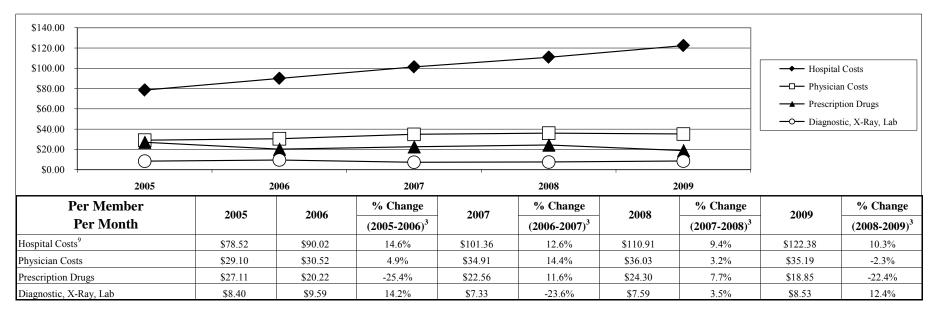
Missouri Medicare Costs 1,2





Missouri Medicaid Costs 1





Missouri Costs of Services

The following pages represent the Total Paid by Missouri HMOs for medical services in specified categories. The Total Paid amount as reported to DIFP is the Total Medical Cost billed by participating providers, after cost-sharing, coordination of benefits and any other cost-offsets have been accounted for. Cost data presented here does not reflect any re-insurance recoveries.

Definitions of Cost Categories:

- A. Inpatient Hospital: Costs incurred due to inpatient hospital utilization, excluding mental health costs.
- **B.** Outpatient Hospital: Costs incurred due to utilization of In/Out Surgery, Hospital/Ambulatory-Same Day Surgery, excluding Non-Hospital services.
- **C. Prescription Drugs:** All covered outpatient prescription costs.
- **D. Inpatient Physician:** Physician costs incurred as a result of inpatient hospital utilization, as well as hospitalist costs, if any. Includes surgeons, anesthesia, etc.
- **E. Outpatient Physician:** Physician costs incurred as a result of non-hospital utilization, <u>excluding</u> Mental Health/Psychiatry/Chemical Dependency and Chiropractic. Includes surgeons, anesthesia, etc.
- F. Emergency Room: Costs incurred due to in-network and out-of-network emergency room utilization.
- **G.** Chiropractic: Costs incurred due to utilization of Chiropractic services.
- **H.** Hair Prostheses: Costs incurred due to section 376.1222, RSMo (Medicaid and state employee health plans only).
- **I. Inpatient Mental Health:** Costs incurred due to inpatient Mental Health utilization, including care for any condition listed in the most recent edition of the Diagnostic and Statistical Manual of Mental Disorders.
- **J. Outpatient Mental Health:** Costs incurred due to outpatient Mental Health utilization, including care for any condition listed in the most recent edition of the Diagnostic and Statistical Manual of Mental Disorders.
- K. Diagnostics: Imaging, pathology, X-ray and lab charges due to inpatient and ambulatory utilization.
- L. Other: Any other medical costs incurred. Excludes administrative costs.
- M. Total Medical Costs: The sum of all amounts reported paid for medical services.
- **N.** Total Capitation Costs: Costs for which payment is made on a capitated basis.
- O. Total Medical Costs Less Capitation Costs: Reflects non-capitated costs in comparison to capitated costs.

Missouri Costs of Services for Commercial Business 5

	A	В	C	D	E	F	G	н	I	ı	K	L	M	N	0
	Inpatient Hospital	Outpatient Hospital	Prescription Drugs	Inpatient Physician	Outpatient Physician	Emergency Room	Chiro- practic	Hair Prostheses	Inpatient Mental Health	Outpatient Mental Health	Diagnostics	Other	Total Medical Costs	Total Capitation Costs	Total Medical Costs Less Capitation Costs
Aetna Health, Inc.	\$4,274,523	\$2,678,417	\$4,556,741	\$329,243	\$2,602,201	\$884,389	\$81,603	\$0	\$157,561	\$41,407	\$4,560,567	\$5,872,196	\$26,038,847	\$84,958	\$25,953,889
CIGNA Healthcare of Ohio, Inc. dba CIGNA Healthcare of Kansas/Missouri	\$364,457	\$229,460	\$218,808	\$46,743	\$181,855	\$50,098	\$3,014	\$0	\$23,625	\$20,151	\$146,870	\$46,885	\$1,331,967	\$55,982	\$1,275,985
CIGNA Healthcare of St. Louis, Inc.	\$6,783,622	\$3,200,155	\$2,955,392	\$1,049,303	\$3,193,458	\$824,722	\$132,818	\$0	\$82,672	\$122,142	\$3,866,667	\$627,037	\$22,837,988	\$94,922	\$22,743,066
Community Health Plan	\$615,635	\$327,651	\$506,443	\$104,021	\$336,042	\$178,915	\$2,381	\$0	\$60,089	\$28,704	\$252,195	\$136,539	\$2,548,615	\$104,841	\$2,443,774
Coventry Health Care of Kansas, Inc.	\$16,886,450	\$13,217,928	\$10,628,816	\$3,575,888	\$16,908,373	\$4,777,512	\$128,262	\$0	\$684,518	\$594,417	\$558,235	\$930,390	\$68,890,790	\$1,938,276	\$66,952,514
Cox Health Systems HMO, Inc.	\$3,261,001	\$2,458,514	\$2,125,000	\$854,405	\$2,706,561	\$313,841	\$57,500	\$0	\$4,435	\$62,001	\$775,057	\$378,223	\$12,996,538	\$9,865	\$12,986,673
Good Health HMO, Inc. dba Blue- Care, Inc.	\$41,621,980	\$33,696,611	\$57,380,098	\$9,712,340	\$44,545,856	\$12,134,821	\$4,674,625	\$0	\$687,570	\$6,160,813	\$31,538,215	\$11,567,261	\$253,720,190	\$5,994,420	\$247,725,770
Group Health Plan, Inc.	\$23,665,348	\$24,365,971	\$17,702,076	\$4,255,238	\$22,876,013	\$4,029,381	\$294,262	\$0	\$316,898	\$673,410	\$1,392,808	\$2,808,024	\$102,379,429	\$1,550,551	\$100,828,878
HealthLink HMO, Inc. dba HealthLink HMO ⁶	\$9,144	\$894	\$31,587	\$598	\$1,787	\$2,519	\$0	\$0	\$0	\$0	\$3,931	\$16,715	\$67,175	\$397	\$66,779
HMO Missouri, Inc. dba Anthem Blue Cross & Blue Shield	\$69,324,657	\$42,893,398	\$38,971,730	\$12,415,910	\$70,873,423	\$14,610,536	\$1,345,011	\$0	\$1,424,700	\$1,201,775	\$29,607,556	\$1,351,004	\$284,019,699	\$0	\$284,019,699
Humana Health Plan, Inc.	\$3,255,154	\$2,940,199	\$5,103,707	\$945,657	\$5,404,945	\$800,888	\$52,496	\$0	\$114,000	\$353,948	\$64,029	\$1,372,773	\$20,407,796	\$785,417	\$19,622,379
Mercy Health Plans of Missouri, Inc.	\$17,795,609	\$3,136,971	\$7,825,326	\$3,039,024	\$14,090,864	\$1,693,736	\$225,282	\$0	\$317,534	\$401,045	\$4,200,078	\$24,144,624	\$76,870,095	\$108,578	\$76,761,518
UnitedHealthcare of the Midwest, Inc.	\$7,622,795	\$10,328,542	\$11,696,115	\$1,830,171	\$10,055,507	\$1,964,496	\$74,120	\$0	\$785,959	\$1,501,568	\$578,633	\$172,192	\$46,610,098	\$1,433,861	\$45,176,237
Totals	\$195,480,375	\$139,474,711	\$159,701,839	\$38,158,540	\$193,776,885	\$42,265,854	\$7,071,375	\$0	\$4,659,561	\$11,161,380	\$77,544,842	\$49,423,865	\$918,719,227	\$12,162,069	\$906,557,158

Missouri Per Member Per Month Costs for Commercial Business ⁵

	A	В	С	D	E	F	G	Н	I	J	К	L	M	N	o
	Inpatient Hospital	Outpatient Hospital	Prescription Drugs	Inpatient Physician	Outpatient Physician	Emergency Room	Chiro- practic	Hair Prostheses	Inpatient Mental Health	Outpatient Mental Health	Diagnostics	Other	Total Medical Costs	Total Capitation Costs	Total Medical Costs Less Capitation Costs
Aetna Health, Inc.	\$52.57	\$32.94	\$56.04	\$4.05	\$32.00	\$10.88	\$1.00	\$0.00	\$1.94	\$0.51	\$56.09	\$72.22	\$320.24	\$1.04	\$319.20
CIGNA Healthcare of Ohio, Inc. dba CIGNA Healthcare of Kansas/Missouri	\$74.82	\$47.11	\$44.92	\$9.60	\$37.33	\$10.29	\$0.62	\$0.00	\$4.85	\$4.14	\$30.15	\$9.63	\$273.45	\$11.49	\$261.96
CIGNA Healthcare of St. Louis, Inc.	\$118.96	\$56.12	\$51.83	\$18.40	\$56.00	\$14.46	\$2.33	\$0.00	\$1.45	\$2.14	\$67.81	\$11.00	\$400.50	\$1.66	\$398.83
Community Health Plan	\$69.11	\$36.78	\$56.85	\$11.68	\$37.72	\$20.08	\$0.27	\$0.00	\$6.75	\$3.22	\$28.31	\$15.33	\$286.10	\$11.77	\$274.33
Coventry Health Care of Kansas, Inc.	\$61.35	\$48.02	\$38.61	\$12.99	\$61.43	\$17.36	\$0.47	\$0.00	\$2.49	\$2.16	\$2.03	\$3.38	\$250.27	\$7.04	\$243.23
Cox Health Systems HMO, Inc.	\$52.89	\$39.87	\$34.46	\$13.86	\$43.90	\$5.09	\$0.93	\$0.00	\$0.07	\$1.01	\$12.57	\$6.13	\$210.78	\$0.16	\$210.62
Good Health HMO, Inc. dba Blue- Care, Inc.	\$41.56	\$33.65	\$57.30	\$9.70	\$44.48	\$12.12	\$4.67	\$0.00	\$0.69	\$6.15	\$31.49	\$11.55	\$253.36	\$5.99	\$247.38
Group Health Plan, Inc.	\$72.78	\$74.93	\$54.44	\$13.09	\$70.35	\$12.39	\$0.90	\$0.00	\$0.97	\$2.07	\$4.28	\$8.64	\$314.85	\$4.77	\$310.09
HealthLink HMO, Inc. dba HealthLink HMO ⁶	\$35.04	\$3.43	\$121.02	\$2.29	\$6.85	\$9.65	\$0.00	\$0.00	\$0.00	\$0.00	\$15.06	\$64.04	\$257.38	\$1.52	\$255.86
HMO Missouri, Inc. dba Anthem Blue Cross & Blue Shield	\$64.23	\$39.74	\$36.11	\$11.50	\$65.66	\$13.54	\$1.25	\$0.00	\$1.32	\$1.11	\$27.43	\$1.25	\$263.14	\$0.00	\$263.14
Humana Health Plan, Inc.	\$45.25	\$40.88	\$70.95	\$13.15	\$75.14	\$11.13	\$0.73	\$0.00	\$0.00	\$4.92	\$0.89	\$19.08	\$283.72	\$10.92	\$272.80
Mercy Health Plans of Missouri, Inc.	\$70.20	\$12.38	\$30.87	\$11.99	\$55.59	\$6.68	\$0.89	\$0.00	\$1.25	\$1.58	\$16.57	\$95.25	\$303.25	\$0.43	\$302.82
UnitedHealthcare of the Midwest, Inc.	\$54.53	\$73.89	\$83.67	\$13.09	\$71.93	\$14.05	\$0.53	\$0.00	\$5.62	\$10.74	\$4.14	\$1.23	\$333.43	\$10.26	\$323.17
Averages ²³	\$58.17	\$41.50	\$47.52	\$11.36	\$57.66	\$12.58	\$2.10	\$0.00	\$1.39	\$3.32	\$23.08	\$14.71	\$273.39	\$3.62	\$269.77

Missouri Costs of Services for Medicare & Medicaid⁵

	A	В	C	D	E	F	G	н	I	J	К	L	М	N	0
Medicare	Inpatient Hospital	Outpatient Hospital	Prescription Drugs	Inpatient Physician	Outpatient Physician	Emergency Room	Chiro- practic	Hair Prostheses	Inpatient Mental Health	Outpatient Mental Health	Diagnostics	Other	Total Medical Costs	Total Capitation Costs	Total Medical Costs Less Capitation Costs
Coventry Health Care of Kansas, Inc.	\$19,019,329	\$6,701,203	\$8,225,528	\$2,666,144	\$11,284,934	\$1,638,227	\$1,438	\$0	\$335,672	\$49,552	\$251,268	\$1,051,473	\$51,224,769	\$567,002	\$50,657,767
Essence Healthcare, Inc.	\$32,871,929	\$4,380,442	\$17,057,433	\$6,233,326	\$37,478,825	\$2,698,040	\$12,788	\$0	\$367,209	\$367,209	\$7,849,095	\$13,928,328	\$123,244,624	\$19,706,719	\$103,537,905
Group Health Plan, Inc.	\$76,710,181	\$33,113,503	\$32,511,891	\$8,901,507	\$39,835,001	\$3,643,445	\$80,036	\$0	\$238,171	\$506,112	\$2,011,923	\$5,542,310	\$203,094,081	\$8,047,678	\$195,046,403
Harmony Health Plan of Illinois, Inc. dba Harmony Health Plan of Missouri	\$3,483,065	\$132,933	\$1,710,758	\$503,364	\$791,732	\$411,264	\$0	\$0	\$593,350	\$64,569	\$408,567	\$1,060,494	\$9,160,096	\$304,900	\$8,855,196
HMO Missouri, Inc. dba Anthem Blue Cross & Blue Shield	\$79,450	\$18,626	\$29,062	\$9,683	\$31,276	\$20,264	\$71	\$0	\$0	\$5,523	\$15,264	\$614	\$209,834	\$0	\$209,834
Humana Health Plan, Inc.	\$28,774,615	\$7,893,559	\$18,322,384	\$6,144,457	\$18,937,451	\$1,936,689	\$36,246	\$0	\$452,384	\$401,473	\$219,050	\$29,096,473	\$112,214,781	\$3,748,025	\$108,466,756
Mercy Health Plans of Missouri, Inc.	\$39,596,892	\$3,377,911	\$25,202,672	\$6,131,762	\$20,918,249	\$840,568	\$27,963	\$0	\$462,908	\$153,757	\$5,317,873	\$28,713,993	\$130,744,548	\$395,828	\$130,348,720
UnitedHealthcare of the Midwest, Inc.	\$90,154,346	\$44,862,690	\$26,684,330	\$30,937,552	\$71,088,898	\$2,397,372	\$23,490	\$0	\$1,742,615	\$1,484,099	\$2,096,503	\$4,446,480	\$275,918,375	\$23,162,733	\$252,755,643
Totals ²	\$290,689,806	\$100,480,868	\$129,744,058	\$61,527,796	\$200,366,366	\$13,585,869	\$182,033	\$0	\$4,192,309	\$3,032,294	\$18,169,543	\$83,840,166	\$905,811,108	\$55,932,885	\$849,878,223

	A	В	С	D	E	F	G	Н	I	J	K	L	M	N	0
Medicaid	Inpatient Hospital	Outpatient Hospital	Prescription Drugs	Inpatient Physician	Outpatient Physician	Emergency Room	Chiro- practic	Hair Prostheses	Inpatient Mental Health	Outpatient Mental Health	Diagnostics	Other	Total Medical Costs	Total Capitation Costs	Total Medical Costs Less Capitation Costs
Alliance For Community Health, LLC dba Molina Healthcare of Missouri	\$51,683,575	\$26,245,583	\$22,479,581	\$11,664,361	\$25,801,059	\$30,358,944	\$0	\$0	\$1,088,212	\$1,523,496	\$2,811,187	\$12,433,291	\$186,089,288	\$13,983,357	\$172,105,931
Blue-Advantage Plus of Kansas City, Inc. dba Blue-Advantage Plus	\$13,778,597	\$11,005,895	\$0	\$3,184,661	\$7,022,354	\$9,194,299	\$0	\$0	\$590,372	\$2,906,844	\$4,063,625	\$2,671,213	\$54,417,860	\$5,541,843	\$48,876,016
Children's Mercy's Family Health Partners, Inc.	\$28,064,239	\$36,671,522	\$0	\$4,762,692	\$1,618,112	\$17,139,306	\$0	\$0	\$2,966,739	\$2,850,396	\$10,765,411	\$8,096,355	\$112,934,772	\$12,535,559	\$100,399,213
Harmony Health Plan of Illinois, Inc. dba Harmony Health Plan of Missouri	\$11,608,297	\$1,006,715	\$2,693,231	\$1,885,189	\$4,271,171	\$5,592,092	\$0	\$0	\$895,671	\$250,560	\$1,908,048	\$3,215,421	\$33,326,395	\$3,288,790	\$30,037,605
Healthcare USA of Missouri, LLC	\$162,278,234	\$62,931,634	\$53,757,434	\$32,013,112	\$58,990,780	\$76,511,557	\$0	\$0	\$6,998,001	\$3,293,177	\$14,292,871	\$14,656,211	\$485,723,011	\$22,926,665	\$462,796,346
Missouri Care, Inc.	\$21,496,505	\$9,461,717	\$12,029,303	\$5,484,084	\$13,108,305	\$15,528,535	\$0	\$0	\$1,907,049	\$1,125,580	\$7,338,455	\$18,026,841	\$105,506,374	\$5,154,309	\$100,352,065
Totals	\$288,909,447	\$147,323,066	\$90,959,550	\$58,994,099	\$110,811,780	\$154,324,733	\$0	\$0	\$14,446,044	\$11,950,052	\$41,179,597	\$59,099,332	\$977,997,700	\$63,430,524	\$914,567,176

Missouri Per Member Per Month Costs for Medicare & Medicaid⁵

	A	В	C	D	E	F	G	н	I	J	K	L	M	N	o
Medicare	Inpatient Hospital	Outpatient Hospital	Prescription Drugs	Inpatient Physician	Outpatient Physician	Emergency Room	Chiro- practic	Hair Prostheses	Inpatient Mental Health	Outpatient Mental Health	Diagnostics	Other	Total Medical Costs	Total Capitation Costs	Total Medical Costs Less Capitation Costs
Coventry Health Care of Kansas, Inc.	\$266.15	\$93.78	\$115.11	\$37.31	\$157.92	\$22.93	\$0.02	\$0.00	\$4.70	\$0.69	\$3.52	\$14.71	\$716.83	\$7.93	\$708.90
Essence Healthcare, Inc.	\$171.49	\$22.85	\$88.99	\$32.52	\$195.52	\$14.08	\$0.07	\$0.00	\$1.92	\$1.92	\$40.95	\$72.66	\$642.94	\$102.81	\$540.14
Group Health Plan, Inc.	\$290.09	\$125.23	\$122.95	\$33.66	\$150.64	\$13.78	\$0.30	\$0.00	\$0.90	\$1.91	\$7.61	\$20.96	\$768.04	\$30.43	\$737.61
Harmony Health Plan of Illinois, Inc. dba Harmony Health Plan of Missouri	\$212.46	\$8.11	\$104.35	\$30.70	\$48.29	\$25.09	\$0.00	\$0.00	\$36.19	\$3.94	\$24.92	\$64.69	\$558.75	\$18.60	\$540.15
HMO Missouri, Inc. dba Anthem Blue Cross & Blue Shield	\$163.81	\$38.40	\$59.92	\$19.97	\$64.49	\$41.78	\$0.15	\$0.00	\$0.00	\$11.39	\$31.47	\$1.27	\$432.65	\$0.00	\$432.65
Humana Health Plan, Inc.	\$181.38	\$49.76	\$115.49	\$38.73	\$119.37	\$12.21	\$0.23	\$0.00	\$2.85	\$2.53	\$1.38	\$183.40	\$707.32	\$23.62	\$683.70
Mercy Health Plans of Missouri, Inc.	\$212.62	\$18.14	\$135.33	\$32.93	\$112.32	\$4.51	\$0.15	\$0.00	\$2.49	\$0.83	\$28.56	\$154.18	\$702.06	\$2.13	\$699.93
UnitedHealthcare of the Midwest, Inc.	\$230.52	\$114.71	\$68.23	\$79.11	\$181.77	\$6.13	\$0.06	\$0.00	\$4.46	\$3.79	\$5.36	\$11.37	\$705.52	\$59.23	\$646.30
Averages ^{2, 23}	\$227.03	\$78.47	\$101.33	\$48.05	\$156.48	\$10.61	\$0.14	\$0.00	\$3.27	\$2.37	\$14.19	\$65.48	\$707.43	\$43.68	\$663.75

	A	В	С	D	E	F	G	Н	I	J	K	L	M	N	0
Medicaid	Inpatient Hospital	Outpatient Hospital	Prescription Drugs	Inpatient Physician	Outpatient Physician	Emergency Room	Chiro- practic	Hair Prostheses	Inpatient Mental Health	Outpatient Mental Health	Diagnostics	Other	Total Medical Costs	Total Capitation Costs	Total Medical Costs Less Capitation Costs
Alliance For Community Health, LLC dba Molina Healthcare of Missouri	\$55.45	\$28.16	\$24.12	\$12.51	\$27.68	\$32.57	\$0.00	\$0.00	\$1.17	\$1.63	\$3.02	\$13.34	\$199.66	\$15.00	\$184.66
Blue-Advantage Plus of Kansas City, Inc. dba Blue-Advantage Plus	\$39.08	\$31.22	\$0.00	\$9.03	\$19.92	\$26.08	\$0.00	\$0.00	\$1.67	\$8.24	\$11.53	\$7.58	\$154.34	\$15.72	\$138.63
Children's Mercy's Family Health Partners, Inc.	\$44.96	\$58.75	\$0.00	\$7.63	\$2.59	\$27.46	\$0.00	\$0.00	\$4.75	\$4.57	\$17.25	\$12.97	\$180.92	\$20.08	\$160.84
Harmony Health Plan of Illinois, Inc. dba Harmony Health Plan of Missouri	\$59.57	\$5.17	\$13.82	\$9.67	\$21.92	\$28.70	\$0.00	\$0.00	\$4.60	\$1.29	\$9.79	\$16.50	\$171.02	\$16.88	\$154.14
Healthcare USA of Missouri, LLC	\$72.65	\$28.17	\$24.07	\$14.33	\$26.41	\$34.25	\$0.00	\$0.00	\$3.13	\$1.47	\$6.40	\$6.56	\$217.44	\$10.26	\$207.18
Missouri Care, Inc.	\$44.05	\$19.39	\$24.65	\$11.24	\$26.86	\$31.82	\$0.00	\$0.00	\$3.91	\$2.31	\$15.04	\$36.94	\$216.19	\$10.56	\$205.63
Averages 23	\$59.87	\$30.53	\$18.85	\$12.23	\$22.96	\$31.98	\$0.00	\$0.00	\$2.99	\$2.48	\$8.53	\$12.25	\$202.67	\$13.14	\$189.53

Results for Nationwide Operations

Missouri Licensed HMOs

This section presents data on national operations for each HMO licensed in Missouri, including an indication of the amount of national operations attributable to Missouri business. Data on basic accounting items is presented. In addition, data on important indicators unique to the insurance industry is also presented.

Please note: This section contains the plan-wide operations data for Blue Cross & Blue Shield of Kansas City, not just the HMO business. This company operates under a dual Health Services Corporation and Health Maintenance Organization license, per §354.475 RSMo. DIFP determined in 1999 that this company shall comply with laws governing HMOs in Missouri, including laws requiring HMOs to file data with DIFP. The company reported no activity in 2009, but is included throughout this report where activity of withdrawn HMO's must be shown for prior years.

This section concludes with five-year trend data on numerous indicators. Financial statements may be amended up to 5 years after they are originally filed. Data from prior years presented here may be different from prior HMO Annual Reports.

Balance Sheet Items

- **A.** % **Missouri Business** Reported Missouri premium-related revenues relative to reported total nationwide premium related revenues (before premiums ceded for reinsurance). Premium-related revenue includes commercial premiums and Medicare and Medicaid revenues recorded on a prepaid basis for the provision of contracted health services.
- **B.** Total Cash and Short Term Investments Cash on hand and investments maturing in one year or less, excluding cash restricted for statutory insolvency reserve requirements or held for contract reserves (e.g., Medicaid grants).
- C. Premium & Health Care Receivables Uncollected premiums, deferred premiums, accrued retrospective premiums, healthcare receivables and other amounts receivable.
- **D.** Total Assets Permitted assets determined in accordance with statutory requirements. Includes: cash, premiums receivable, investment income receivable, health care receivables, short-term and long-term investments, amounts due from affiliates, property and equipment, and aggregate write-ins for other assets.
- **E. Total Liabilities** All obligations, determined in accordance with state statutes, for which an HMO is financially responsible. Includes: Claims unpaid, unpaid claims adjustment expenses, claim reserves, premiums received in advance, general expenses due or accrued, federal and foreign income taxes payable, amounts due to parent, subsidiaries & affiliates, and borrowed money.
- F. Total Capital & Surplus Includes: Common capital stock, preferred capital stock, gross paid in and contributed surplus, surplus notes, unassigned funds less treasury stock at cost.
- G. Total Liabilities, Capital & Surplus Includes: Total Liabilities plus Total Capital and Surplus.

Nationwide Operations ⁴

Balance Sheet Items

			_				_
Health Maintenance Organization	MO % ²³	Total Cash & Short Term Investments	Premium & Health Care Receivables	Total Assets	Total Liabilities	Total Capital & Surplus	Total Liabilities, Capital and Surplus
Aetna Health, Inc.	0.7%	\$69,377,376	\$120,442,985	\$901,507,816	\$475,590,142	\$425,917,674	\$901,507,816
Alliance For Community Health, LLC dba Molina Healthcare of Missouri	100.0%	\$28,023,532	\$18,988,514	\$51,279,406	\$21,319,181	\$29,960,224	\$51,279,405
Blue-Advantage Plus of Kansas City, Inc. dba Blue-Advantage Plus	100.0%	\$1,354,428	\$6,685,483	\$24,195,738	\$12,397,206	\$11,798,532	\$24,195,738
Children's Mercy's Family Health Partners, Inc.	34.2%	\$64,822,574	\$25,777,721	\$114,019,736	\$51,452,233	\$62,567,501	\$114,019,734
CIGNA Healthcare of Ohio, Inc. dba CIGNA Healthcare of Kansas/Missouri	49.0%	\$1,010,539	\$61,245	\$7,023,094	\$3,388,612	\$3,634,482	\$7,023,094
CIGNA Healthcare of St. Louis, Inc.	79.9%	\$1,286,999	\$5,901	\$2,084,073	\$582,030	\$1,502,043	\$2,084,073
Community Health Plan	93.6%	\$2,715,508	\$43,158	\$7,624,979	\$4,360,887	\$3,264,092	\$7,624,979
Coventry Health Care of Kansas, Inc.	53.6%	\$22,580,737	\$6,886,379	\$102,024,727	\$39,553,784	\$62,470,943	\$102,024,727
Cox Health Systems HMO, Inc.	100.0%	\$5,809,103	\$24,933	\$23,264,946	\$4,328,812	\$18,936,134	\$23,264,946
Essence Healthcare, Inc.	62.6%	\$89,463,456	\$3,966,922	\$105,046,923	\$80,509,272	\$24,537,651	\$105,046,923
Good Health HMO, Inc. dba Blue-Care, Inc.	77.3%	\$6,282,687	\$7,300,694	\$113,767,061	\$42,766,892	\$71,000,189	\$113,767,081
Group Health Plan, Inc.	76.5%	\$34,376,638	\$2,352,667	\$208,840,806	\$107,040,400	\$101,800,406	\$208,840,806
Harmony Health Plan of Illinois, Inc. dba Harmony Health Plan of Missouri	15.0%	\$28,804,750	\$76,350,878	\$116,102,468	\$86,541,488	\$29,560,980	\$116,102,468
Healthcare USA of Missouri, LLC	100.0%	\$16,591,033	\$46,547,142	\$126,486,247	\$56,314,923	\$70,171,325	\$126,486,248
HealthLink HMO, Inc. dba HealthLink HMO ⁶	100.0%	(\$1,009,100)	\$0	\$23,620,992	\$653,462	\$22,967,530	\$23,620,992
HMO Missouri, Inc. dba Anthem Blue Cross & Blue Shield	100.0%	\$39,903,774	\$18,217,334	\$135,236,131	\$59,491,088	\$75,745,043	\$135,236,131
Humana Health Plan, Inc.	8.4%	\$134,666,358	\$29,867,597	\$405,427,583	\$229,812,569	\$175,615,014	\$405,427,583
Mercy Health Plans of Missouri, Inc.	91.8%	\$38,658,157	\$9,813,039	\$63,897,647	\$34,096,461	\$29,801,186	\$63,897,647
Missouri Care, Inc.	100.0%	\$7,959,605	\$13,126,147	\$26,965,931	\$15,878,099	\$11,087,832	\$26,965,931
UnitedHealthcare of the Midwest, Inc.	85.6%	\$36,840,417	\$11,519,890	\$163,180,602	\$94,384,320	\$68,796,282	\$163,180,602
All HMOs	34.3%	\$629,518,571	\$397,978,629	\$2,721,596,906	\$1,420,461,861	\$1,301,135,063	\$2,721,596,924
HMOs with MO% of Business > 60% (14 HMOs) ¹⁸	87.4%	\$308,256,237	\$138,591,824	\$1,075,491,482	\$534,123,033	\$541,368,469	\$1,075,491,502

В

C

G

A

Income Statement Items

- **A. Missouri % of Business** Reported Missouri premium-related revenues relative to reported total nationwide premium-related revenues (before premiums ceded for reinsurance). Premium-related revenue includes commercial premiums and Medicare and Medicaid revenues recorded on a prepaid basis for the provision of contracted health services.
- **B.** Net Premium Income Total commercial premiums and Medicare and Medicaid revenues recorded by nationwide business operations on a prepaid basis for the provision of contracted health services, net of premiums ceded for reinsurance. Premium revenues do not include fee-for-service revenues.
- **C. Total Revenues** Includes: Net p remium income, fe e-for-service r evenue, r isk r evenue, c hanges i n unearned premium reserves, and total aggregate revenue write-ins.
- **D.** Total Medical & Hospital Expense Includes: hospital/medical b enefits, o ther p rofessional s ervices, o utside r eferrals, emergency r oom a nd o ut-of-network, incentive p ool a nd w ithhold a djustments, aggregate w rite-ins, **LESS** net r einsurance claims incurred, co-payments, coordination of benefits, and subrogation.
- E. Net Underwriting Gains (Losses) Includes: Total revenues LESS total underwriting deductions.
- F. Net Investment Gains (Losses) Includes: Net investment income earned plus net realized capital gains (or losses).
- G. Federal & Foreign Income Taxes Federal and foreign income taxes paid for the year.
- H. Net Income (Loss) Income adjusted for federal and foreign income taxes paid.

Nationwide Operations 4

Income Statement Items

	A	В	C	D	E	F	G	Н
Health Maintenance Organization	MO % ²³	Net Premium Income	Total Revenues	Total Medical & Hospital Expenses	Net Underwriting Gains (Losses)	Net Investment Gains (Losses)	Federal & Foreign Income Taxes	Net Income (Loss)
Aetna Health, Inc.	0.7%	\$3,957,047,196	\$3,956,932,717	\$3,318,233,784	\$162,778,681	\$32,278,121	\$34,349,314	\$160,707,488
Alliance For Community Health, LLC dba Molina Healthcare of Missouri	100.0%	\$229,990,767	\$229,990,767	\$188,191,798	\$15,001,498	\$184,586	\$4,662,654	\$10,523,430
Blue-Advantage Plus of Kansas City, Inc. dba Blue-Advantage Plus	100.0%	\$86,754,126	\$86,754,126	\$70,108,692	\$584,541	\$615,752	\$355,880	\$822,820
Children's Mercy's Family Health Partners, Inc.	34.2%	\$401,540,950	\$401,516,254	\$345,179,386	\$26,552,208	(\$2,658,778)	\$0	\$23,893,430
CIGNA Healthcare of Ohio, Inc. dba CIGNA Healthcare of Kansas/Missouri	49.0%	\$5,953,500	\$5,953,500	\$5,031,185	(\$66,245)	\$311,365	\$14,775	\$230,345
CIGNA Healthcare of St. Louis, Inc.	79.9%	\$1,973,224	\$1,973,224	\$1,537,280	\$84,018	\$49,273	\$41,410	\$91,881
Community Health Plan	93.6%	\$25,332,537	\$26,809,466	\$24,611,714	\$620,924	(\$856,189)	\$135,510	(\$370,775)
Coventry Health Care of Kansas, Inc.	53.6%	\$275,311,243	\$275,311,493	\$218,918,001	\$23,051,003	\$3,632,891	\$9,332,179	\$17,327,771
Cox Health Systems HMO, Inc.	100.0%	\$15,609,389	\$16,097,845	\$12,858,031	\$1,391,525	\$105,415	(\$360,384)	\$1,857,324
Essence Healthcare, Inc.	62.6%	\$317,538,079	\$317,538,079	\$273,831,339	\$1,383,767	\$182,967	\$433,000	\$1,133,735
Good Health HMO, Inc. dba Blue-Care, Inc.	77.3%	\$432,825,749	\$434,106,799	\$370,586,592	\$19,370,734	\$4,678,945	\$8,423,852	\$15,556,502
Group Health Plan, Inc.	76.5%	\$484,589,294	\$484,589,294	\$418,859,025	\$32,186,258	\$6,510,235	\$14,643,427	\$23,925,764
Harmony Health Plan of Illinois, Inc. dba Harmony Health Plan of Missouri	15.0%	\$386,613,602	\$386,613,602	\$331,102,406	\$4,708,693	\$249,934	\$2,687,920	\$2,270,707
Healthcare USA of Missouri, LLC	100.0%	\$557,385,630	\$557,385,630	\$479,867,691	\$12,665,845	\$2,243,474	\$4,737,162	\$10,172,157
HealthLink HMO, Inc. dba HealthLink HMO ⁶	100.0%	\$75,070	\$100,341	\$61,891	\$16,851,261	\$746,249	\$6,146,430	\$11,451,080
HMO Missouri, Inc. dba Anthem Blue Cross & Blue Shield	100.0%	\$321,792,576	\$329,534,050	\$270,660,132	\$28,339,876	\$1,861,239	\$10,171,506	\$20,029,609
Humana Health Plan, Inc.	8.4%	\$1,767,233,548	\$1,767,214,479	\$1,595,735,980	\$216,364	\$9,604,693	\$435,589	(\$8,901,986)
Mercy Health Plans of Missouri, Inc.	91.8%	\$294,149,759	\$297,160,896	\$255,427,385	\$11,789,055	\$547,033	\$3,448,767	\$8,887,321
Missouri Care, Inc.	100.0%	\$123,876,752	\$123,876,752	\$106,523,974	(\$308,754)	\$213,184	(\$319,910)	(\$4,149,984)
UnitedHealthcare of the Midwest, Inc.	85.6%	\$524,403,834	\$523,117,147	\$440,812,526	\$49,487,651	\$5,322,792	\$17,886,319	\$36,961,308
All HMOs	34.3%	\$10,209,996,825	\$10,222,576,461	\$8,728,138,812	\$406,688,903	\$65,823,181	\$117,225,400	\$332,419,927
HMOs with MO% of Business > 60% (14 HMOs) ¹⁸	87.4%	\$3,416,296,786	\$3,429,034,416	\$2,913,938,070	\$189,448,199	\$22,404,955	\$70,405,623	\$136,892,172

Revenues by Category

- **A.** Total Commercial Premiums Revenue recognized on a prepaid basis from individuals and groups for provision of a specified range of health services over a defined period of time, excluding unearned premiums, which are payments booked in advance of the period to which they apply.
- **B.** Total Medicare Premiums Revenue for services provided to Medicare beneficiaries per arrangement with the Centers for Medicare and Medicaid Services (CMS).
- **C. Total Medicaid Premiums** Revenue for services provided to Medicaid beneficiaries per arrangements with state agencies administering medical assistance under Title XIX of the Social Security Act.
- **D.** Total Premium-Related Revenue (A+B+C) Total commercial premiums, Medicare and Medicaid revenues recorded by nationwide business operations on a prepaid basis for the provision of contracted health services.
- E. Missouri % of "D" Reported Missouri premium-related revenues relative to reported total nationwide premium-related revenues (before premiums ceded for reinsurance). Premium-related revenue includes commercial premiums and Medicare and Medicaid revenues recorded on a prepaid basis for the provision of contracted health services.
- F. Change in Unearned Premium Reserves Change in unearned premium reserves and reserve for rate credits.
- **G.** Total Fee-For-Service & Risk Revenue Fee-For-Service Revenue is revenue from the provision of health services to non-HMO members and to members for health services not covered by their benefit plan. Risk Revenue is revenue from investment, deposit, and reserve accounts.
- **H.** Total Aggregate Write-ins for Other Revenues Miscellaneous revenues not allocated to any other area of the Statement of Revenues, Expenses and Net Worth.
- I. Total Revenues Net Premium Income + Change in Premium Reserves + Fee-for-Services and Risk Revenues + Aggregate Write-ins for Other Revenues.

Nationwide Operations ⁴

Revenues by Category

	A	В	C	D	E	F	G	H	I
Health Maintenance Organization	Total Commercial Premiums	Total Medicare ² Premiums	Total Medicaid Premiums	Total Premium- Related Rev. (A+B+C)	MO % ²³	Change in Unearned Premium Reserves	Total FFS & Risk Revenue	Total Aggregate Write-Ins for Other Revenues	Total Revenues
Aetna Health, Inc.	\$3,283,990,358	\$673,223,142	\$0	\$3,957,213,500	0.7%	(\$114,479)	\$0	\$0	\$3,956,932,717
Alliance For Community Health, LLC dba Molina Healthcare of Missouri	\$0	\$0	\$230,222,478	\$230,222,478	100.0%	\$0	\$0	\$0	\$229,990,767
Blue-Advantage Plus of Kansas City, Inc. dba Blue-Advantage Plus	\$0	\$0	\$87,127,017	\$87,127,017	100.0%	\$0	\$0	\$0	\$86,754,126
Children's Mercy's Family Health Partners, Inc.	\$0	\$0	\$402,278,305	\$402,278,305	34.2%	\$0	\$0	(\$24,696)	\$401,516,254
CIGNA Healthcare of Ohio, Inc. dba CIGNA Healthcare of Kansas/Missouri	\$6,058,144	\$0	\$0	\$6,058,144	49.0%	\$0	\$0	\$0	\$5,953,500
CIGNA Healthcare of St. Louis, Inc.	\$2,009,414	\$0	\$0	\$2,009,414	79.9%	\$0	\$0	\$0	\$1,973,224
Community Health Plan	\$25,581,414	\$0	\$0	\$25,581,414	93.6%	\$0	\$0	\$1,476,929	\$26,809,466
Coventry Health Care of Kansas, Inc.	\$196,046,987	\$83,685,306	\$0	\$279,732,293	53.6%	\$0	\$0	\$250	\$275,311,493
Cox Health Systems HMO, Inc.	\$15,936,968	\$0	\$0	\$15,936,968	100.0%	\$0	\$0	\$488,456	\$16,097,845
Essence Healthcare, Inc.	\$0	\$318,753,901	\$0	\$318,753,901	62.6%	\$0	\$0	\$0	\$317,538,079
Good Health HMO, Inc. dba Blue-Care, Inc.	\$433,735,180	\$0	\$0	\$433,735,180	77.3%	\$1,281,050	\$0	\$0	\$434,106,799
Group Health Plan, Inc.	\$159,959,815	\$328,978,722	\$0	\$488,938,537	76.5%	\$0	\$0	\$0	\$484,589,294
Harmony Health Plan of Illinois, Inc. dba Harmony Health Plan of Missouri	\$0	\$179,640,345	\$224,481,939	\$404,122,284	15.0%	\$0	\$0	\$0	\$386,613,602
Healthcare USA of Missouri, LLC	\$0	\$0	\$569,032,007	\$569,032,007	100.0%	\$0	\$0	\$0	\$557,385,630
HealthLink HMO, Inc. dba HealthLink HMO ⁶	\$145,294	\$0	\$0	\$145,294	100.0%	\$0	\$0	\$25,271	\$100,341
HMO Missouri, Inc. dba Anthem Blue Cross & Blue Shield	\$329,268,324	\$265,726	\$0	\$329,534,050	100.0%	\$7,741,474	\$0	\$0	\$329,534,050
Humana Health Plan, Inc.	\$948,909,077	\$954,486,189	\$0	\$1,903,395,266	8.4%	(\$19,069)	\$0	\$0	\$1,767,214,479
Mercy Health Plans of Missouri, Inc.	\$113,525,242	\$180,870,954	\$0	\$294,396,196	91.8%	\$0	\$5,887	\$3,005,250	\$297,160,896
Missouri Care, Inc.	\$0	\$0	\$124,043,374	\$124,043,374	100.0%	\$0	\$0	\$0	\$123,876,752
UnitedHealthcare of the Midwest, Inc.	\$62,431,725	\$498,829,775	\$0	\$561,261,500	85.6%	(\$1,286,687)	\$0	\$0	\$523,117,147
All HMOs	\$5,577,597,942	\$3,218,734,060	\$1,637,185,120	\$10,433,517,122	34.3%	\$7,602,289	\$5,887	\$4,971,460	\$10,222,576,461
HMOs with MO% of Business > 60% (14 HMOs) ¹⁸	\$1,142,593,376	\$1,327,699,078	\$1,010,424,876	\$3,480,717,330	87.4%	\$7,735,837	\$5,887	\$4,995,906	\$3,429,034,416

Liquidity Indicators

Liquidity indicators are used to measure the HMO's ability to maintain adequate cash balances to meet short-term obligations.

- **A.** Months in Operation (in Missouri) This reflects the months in operation since the issuance of the C ertificate of Authority to do business in the State of Missouri.
- **B.** Current Ratio This reflects the plan's ability to meet short-term obligations with short-term assets. If current assets aren't high enough, an organization is forced to use long-term assets, such as investments, to meet short-term debt, such as claims payable. The standard business ratio of current assets/current liabilities cannot be directly determined under the statutory accounting rules used for regulation of HMOs. For the exact formula used, contact the department's Life & Healthcare Section or the National Association of Insurance Commissioners (NAIC).
- C. Prior Year Current Ratio same as current ratio but prior year
- **D.** Days Cash on Hand The number of days the H MO could cover operating expenses with the current a mount of available cash.

<u>Total Cash + Short Term Investments</u> Total Medical & Hospital Expenses per day*

E. Total Unpaid Claims / Total Revenues - Total unpaid claims as a percentage of total revenue offers an early signal of potential claim management problems in an HMO.

^{*}Total Medical & Hospital Expenses per day - Expenses divided by the number of days in operation during 2009, i.e. 365 days.

Nationwide Operations ⁴

Liquidity Indicators

**		e		2
Months in Operation (in Missouri)	Current Ratio	Prior Year Current Ratio	Days Cash on Hand	Total Unpaid Claims/ Total Revenues
137	34.8%	61.7%	7.6	8.1%
160	220.6%	204.5%	54.4	8.2%
54	65.4%	100.5%	7.1	7.5%
164	176.1%	142.4%	68.5	11.1%
168	24.7%	22.6%	73.3	9.7%
196	218.3%	432.3%	305.6	5.7%
180	68.0%	41.0%	40.3	11.7%
165	68.9%	62.5%	37.6	7.6%
158	134.8%	133.1%	164.9	19.6%
79	111.0%	89.1%	119.2	23.1%
222	34.9%	55.6%	6.2	6.7%
222	47.7%	73.3%	30.0	10.1%
45	124.6%	122.9%	31.8	18.8%
175	113.7%	116.0%	12.6	9.5%
204	-144.4%	151.8%	-5,951.1	0.0%
222	96.5%	79.9%	53.8	7.7%
222	73.7%	28.2%	30.8	8.6%
166	142.7%	154.5%	55.2	4.8%
146	127.4%	115.5%	27.3	10.6%
159	57.5%	36.6%	30.5	9.7%
3,243	70.1%	67.8%	26.3	9.3%
2,342	87.0%	88.2%	38.6	9.9%
	Operation (in Missouri) 137 160 54 164 168 196 180 165 158 79 222 222 45 175 204 222 222 166 146 159 3,243	Operation (in Missouri) Current Ratio 137 34.8% 160 220.6% 54 65.4% 164 176.1% 168 24.7% 196 218.3% 180 68.0% 158 134.8% 79 111.0% 222 34.9% 222 47.7% 45 124.6% 175 113.7% 204 -144.4% 222 96.5% 222 73.7% 166 142.7% 146 127.4% 159 57.5% 3,243 70.1%	Operation (in Missouri) Current Ratio Prior Year Current Ratio 137 34.8% 61.7% 160 220.6% 204.5% 54 65.4% 100.5% 164 176.1% 142.4% 168 24.7% 22.6% 196 218.3% 432.3% 180 68.0% 41.0% 165 68.9% 62.5% 158 134.8% 133.1% 79 111.0% 89.1% 222 34.9% 55.6% 222 47.7% 73.3% 45 124.6% 122.9% 175 113.7% 116.0% 204 -144.4% 151.8% 222 96.5% 79.9% 222 73.7% 28.2% 166 142.7% 154.5% 146 127.4% 115.5% 159 57.5% 36.6% 3,243 70.1% 67.8%	Operation (in Missouri) Current Ratio Prior Year Current Ratio Days Cash on Hand 137 34.8% 61.7% 7.6 160 220.6% 204.5% 54.4 54 65.4% 100.5% 7.1 164 176.1% 142.4% 68.5 168 24.7% 22.6% 73.3 196 218.3% 432.3% 305.6 180 68.0% 41.0% 40.3 165 68.9% 62.5% 37.6 158 134.8% 133.1% 164.9 79 111.0% 89.1% 119.2 222 34.9% 55.6% 6.2 222 47.7% 73.3% 30.0 45 124.6% 122.9% 31.8 175 113.7% 116.0% 12.6 204 -144.4% 151.8% -5.951.1 222 96.5% 79.9% 53.8 222 73.7% 28.2% 30.8 1

A

В

C

E

D

Efficiency Indicators

Efficiency is the ability of an organization to act or produce effectively with a minimum of waste, expense or unnecessary effort. Efficiency indicators show the effectiveness of premium collection, claim payment processes and the organization's ability to generate equity on the balance sheet or surplus on the income statement.

- **A. Net Income** (**Loss**) Total Revenue (before premiums ceded for reinsurance) less Total Expenses adjusted for Federal income taxes and extraordinary items.
 - a. Total Revenue is expressed before reinsurance premiums ceded for purposes of comparability with 2008.
 - b. Extraordinary It ems Nonrecurring gains or losses that are unrelated to or only incidentally related to the ordinary activities of the entity.
- B. % Change in Net Income (Loss) (2008 2009) -

(current year's Net Income (Loss) – previous year's Net Income (Loss))

| previous year's Net Income (Loss)|

- **C. Administration Expenses** Includes, but is not li mited to rent, s alaries, co mmissions, l egal fees, cer tifications, traveling, marketing, postage, office supplies, occupancy, equipment, insurance, and taxes.
- D. % Change in Administration Expenses (2008-2009) -

(<u>current year's Administration Expenses – previous year's Administration Expenses</u>)
previous year's Administration Expenses

- E. Total Liabilities, Capital and Surplus Includes Total Liabilities plus Total Capital & Surplus.
- F. % Change in Total Liabilities, Capital and Surplus (2008-2009) -

(current year's Total Liabilities, Capital & Surplus – previous year's Total Liabilities, Capital & Surplus)
previous year's Total Liabilities, Capital & Surplus

- **G.** Days in Receivables Total Premiums Receivable / Total Premium Related Revenue per day*. Indicates the number of days of premium revenue that a health plan has due from its members. This ratio tracks how quickly premiums are collected.
- **H. Days in Unpaid Claims** Claims Payable / Total Medical & Hospital Expenses per day*. The amount of time (in days) it would take a company to pay off outstanding dollar amounts, measured in reference to the average dollar amount per day t he company has paid out historically over the last year. A value that appears exceptionally high indicates outstanding costs in excess of average historic costs. It does not indicate outstanding costs of any particular age. This item is in no way intended, and should not be interpreted as, a means to monitor compliance with Missouri law requiring payment of each claim within a specified time frame.

^{*}Revenues or Expenses per day - Revenue or expenses divided by the number of days in operation during 2009, i.e. 365 days.

Nationwide Operations ⁴

Efficiency Indicators

Efficiency indicators	A	В	C	D	E	\mathbf{F}	G	н
Health Maintenance Organization	Net Income (Loss)	% Change in Net Income (Loss) (2008-2009) ³	Administration Expenses	% Change in Administration Expenses (2008-2009) ³	Total Liabilities, Capital and Surplus	% Change in Total Liabilities, Capital and Surplus (2008-2009) ³	Days in Receivables	Days in Unpaid Claims
Aetna Health, Inc.	\$160,707,488	12779.7%	\$410,342,659	6981.2%	\$901,507,816	5096.1%	11.1	35.5
Alliance For Community Health, LLC dba Molina Healthcare of Missouri	\$10,523,430	-10.3%	\$17,649,454	-0.8%	\$51,279,405	-8.7%	30.1	36.5
Blue-Advantage Plus of Kansas City, Inc. dba Blue-Advantage Plus	\$822,820	-71.1%	\$9,075,388	-5.8%	\$24,195,738	-2.7%	28.1	33.8
Children's Mercy's Family Health Partners, Inc.	\$23,893,430	-52.5%	\$18,692,094	19.6%	\$114,019,734	4.2%	23.4	47.3
CIGNA Healthcare of Ohio, Inc. dba CIGNA Healthcare of Kansas/Missouri	\$230,345	-48.8%	\$979,979	-3.1%	\$7,023,094	0.5%	3.8	42.0
CIGNA Healthcare of St. Louis, Inc.	\$91,881	-68.0%	\$306,894	13.7%	\$2,084,073	-53.9%	1.1	26.8
Community Health Plan	(\$370,775)	80.0%	\$2,038,286	-33.4%	\$7,624,979	-5.0%	0.6	46.4
Coventry Health Care of Kansas, Inc.	\$17,327,771	-11.2%	\$22,874,366	-14.6%	\$102,024,727	3.8%	9.1	34.8
Cox Health Systems HMO, Inc.	\$1,857,324	96.6%	\$1,583,688	-21.2%	\$23,264,946	10.9%	0.6	89.4
Essence Healthcare, Inc.	\$1,133,735	-86.5%	\$37,180,828	54.9%	\$105,046,923	17.0%	4.6	97.6
Good Health HMO, Inc. dba Blue-Care, Inc.	\$15,556,502	86.4%	\$36,062,071	5.8%	\$113,767,081	12.4%	6.2	28.6
Group Health Plan, Inc.	\$23,925,764	-45.9%	\$15,856,826	-26.3%	\$208,840,806	-1.3%	1.8	42.4
Harmony Health Plan of Illinois, Inc. dba Harmony Health Plan of Missouri	\$2,270,707	101.4%	\$51,560,866	-1.2%	\$116,102,468	10.2%	72.1	80.2
Healthcare USA of Missouri, LLC	\$10,172,157	-57.4%	\$57,876,002	81.6%	\$126,486,248	-1.6%	30.5	40.2
HealthLink HMO, Inc. dba HealthLink HMO ⁶	\$11,451,080	-4.4%	(\$16,998,629)	-2.1%	\$23,620,992	-11.5%	0.0	0.0
HMO Missouri, Inc. dba Anthem Blue Cross & Blue Shield	\$20,029,609	28.4%	\$22,593,237	0.4%	\$135,236,131	2.5%	20.7	34.4
Humana Health Plan, Inc.	(\$8,901,986)	36.8%	\$219,225,645	-0.1%	\$405,427,583	5.9%	6.2	35.0
Mercy Health Plans of Missouri, Inc.	\$8,887,321	24.1%	\$16,958,259	-10.1%	\$63,897,647	7.6%	12.2	20.5
Missouri Care, Inc. ²¹	(\$4,149,984)	-5096.0%	\$8,368,680	78.5%	\$26,965,931	-2.1%	38.7	44.8
UnitedHealthcare of the Midwest, Inc.	\$36,961,308	4.0%	\$61,351,253	-2.8%	\$163,180,602	-8.1%	8.0	42.2
All HMOs ²³	\$332,419,927	46.5%	\$993,577,846	78.0%	\$2,721,596,924	7.6%	14.2	39.9
HMOs with MO% of Business > 60% (14 HMOs) ^{18, 23}	\$136,892,172	-19.0%	\$269,902,237	14.3%	\$1,075,491,502	0.6%	14.8	42.5

Performance Indicators

Performance is the ability of an organization to assume responsibilities and meet obligations through operations. Performance indicators note the experience of an HMO in attaining commonly accepted standards of operation in regards to finances, enrollment and utilization. The most often cited indicator of an HMO's performance is the percentage of total premiums and related revenues that cover total medical and hospital expenses. This percentage is called the medical loss ratio (MLR). As presented below, the plan-wide MLR is defined as total medical and hospital expenses divided by total earned premium-related revenues (including Medicare and Medicaid revenue) plus fee-for-service (FFS) revenue. Therefore, the plan-wide MLR includes an HMO's experience in all states in which the HMO was active during 2009.

A. 2009 Missouri Medical Loss Ratio (MoLR) -

Amount Incurred for Provision of Missouri Health Care Services Total Missouri Premiums Earned*

*Data on premiums ceded for reinsurance is not available at the state level, for all companies. Where available, it is included.

B. 2009 Plan Wide Medical Loss Ratio (MLR) -

<u>Total Medical & Hospital Expenses + Increase in Reserves for Accident & Health Contracts</u> Total Revenues*

*net of premiums ceded for reinsurance

NOTE: Companies with 100% of their business in Missouri will show a difference between the Missouri Loss Ratio and the Plan Wide MLR. Plan Wide MLR is a standard ratio established by the NAIC for comparing companies operating anywhere in the United States and Territories. Several revenue and expense related items used to calculate the Plan Wide MLR are not reported at a state level, and are absent from the Missouri MLR. Therefore, companies that do business nowhere outside Missouri will have one loss ratio when evaluated at the state level and another when evaluated using the NAIC standard ratio. However, since experience in one state can vary widely from national experience, presenting a state MLR is an important indicator.

- **C. Total Plan Wide Member Months** A member month is equivalent to one member from whom the HMO has recognized prepaid premium revenue for one month.
- D. Premium Related + FFS Revenues PMPM -

Net Premium Income* + Total FFS & Risk Revenue
Plan Wide Cumulative Member Months

*net of reinsurance premiums ceded

E. Medical & Hospital Expense PMPM -

Total Medical & Hospital Expenses
Plan wide Cumulative Member Months

NOTE: N either the Missouri MLR nor the Plan Wide MLR as presented in this publication are suitable for evaluating compliance with the Federal Accountable Care Act of 2010 (ACA). The ACA calls for health plans to achieve certain minimum medical loss ratios, or pay refunds to plan members. As of the date of this publication, the formulas to be used to determine compliance with the ACA have not yet been determined. However, ACA requires inclusion of certain types of non-standard expenses that are not included in either ratio presented in this publication.

Nationwide Operations ⁴

Performance Indicators

	A	В	C	D	E
Health Maintenance Organization	2009 Missouri Medical Loss Ratio	2009 Plan Wide Medical Loss Ratio	Total Plan Wide Member Months	Premium Related + FFS Revenues PMPM	Medical & Hospital Expense PMPM
Aetna Health, Inc.	92.8%	83.8%	11,210,869	\$352.97	\$295.98
Alliance For Community Health, LLC dba Molina Healthcare of Missouri	81.7%	81.8%	927,363	\$248.01	\$202.93
Blue-Advantage Plus of Kansas City, Inc. dba Blue-Advantage Plus	80.5%	85.8%	351,784	\$246.61	\$199.29
Children's Mercy's Family Health Partners, Inc.	82.4%	86.0%	1,989,583	\$201.82	\$173.49
CIGNA Healthcare of Ohio, Inc. dba CIGNA Healthcare of Kansas/Missouri	83.0%	84.1%	18,011	\$330.55	\$279.34
CIGNA Healthcare of St. Louis, Inc.	76.5%	78.0%	6,229	\$316.78	\$246.79
Community Health Plan	97.1%	91.8%	69,074	\$366.74	\$356.31
Coventry Health Care of Kansas, Inc.	81.2%	79.5%	758,210	\$363.11	\$288.73
Cox Health Systems HMO, Inc.	80.7%	79.9%	51,100	\$305.47	\$251.62
Essence Healthcare, Inc.	68.4%	86.2%	345,671	\$918.61	\$792.17
Good Health HMO, Inc. dba Blue-Care, Inc.	86.7%	85.4%	1,196,621	\$361.71	\$309.69
Group Health Plan, Inc.	85.7%	86.4%	800,709	\$605.20	\$523.11
Harmony Health Plan of Illinois, Inc. dba Harmony Health Plan of Missouri	74.4%	85.6%	2,118,166	\$182.52	\$156.32
Healthcare USA of Missouri, LLC	84.3%	86.1%	2,237,161	\$249.15	\$214.50
HealthLink HMO, Inc. dba HealthLink HMO ^{6, 26}	42.6%	61.7%	261	\$287.62	\$237.13
HMO Missouri, Inc. dba Anthem Blue Cross & Blue Shield	82.1%	82.1%	1,079,653	\$298.05	\$250.69
Humana Health Plan, Inc.	82.7%	90.1%	4,688,908	\$376.90	\$340.32
Mercy Health Plans of Missouri, Inc.	87.0%	86.0%	557,752	\$527.40	\$457.96
Missouri Care, Inc.	85.9%	86.0%	507,325	\$244.18	\$209.97
UnitedHealthcare of the Midwest, Inc.	78.3%	83.8%	715,249	\$733.18	\$616.31
All HMOs ²³	82.5%	85.4%	29,629,699	\$344.59	\$294.57
HMOs with MO% of Business > 60% (14 HMOs) ^{18, 23}	82.6%	85.0%	8,845,952	\$386.20	\$329.41

5 Year Financial History

Many items in the financial statements are more meaningful to analyze as trends over time than as points in time. Data represent plan-wide activity and are not specific to the state of Missouri. Please note that some historical information has been up dated because of revisions received after publication of last year's report.

Net Income (Loss) – (Income Statement item) – Income adjusted for federal and foreign income taxes paid.

Total Assets – (Balance Sheet item) – Permitted assets determined in accordance with statutory requirements.

Total Liabilities – (Balance Sheet item) – All obligations, determined in accordance with state statutes, for which an HMO is financially responsible.

Total Liabilities, Capital and Surplus – (Balance Sheet item) – Includes common capital stock, preferred capital stock, gross paid in and contributed surplus, surplus notes, unassigned funds less treasury stock at cost.

Net Premium Income – (Income Statement item) – Total commercial premiums and Medicare and Medicaid revenues recorded by nationwide business operations on a prepaid basis for the provision of contracted health services, net of premiums ceded for reinsurance. Premium revenues do not include fee-for-service revenues.

Total Revenue – (Income Statement item) – Premium and other revenue streams.

Medical & Hospital Expenses – (Income Statement item) – Expenses net of reinsurance, co-payment, coordination of benefits and subrogation.

Administration Expenses – Includes, but is not limited to rent, s alaries, commissions, legal fees, c ertifications, tr aveling, marketing, postage, office supplies, occupancy, equipment, insurance, and taxes.

Current Ratio – (Liquidity Indicator) – Reflects the plan's ability to meet short-term obligations with short-term assets.

Medical Loss Ratio – (Performance Indicator) – Indicates the portion of all revenues that are required to cover core operations, e.g. payments for medical services.

Administrative Expenses to Total Revenue – (Efficiency Indicator) – Indicates the portion of all revenues that are required to support core operations.

Estimated Liability for Unpaid Claims – At the beginning of each year, an HMO will have claims that were incurred in prior years, but which still have not been paid. The HMO attempts to estimate the amount of such claims, and incorporates this estimate into reserves set aside to pay claims.

Total Claims Incurred for Prior Years – The amount the HMO paid this year for claims leftover from previous years.

Analysis of Liability Reserves =

<u>Estimated Liability for Unpaid Claims – Total Claims Incurred for Prior Years</u> Total Claims Incurred for Prior Years

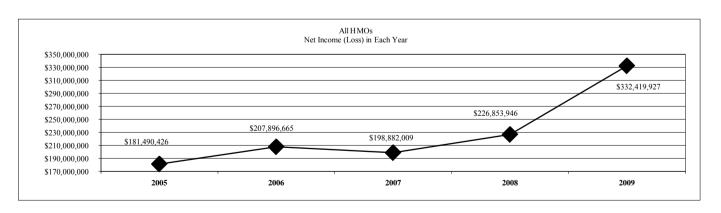
Ideally, the amount stated for "Estimated Liability for Unpaid Claims" should be within 5% to 10% of the amount stated for "Total Claims Incurred for Prior Years". A negative number indicates that "Total Claims Incurred for Prior Years" exceeded the amount set aside to pay such claims, as stated in "Estimated Liability for Unpaid Claims".

If "Total Claims Incurred for Prior Years" is significantly greater than "Estimated Liability for Unpaid Claims" for several years in a row, the HMO may have a problem accurately accounting for its outstanding liabilities and may be over-stating its capital and surplus.

If "Total Claims Incurred for Prior Years" is significantly less than "Estimated Liability for Unpaid Claims" for several years in a row, the HMO may not be using cash as efficiently as possible. In states that regulate the amount an HMO may charge in premiums, the HMO may be ineligible for premium increases. Medical providers negotiating payment rates may have grounds to negotiate for higher payments.

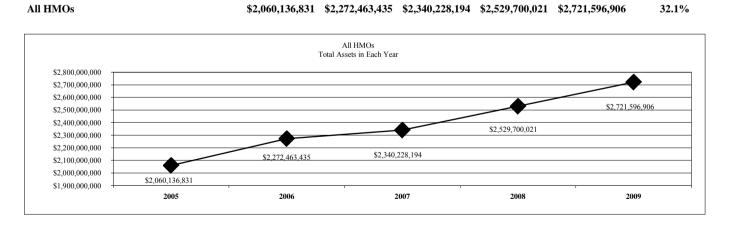
Plan Wide Net Income (Loss)⁷

Health Maintenance Organization	2005	2006	2007	2008	2009	% Change (2005 - 2009) ^{20, 23}
Aetna Health, Inc.	(\$940,860)	(\$774,727)	\$1,678,728	(\$1,267,444)	\$160,707,488	17180.9%
Alliance For Community Health, LLC dba Molina Healthcare of Missouri	\$460,995	\$9,400,623	\$8,853,081	\$11,733,806	\$10,523,430	2182.8%
Blue-Advantage Plus of Kansas City, Inc. dba Blue-Advantage Plus	(\$1,193,023)	(\$3,131,147)	(\$4,650,289)	\$2,842,822	\$822,820	126.3%
Children's Mercy's Family Health Partners, Inc.	\$3,698,481	\$1,135,977	\$27,037,682	\$50,264,079	\$23,893,430	546.0%
CIGNA Healthcare of Ohio, Inc. dba CIGNA Healthcare of Kansas/Missouri	\$2,018,949	\$86,242	\$656,199	\$450,217	\$230,345	-88.6%
CIGNA Healthcare of St. Louis, Inc.	\$1,535,999	\$993,042	\$421,071	\$286,955	\$91,881	-94.0%
Community Health Plan	\$196,000	(\$2,745,576)	(\$748,144)	(\$1,855,297)	(\$370,775)	-289.2%
Coventry Health Care of Kansas, Inc.	\$48,361,977	\$43,079,757	\$36,193,764	\$19,515,099	\$17,327,771	-64.2%
Cox Health Systems HMO, Inc.	(\$1,993,089)	(\$2,453,632)	(\$558,802)	\$944,566	\$1,857,324	193.2%
Essence Healthcare, Inc.	(\$1,281,287)	\$824,493	\$2,982,092	\$8,394,030	\$1,133,735	188.5%
Good Health HMO, Inc. dba Blue-Care, Inc.	\$986,446	\$341,211	\$6,470,570	\$8,347,464	\$15,556,502	1477.0%
Group Health Plan, Inc.	\$43,315,953	\$38,497,372	\$55,597,955	\$44,258,040	\$23,925,764	-44.8%
Harmony Health Plan of Illinois, Inc. dba Harmony Health Plan of Missouri ²⁰	N/A	\$8,824,190	(\$588,033)	\$1,127,428	\$2,270,707	486.2%
Healthcare USA of Missouri, LLC	\$18,638,645	\$12,328,754	\$15,498,423	\$23,854,278	\$10,172,157	-45.4%
HealthLink HMO, Inc. dba HealthLink HMO ⁶	(\$7,211)	(\$1,519)	\$4,488	\$11,981,844	\$11,451,080	158900.2%
HMO Missouri, Inc. dba Anthem Blue Cross & Blue Shield	\$18,009,319	\$18,887,849	\$15,951,400	\$15,593,859	\$20,029,609	11.2%
Humana Health Plan, Inc.	(\$6,824,661)	\$62,356,698	(\$16,118,227)	(\$14,076,328)	(\$8,901,986)	-30.4%
Mercy Health Plans of Missouri, Inc.	\$22,048,057	\$563,710	\$2,118,406	\$7,162,131	\$8,887,321	-59.7%
Missouri Care, Inc. ²¹	\$2,280,608	(\$2,318,172)	\$1,281,556	(\$79,869)	(\$4,149,984)	-282.0%
UnitedHealthcare of the Midwest, Inc.	\$32,550,335	\$31,134,447	\$51,018,727	\$35,528,470	\$36,961,308	13.6%
Withdrawn HMOs	(\$371,207)	(\$9,132,927)	(\$4,218,638)	\$1,847,796	\$0	100.0%
All HMOs ²³	\$181,490,426	\$207,896,665	\$198,882,009	\$226,853,946	\$332,419,927	83.2%



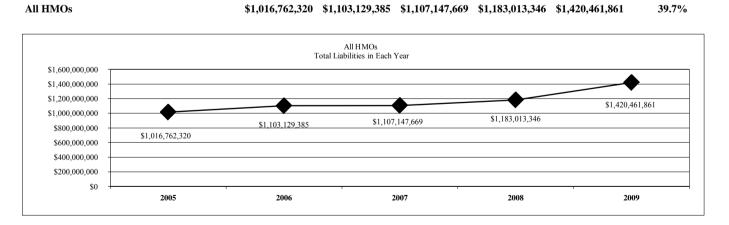
Plan Wide Total Assets⁷

Health Maintenance Organization	2005	2006	2007	2008	2009	% Change (2005 - 2009) ^{20, 23}
Aetna Health, Inc.	\$20,901,276	\$20,549,637	\$21,225,611	\$17,349,539	\$901,507,816	4213.2%
Alliance For Community Health, LLC dba Molina Healthcare of Missouri	\$20,168,206	\$41,600,353	\$38,411,549	\$56,183,944	\$51,279,406	154.3%
Blue-Advantage Plus of Kansas City, Inc. dba Blue-Advantage Plus	\$20,994,776	\$23,313,483	\$22,796,241	\$24,877,363	\$24,195,738	3.8%
Children's Mercy's Family Health Partners, Inc.	\$20,900,307	\$18,107,885	\$91,014,317	\$109,416,305	\$114,019,736	445.5%
CIGNA Healthcare of Ohio, Inc. dba CIGNA Healthcare of Kansas/Missouri	\$14,629,916	\$8,543,561	\$6,597,838	\$6,987,762	\$7,023,094	-52.0%
CIGNA Healthcare of St. Louis, Inc.	\$7,048,224	\$5,078,348	\$5,422,575	\$4,522,842	\$2,084,073	-70.4%
Community Health Plan	\$14,882,579	\$9,594,643	\$8,280,391	\$8,026,231	\$7,624,979	-48.8%
Coventry Health Care of Kansas, Inc.	\$153,954,819	\$160,200,413	\$121,694,238	\$98,318,731	\$102,024,727	-33.7%
Cox Health Systems HMO, Inc.	\$13,213,971	\$14,955,870	\$19,147,948	\$20,970,137	\$23,264,946	76.1%
Essence Healthcare, Inc.	\$4,557,849	\$10,611,767	\$40,849,613	\$89,811,367	\$105,046,923	2204.7%
Good Health HMO, Inc. dba Blue-Care, Inc.	\$64,183,041	\$74,251,170	\$88,599,870	\$101,245,818	\$113,767,061	77.3%
Group Health Plan, Inc.	\$160,591,141	\$173,209,657	\$181,179,218	\$211,578,996	\$208,840,806	30.0%
Harmony Health Plan of Illinois, Inc. dba Harmony Health Plan of $Missouri^{20}$	N/A	\$77,516,944	\$90,456,120	\$105,314,216	\$116,102,468	28.4%
Healthcare USA of Missouri, LLC	\$89,628,069	\$91,652,582	\$111,612,415	\$128,526,245	\$126,486,247	41.1%
HealthLink HMO, Inc. dba HealthLink HMO ⁶	\$15,395,259	\$27,963,991	\$25,662,691	\$26,700,642	\$23,620,992	53.4%
HMO Missouri, Inc. dba Anthem Blue Cross & Blue Shield	\$94,844,750	\$123,396,772	\$115,552,809	\$131,929,709	\$135,236,131	42.6%
Humana Health Plan, Inc.	\$393,710,930	\$410,078,474	\$336,191,588	\$382,870,007	\$405,427,583	3.0%
Mercy Health Plans of Missouri, Inc.	\$101,825,170	\$84,540,054	\$68,065,866	\$59,400,715	\$63,897,647	-37.2%
Missouri Care, Inc. ²¹	\$15,553,445	\$13,307,610	\$16,052,586	\$27,538,307	\$26,965,931	73.4%
UnitedHealthcare of the Midwest, Inc.	\$203,929,705	\$217,510,164	\$224,171,120	\$177,508,982	\$163,180,602	-20.0%
Withdrawn HMOs	\$629,223,398	\$666,480,057	\$707,243,590	\$740,622,163	\$0	-100.0%
	Φ2.0.C0.12.C.021				φ 2 = 21 = 20 < 00 <	



Plan Wide Total Liabilities⁷

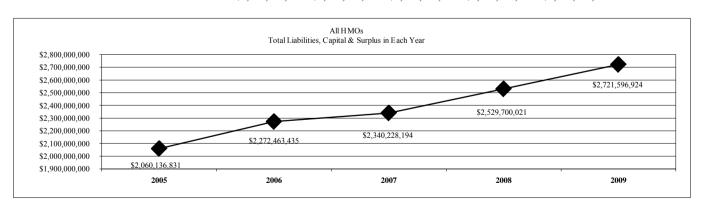
Health Maintenance Organization	2005	2006	2007	2008	2009	% Change (2005 - 2009) ^{20, 23}
Aetna Health, Inc.	\$9,594,459	\$8,476,503	\$7,521,781	\$7,945,298	\$475,590,142	4856.9%
Alliance For Community Health, LLC dba Molina Healthcare of Missouri	\$9,168,199	\$15,986,737	\$15,784,981	\$26,112,388	\$21,319,181	132.5%
Blue-Advantage Plus of Kansas City, Inc. dba Blue-Advantage Plus	\$14,247,886	\$15,206,015	\$14,633,641	\$13,838,799	\$12,397,206	-18.5%
Children's Mercy's Family Health Partners, Inc.	\$12,798,216	\$9,643,637	\$55,700,399	\$48,465,192	\$51,452,233	302.0%
CIGNA Healthcare of Ohio, Inc. dba CIGNA Healthcare of Kansas/Missouri	\$6,988,988	\$4,857,239	\$3,557,920	\$3,560,363	\$3,388,612	-51.5%
CIGNA Healthcare of St. Louis, Inc.	\$2,065,881	\$2,026,659	\$1,781,533	\$639,856	\$582,030	-71.8%
Community Health Plan	\$8,827,197	\$6,719,549	\$4,687,233	\$4,727,566	\$4,360,887	-50.6%
Coventry Health Care of Kansas, Inc.	\$68,342,089	\$80,424,731	\$52,057,971	\$42,570,569	\$39,553,784	-42.1%
Cox Health Systems HMO, Inc.	\$2,498,548	\$3,523,252	\$4,684,320	\$4,754,895	\$4,328,812	73.3%
Essence Healthcare, Inc.	\$1,426,004	\$6,319,292	\$29,392,052	\$70,055,610	\$80,509,272	5545.8%
Good Health HMO, Inc. dba Blue-Care, Inc.	\$26,802,029	\$33,415,820	\$41,323,014	\$45,300,158	\$42,766,892	59.6%
Group Health Plan, Inc.	\$68,860,435	\$85,184,299	\$72,873,369	\$99,309,388	\$107,040,400	55.4%
Harmony Health Plan of Illinois, Inc. dba Harmony Health Plan of Missouri $^{\!$	N/A	\$49,433,201	\$60,440,729	\$78,689,993	\$86,541,488	43.2%
Healthcare USA of Missouri, LLC	\$48,644,966	\$39,390,429	\$56,762,050	\$59,955,252	\$56,314,923	15.8%
HealthLink HMO, Inc. dba HealthLink HMO $^{\rm 6}$	\$644,122	\$3,377,434	\$699,107	\$2,340,837	\$653,462	1.5%
HMO Missouri, Inc. dba Anthem Blue Cross & Blue Shield	\$60,696,186	\$70,331,353	\$83,267,464	\$72,218,481	\$59,491,088	-2.0%
Humana Health Plan, Inc.	\$218,828,383	\$202,409,785	\$189,906,025	\$205,601,476	\$229,812,569	5.0%
Mercy Health Plans of Missouri, Inc.	\$54,973,027	\$38,416,619	\$37,768,396	\$29,274,830	\$34,096,461	-38.0%
Missouri Care, Inc. 21	\$7,679,252	\$7,635,639	\$7,247,767	\$17,457,347	\$15,878,099	106.8%
UnitedHealthcare of the Midwest, Inc.	\$107,844,268	\$146,187,571	\$127,590,616	\$92,726,752	\$94,384,320	-12.5%
Withdrawn HMOs	\$285,832,185	\$274,163,621	\$239,467,301	\$257,468,296	\$0	-100.0%



Plan Wide Total Liabilities, Capital and Surplus⁷

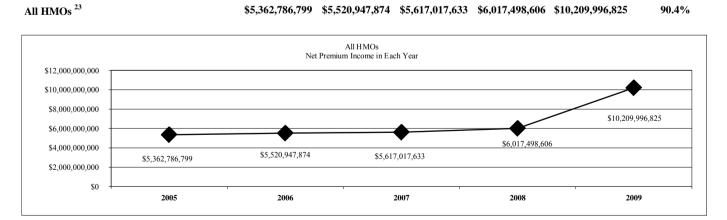
Health Maintenance Organization	2005	2006	2007	2008	2009	% Change (2005 - 2009) ^{20, 23}
Aetna Health, Inc.	\$20,901,276	\$20,549,637	\$21,225,611	\$17,349,539	\$901,507,816	4213.2%
Alliance For Community Health, LLC dba Molina Healthcare of Missouri	\$20,168,206	\$41,600,353	\$38,411,549	\$56,183,944	\$51,279,405	154.3%
Blue-Advantage Plus of Kansas City, Inc. dba Blue-Advantage Plus	\$20,994,776	\$23,313,483	\$22,796,241	\$24,877,363	\$24,195,738	3.8%
Children's Mercy's Family Health Partners, Inc.	\$20,900,307	\$18,107,885	\$91,014,317	\$109,416,305	\$114,019,734	445.5%
CIGNA Healthcare of Ohio, Inc. dba CIGNA Healthcare of Kansas/Missouri	\$14,629,916	\$8,543,561	\$6,597,838	\$6,987,762	\$7,023,094	-52.0%
CIGNA Healthcare of St. Louis, Inc.	\$7,048,224	\$5,078,348	\$5,422,575	\$4,522,842	\$2,084,073	-70.4%
Community Health Plan	\$14,882,579	\$9,594,643	\$8,280,391	\$8,026,231	\$7,624,979	-48.8%
Coventry Health Care of Kansas, Inc.	\$153,954,819	\$160,200,414	\$121,694,238	\$98,318,731	\$102,024,727	-33.7%
Cox Health Systems HMO, Inc.	\$13,213,971	\$14,955,869	\$19,147,948	\$20,970,137	\$23,264,946	76.1%
Essence Healthcare, Inc.	\$4,557,849	\$10,611,767	\$40,849,613	\$89,811,367	\$105,046,923	2204.7%
Good Health HMO, Inc. dba Blue-Care, Inc.	\$64,183,041	\$74,251,170	\$88,599,870	\$101,245,818	\$113,767,081	77.3%
Group Health Plan, Inc.	\$160,591,141	\$173,209,657	\$181,179,218	\$211,578,996	\$208,840,806	30.0%
Harmony Health Plan of Illinois, Inc. dba Harmony Health Plan of Missouri ²⁰	N/A	\$77,516,944	\$90,456,120	\$105,314,216	\$116,102,468	28.4%
Healthcare USA of Missouri, LLC	\$89,628,069	\$91,652,581	\$111,612,415	\$128,526,245	\$126,486,248	41.1%
HealthLink HMO, Inc. dba HealthLink HMO ⁶	\$15,395,259	\$27,963,991	\$25,662,691	\$26,700,642	\$23,620,992	53.4%
HMO Missouri, Inc. dba Anthem Blue Cross & Blue Shield	\$94,844,750	\$123,396,772	\$115,552,809	\$131,929,709	\$135,236,131	42.6%
Humana Health Plan, Inc.	\$393,710,930	\$410,078,474	\$336,191,588	\$382,870,007	\$405,427,583	3.0%
Mercy Health Plans of Missouri, Inc.	\$101,825,170	\$84,540,053	\$68,065,866	\$59,400,715	\$63,897,647	-37.2%
Missouri Care, Inc. ²¹	\$15,553,445	\$13,307,613	\$16,052,586	\$27,538,307	\$26,965,931	73.4%
UnitedHealthcare of the Midwest, Inc.	\$203,929,705	\$217,510,164	\$224,171,120	\$177,508,982	\$163,180,602	-20.0%
Withdrawn HMOs	\$629,223,398	\$666,480,056	\$707,243,590	\$740,622,163	\$0	-100.0%

All HMOs \$2,060,136,831 \$2,272,463,435 \$2,340,228,194 \$2,529,700,021 \$2,721,596,924 32.1%



Plan Wide Net Premium Income⁷

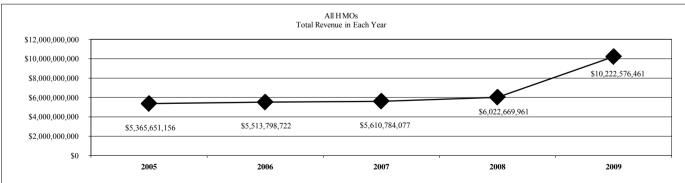
Health Maintenance Organization	2005	2006	2007	2008	2009	% Change (2005 - 2009) ^{20, 23}
Aetna Health, Inc. ⁸	\$86,216,908	\$69,735,528	\$65,903,902	\$54,164,033	\$3,957,047,196	4489.6%
Alliance For Community Health, LLC dba Molina Healthcare of Missouri	\$85,487,331	\$124,237,316	\$173,084,644	\$225,091,120	\$229,990,767	169.0%
Blue-Advantage Plus of Kansas City, Inc. dba Blue-Advantage Plus	\$36,789,851	\$72,813,319	\$76,781,280	\$84,659,063	\$86,754,126	19.1%
Children's Mercy's Family Health Partners, Inc.	\$109,420,014	\$96,763,149	\$348,558,733	\$389,179,736	\$401,540,950	267.0%
CIGNA Healthcare of Ohio, Inc. dba CIGNA Healthcare of Kansas/Missouri	\$12,667,537	\$16,071,036	\$11,408,591	\$7,575,178	\$5,953,500	-53.0%
CIGNA Healthcare of St. Louis, Inc.	\$16,129,326	\$16,077,079	\$14,638,618	\$1,783,034	\$1,973,224	-87.8%
Community Health Plan	\$62,020,962	\$45,514,511	\$32,002,119	\$28,674,312	\$25,332,537	-59.2%
Coventry Health Care of Kansas, Inc.	\$458,024,647	\$480,019,717	\$392,797,394	\$315,571,000	\$275,311,243	-39.9%
Cox Health Systems HMO, Inc.	\$11,573,337	\$20,108,737	\$19,949,258	\$18,057,387	\$15,609,389	34.9%
Essence Healthcare, Inc.	\$12,981,628	\$31,997,110	\$125,781,575	\$196,245,935	\$317,538,079	2346.1%
Good Health HMO, Inc. dba Blue-Care, Inc. 8	\$224,569,406	\$269,995,833	\$369,503,109	\$396,908,036	\$432,825,749	92.7%
Group Health Plan, Inc.	\$524,739,385	\$517,275,130	\$526,070,013	\$516,442,805	\$484,589,294	-7.7%
Harmony Health Plan of Illinois, Inc. dba Harmony Health Plan of $$ Missouri 20	N/A	\$263,999,393	\$223,393,657	\$327,922,717	\$386,613,602	73.1%
Healthcare USA of Missouri, LLC	\$344,284,994	\$324,586,616	\$437,691,676	\$504,201,761	\$557,385,630	61.9%
HealthLink HMO, Inc. dba HealthLink HMO ⁶	\$63,860	\$49,120	\$38,206	\$106,017	\$75,070	17.6%
HMO Missouri, Inc. dba Anthem Blue Cross & Blue Shield ⁸	\$332,923,034	\$387,951,380	\$365,089,306	\$334,885,035	\$321,792,576	-3.3%
Humana Health Plan, Inc. ⁸	\$1,656,186,226	\$1,490,673,591	\$1,413,167,003	\$1,663,593,693	\$1,767,233,548	6.7%
Mercy Health Plans of Missouri, Inc.	\$476,310,476	\$417,117,847	\$340,210,026	\$322,294,379	\$294,149,759	-38.2%
Missouri Care, Inc. ²¹	\$79,616,609	\$76,089,021	\$68,236,830	\$112,165,482	\$123,876,752	55.6%
UnitedHealthcare of the Midwest, Inc.	\$521,081,292	\$554,516,377	\$564,110,219	\$500,291,529	\$524,403,834	0.6%
Withdrawn HMOs	\$311,699,976	\$245,356,064	\$48,601,474	\$17,686,354	\$0	-100.0%



Plan Wide Total Revenues⁷

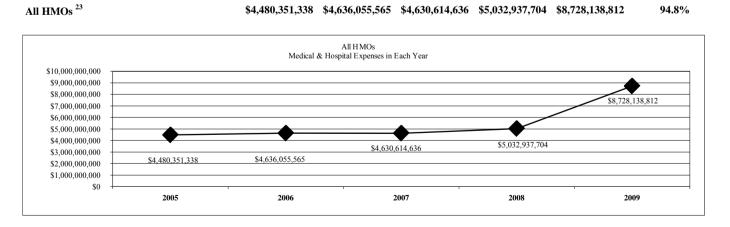
Health Maintenance Organization	2005	2006	2007	2008	2009	% Change (2005 - 2009) ^{20, 23}
Aetna Health, Inc. ⁸	\$86,220,764	\$69,736,263	\$65,903,845	\$54,164,171	\$3,956,932,717	4489.3%
Alliance For Community Health, LLC dba Molina Healthcare of Missouri	\$85,487,331	\$124,237,316	\$173,084,644	\$225,091,120	\$229,990,767	169.0%
Blue-Advantage Plus of Kansas City, Inc. dba Blue-Advantage Plus	\$36,789,851	\$72,813,319	\$76,781,280	\$84,659,063	\$86,754,126	19.1%
Children's Mercy's Family Health Partners, Inc.	\$109,420,014	\$96,763,173	\$348,558,872	\$389,180,304	\$401,516,254	266.9%
CIGNA Healthcare of Ohio, Inc. dba CIGNA Healthcare of Kansas/Missouri	\$12,667,537	\$16,071,036	\$11,408,591	\$7,575,178	\$5,953,500	-53.0%
CIGNA Healthcare of St. Louis, Inc.	\$16,129,326	\$16,077,079	\$14,638,618	\$1,783,034	\$1,973,224	-87.8%
Community Health Plan	\$62,076,378	\$45,527,917	\$32,019,772	\$29,115,438	\$26,809,466	-56.8%
Coventry Health Care of Kansas, Inc.	\$459,270,660	\$480,019,717	\$392,797,394	\$315,571,000	\$275,311,493	-40.1%
Cox Health Systems HMO, Inc.	\$12,268,587	\$21,003,766	\$20,516,315	\$18,571,549	\$16,097,845	31.2%
Essence Healthcare, Inc.	\$12,981,628	\$31,997,110	\$125,781,575	\$196,245,935	\$317,538,079	2346%
Good Health HMO, Inc. dba Blue-Care, Inc. 8	\$224,569,406	\$269,995,833	\$369,503,109	\$394,058,925	\$434,106,799	93.3%
Group Health Plan, Inc.	\$524,739,385	\$517,275,130	\$526,070,013	\$516,442,805	\$484,589,294	-7.7%
Harmony Health Plan of Illinois, Inc. dba Harmony Health Plan of Missouri ²⁰	N/A	\$263,999,393	\$223,393,657	\$327,922,717	\$386,613,602	73.1%
Healthcare USA of Missouri, LLC	\$344,285,244	\$324,586,616	\$437,691,676	\$504,201,761	\$557,385,630	61.9%
HealthLink HMO, Inc. dba HealthLink HMO ⁶	\$66,074	\$52,201	\$39,881	\$143,914	\$100,341	51.9%
HMO Missouri, Inc. dba Anthem Blue Cross & Blue Shield ⁸	\$332,873,176	\$388,008,409	\$365,082,873	\$344,322,860	\$329,534,050	-1.0%
Humana Health Plan, Inc. ⁸	\$1,656,164,326	\$1,490,668,998	\$1,413,109,913	\$1,663,551,578	\$1,767,214,479	6.7%
Mercy Health Plans of Missouri, Inc.	\$477,244,575	\$418,111,021	\$340,215,043	\$322,298,558	\$297,160,896	-37.7%
Missouri Care, Inc. ²¹	\$79,616,609	\$76,089,021	\$68,236,830	\$112,165,482	\$123,876,752	55.6%
UnitedHealthcare of the Midwest, Inc.	\$521,080,309	\$545,409,340	\$557,348,702	\$497,918,215	\$523,117,147	0.4%
Withdrawn HMOs	\$311,699,976	\$245,356,064	\$48,601,474	\$17,686,354	\$0	-100.0%






Plan Wide Medical and Hospital Expenses⁷

Health Maintenance Organization	2005	2006	2007	2008	2009	% Change (2005 - 2009) ^{20, 23}
Aetna Health, Inc.	\$76,323,616	\$60,335,663	\$57,564,404	\$48,656,505	\$3,318,233,784	4247.6%
Alliance For Community Health, LLC dba Molina Healthcare of Missouri	\$77,437,642	\$100,624,553	\$143,848,413	\$181,599,615	\$188,191,798	143.0%
Blue-Advantage Plus of Kansas City, Inc. dba Blue-Advantage Plus	\$34,300,256	\$66,263,515	\$73,277,700	\$70,693,384	\$70,108,692	5.8%
Children's Mercy's Family Health Partners, Inc.	\$95,260,320	\$82,074,467	\$301,558,032	\$315,974,532	\$345,179,386	262.4%
CIGNA Healthcare of Ohio, Inc. dba CIGNA Healthcare of Kansas/Missouri	\$8,533,444	\$14,142,554	\$9,315,933	\$6,207,060	\$5,031,185	-41.0%
CIGNA Healthcare of St. Louis, Inc.	\$13,295,636	\$13,154,387	\$12,800,228	\$1,274,987	\$1,537,280	-88.4%
Community Health Plan	\$54,867,764	\$42,521,103	\$29,124,164	\$27,210,144	\$24,611,714	-55.1%
Coventry Health Care of Kansas, Inc.	\$342,023,561	\$366,822,409	\$291,850,229	\$249,013,436	\$218,918,001	-36.0%
Cox Health Systems HMO, Inc.	\$12,559,568	\$20,957,867	\$18,762,465	\$15,310,052	\$12,858,031	2.4%
Essence Healthcare, Inc.	\$10,200,013	\$24,804,585	\$101,314,835	\$156,501,640	\$273,831,339	2584.6%
Good Health HMO, Inc. dba Blue-Care, Inc.	\$198,503,260	\$242,341,928	\$323,743,171	\$342,551,197	\$370,586,592	86.7%
Group Health Plan, Inc.	\$428,175,359	\$432,767,102	\$410,541,281	\$421,282,894	\$418,859,025	-2.2%
Harmony Health Plan of Illinois, Inc. dba Harmony Health of $$ Missouri 20	N/A	\$214,617,658	\$178,492,815	\$263,190,561	\$331,102,406	85.5%
Healthcare USA of Missouri, LLC	\$284,066,816	\$286,796,523	\$384,412,342	\$432,803,605	\$479,867,691	68.9%
HealthLink HMO, Inc. dba HealthLink HMO ⁶	\$55,749	\$45,808	\$33,317	\$5,181	\$61,891	11.0%
HMO Missouri, Inc. dba Anthem Blue Cross & Blue Shield	\$275,178,245	\$321,597,064	\$310,024,170	\$290,483,751	\$270,660,132	-1.6%
Humana Health Plan, Inc.	\$1,401,478,878	\$1,233,234,629	\$1,154,074,326	\$1,441,893,004	\$1,595,735,980	13.9%
Mercy Health Plans of Missouri, Inc.	\$413,016,967	\$378,632,494	\$306,711,394	\$276,594,163	\$255,427,385	-38.2%
Missouri Care, Inc. ²¹	\$67,548,643	\$65,315,156	\$58,171,506	\$95,593,475	\$106,523,974	57.7%
UnitedHealthcare of the Midwest, Inc.	\$411,438,642	\$439,948,756	\$416,625,996	\$382,139,444	\$440,812,526	7.1%
Withdrawn HMOs	\$276,086,959	\$229,057,344	\$48,367,915	\$13,959,074	\$0	-100.0%



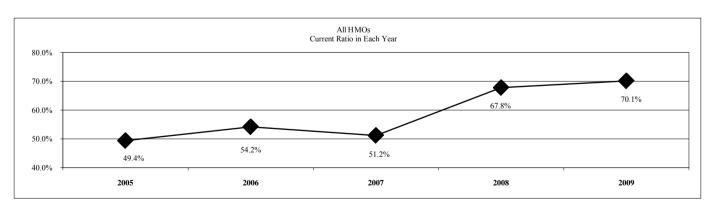
Plan Wide Administration Expenses⁷

Health Maintenance Organization	2005	2006	2007	2008	2009	% Change (2005 - 2009) ^{20, 23}
Aetna Health, Inc.	\$10,517,363	\$9,784,388	\$6,340,136	\$5,794,786	\$410,342,659	3801.6%
Alliance For Community Health, LLC dba Molina Healthcare of Missouri	\$3,943,358	\$6,340,191	\$11,723,012	\$17,782,956	\$17,649,454	347.6%
Blue-Advantage Plus of Kansas City, Inc. dba Blue-Advantage Plus	\$3,609,172	\$7,584,506	\$8,356,933	\$9,631,277	\$9,075,388	19.7%
Children's Mercy's Family Health Partners, Inc.	\$7,289,011	\$11,098,408	\$13,378,845	\$15,634,883	\$18,692,094	156.4%
CIGNA Healthcare of Ohio, Inc. dba CIGNA Healthcare of Kansas/Missouri	\$1,252,762	\$2,076,126	\$1,234,769	\$1,011,048	\$979,979	-21.8%
CIGNA Healthcare of St. Louis, Inc.	\$598,067	\$1,355,303	\$1,042,312	\$269,980	\$306,894	-48.7%
Community Health Plan	\$5,697,344	\$4,993,206	\$3,444,177	\$3,061,440	\$2,038,286	-64.2%
Coventry Health Care of Kansas, Inc.	\$45,044,898	\$47,961,435	\$42,918,420	\$26,777,714	\$22,874,366	-49.2%
Cox Health Systems HMO, Inc.	\$1,440,552	\$2,291,303	\$2,093,882	\$2,009,897	\$1,583,688	9.9%
Essence Healthcare, Inc.	\$3,167,355	\$5,093,521	\$17,085,654	\$24,001,203	\$37,180,828	1073.9%
Good Health HMO, Inc. dba Blue-Care, Inc.	\$19,683,730	\$22,256,646	\$30,256,720	\$34,092,135	\$36,062,071	83.2%
Group Health Plan, Inc.	\$32,036,395	\$27,044,547	\$32,138,754	\$21,507,023	\$15,856,826	-50.5%
Harmony Health Plan of Illinois, Inc. dba Harmony Health Plan of Missouri ²⁰	N/A	30644380	\$35,874,510	\$52,178,576	\$51,560,866	43.7%
Healthcare USA of Missouri, LLC	\$25,404,880	\$22,066,697	\$28,355,918	\$31,870,742	\$57,876,002	127.8%
HealthLink HMO, Inc. dba HealthLink HMO ⁶	\$38,294	\$20,558	\$963	(\$17,363,183)	(\$16,998,629)	-44489.8%
HMO Missouri, Inc. dba Anthem Blue Cross & Blue Shield	\$32,727,381	\$35,818,232	\$24,517,057	\$22,494,723	\$22,593,237	-31.0%
Humana Health Plan, Inc.	\$212,010,526	\$173,131,198	\$203,451,127	\$219,548,685	\$219,225,645	3.4%
Mercy Health Plans of Missouri, Inc.	\$29,497,007	\$25,693,376	\$19,519,769	\$18,870,341	\$16,958,259	-42.5%
Missouri Care, Inc. ²¹	\$11,684,976	\$10,245,178	\$6,729,566	\$4,688,199	\$8,368,680	-28.4%
UnitedHealthcare of the Midwest, Inc.	\$62,407,817	\$62,816,800	\$67,796,073	\$63,118,189	\$61,351,253	-1.7%
Withdrawn HMOs	\$26,004,183	\$25,032,042	\$3,040,237	\$1,332,451	\$0	-100.0%
All HMOs ²³	\$534,055,071	\$533,348,041	\$559,298,834	\$558,313,065	\$993,577,846	86.0%



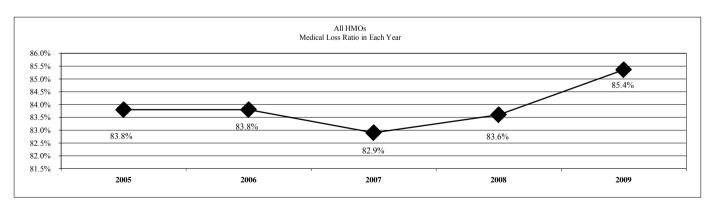
Plan Wide Current Ratio⁷

Health Maintenance Organization	2005	2006	2007	2008	2009
Aetna Health, Inc.	101.9%	111.3%	129.7%	61.7%	34.8%
Alliance For Community Health, LLC dba Molina Healthcare of Missouri	180.1%	237.4%	201.5%	204.5%	220.6%
Blue-Advantage Plus of Kansas City, Inc. dba Blue-Advantage Plus	88.8%	80.6%	71.2%	100.5%	65.4%
Children's Mercy's Family Health Partners, Inc.	122.5%	125.6%	55.1%	142.4%	176.1%
CIGNA Healthcare of Ohio, Inc. dba CIGNA Healthcare of Kansas/Missouri	37.5%	23.0%	10.2%	22.6%	24.7%
CIGNA Healthcare of St. Louis, Inc.	99.3%	49.4%	191.9%	432.3%	218.3%
Community Health Plan	55.3%	26.8%	35.4%	41.0%	68.0%
Coventry Health Care of Kansas, Inc.	57.1%	53.3%	20.2%	62.5%	68.9%
Cox Health Systems HMO, Inc.	143.7%	132.3%	135.2%	133.1%	134.8%
Essence Healthcare, Inc.	290.2%	160.4%	115.9%	89.1%	111.0%
Good Health HMO, Inc. dba Blue-Care, Inc.	46.2%	37.3%	48.6%	55.6%	34.9%
Group Health Plan, Inc.	52.9%	44.2%	27.9%	73.3%	47.7%
Harmony Health Plan of Illinois, Inc. dba Harmony Health Plan of Missouri	N/A	135.1%	124.7%	122.9%	124.6%
Healthcare USA of Missouri, LLC	119.6%	154.9%	97.3%	116.0%	113.7%
HealthLink HMO, Inc. dba HealthLink HMO ⁶	1226.5%	619.4%	652.6%	151.8%	-144.4%
HMO Missouri, Inc. dba Anthem Blue Cross & Blue Shield	51.8%	50.3%	31.9%	79.9%	96.5%
Humana Health Plan, Inc.	12.0%	12.4%	18.3%	28.2%	73.7%
Mercy Health Plans of Missouri, Inc.	53.6%	39.0%	64.7%	154.5%	142.7%
Missouri Care, Inc. ²¹	202.5%	174.3%	205.1%	115.5%	127.4%
UnitedHealthcare of the Midwest, Inc.	68.0%	69.0%	50.8%	36.6%	57.5%
Withdrawn HMOs	37.5%	36.4%	36.0%	35.8%	0.0%
All HMOs ²³	49.4%	54.2%	51.2%	67.8%	70.1%



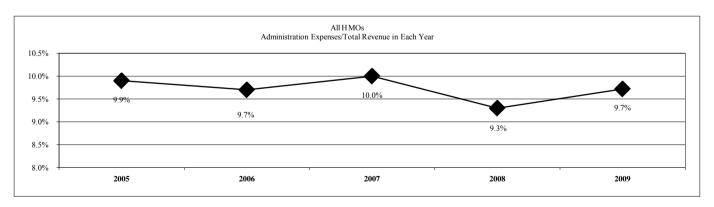
Plan Wide Medical Loss Ratio⁷

2005	2006	2007	2008	2009
88.5%	87.1%	86.3%	94.5%	83.8%
90.6%	81.0%	84.0%	80.7%	81.8%
93.2%	93.1%	95.4%	81.7%	85.8%
87.1%	84.8%	86.5%	81.2%	86.0%
67.4%	88.0%	81.7%	82.3%	84.1%
82.4%	81.8%	87.4%	71.5%	78.0%
88.4%	93.4%	91.0%	93.5%	91.8%
74.5%	76.4%	74.3%	78.9%	79.5%
103.6%	99.8%	91.9%	83.2%	79.9%
78.6%	77.5%	80.3%	79.7%	86.2%
88.4%	89.8%	87.6%	86.9%	85.4%
81.6%	83.7%	78.0%	81.6%	86.4%
N/A	81.3%	79.9%	80.3%	85.6%
83.2%	87.5%	87.8%	85.8%	86.1%
84.4%	87.8%	83.5%	3.6%	61.7%
82.7%	82.9%	84.9%	84.4%	82.1%
85.8%	82.0%	83.2%	86.4%	90.1%
85.8%	90.3%	90.2%	85.8%	86.0%
83.0%	86.6%	85.2%	85.2%	86.0%
79.0%	80.7%	74.8%	77.6%	83.8%
88.1%	93.2%	99.5%	78.9%	0.0%
83.8%	83.8%	82.9%	83.6%	85.4%
	88.5% 90.6% 93.2% 87.1% 67.4% 82.4% 88.4% 74.5% 103.6% 78.6% 88.4% 81.6% N/A 83.2% 84.4% 85.8% 85.8% 85.8% 85.8% 85.8%	88.5% 87.1% 90.6% 81.0% 93.2% 93.1% 87.1% 84.8% 67.4% 88.0% 82.4% 81.8% 88.4% 93.4% 74.5% 76.4% 103.6% 99.8% 78.6% 77.5% 88.4% 89.8% 81.6% 83.7% N/A 81.3% 83.2% 87.5% 84.4% 87.8% 82.7% 82.9% 85.8% 82.0% 85.8% 90.3% 83.0% 86.6% 79.0% 80.7% 88.1% 93.2%	88.5% 87.1% 86.3% 90.6% 81.0% 84.0% 93.2% 93.1% 95.4% 87.1% 84.8% 86.5% 67.4% 88.0% 81.7% 82.4% 81.8% 87.4% 88.4% 93.4% 91.0% 74.5% 76.4% 74.3% 103.6% 99.8% 91.9% 78.6% 77.5% 80.3% 81.6% 83.7% 78.0% N/A 81.3% 79.9% 83.2% 87.5% 87.8% 84.4% 87.8% 83.5% 82.7% 82.9% 84.9% 85.8% 90.3% 90.2% 85.8% 90.3% 90.2% 83.0% 86.6% 85.2% 79.0% 80.7% 74.8% 88.1% 93.2% 99.5%	88.5% 87.1% 86.3% 94.5% 90.6% 81.0% 84.0% 80.7% 93.2% 93.1% 95.4% 81.7% 87.1% 84.8% 86.5% 81.2% 67.4% 88.0% 81.7% 82.3% 82.4% 81.8% 87.4% 71.5% 88.4% 93.4% 91.0% 93.5% 74.5% 76.4% 74.3% 78.9% 103.6% 99.8% 91.9% 83.2% 78.6% 77.5% 80.3% 79.7% 88.4% 89.8% 87.6% 86.9% 81.6% 83.7% 78.0% 81.6% N/A 81.3% 79.9% 80.3% 83.2% 87.5% 87.8% 85.8% 84.4% 87.8% 83.5% 3.6% 85.8% 82.9% 84.9% 84.4% 85.8% 82.0% 83.2% 86.4% 85.8% 90.3% 90.2% 85.8% 83.0% 86.6% 85.2% 85.2% 79.0% 80.7% 74.8% <



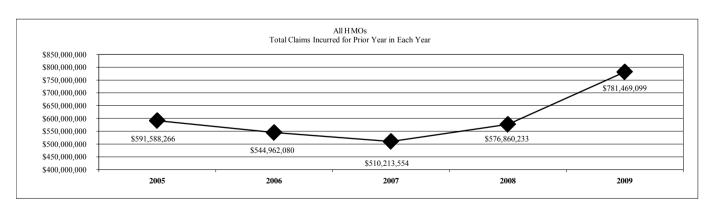
Plan Wide Administration Expenses to Total Revenue⁷

Health Maintenance Organization	2005	2006	2007	2008	2009
Aetna Health, Inc.	12.2%	14.0%	9.6%	10.7%	10.4%
Alliance For Community Health, LLC dba Molina Healthcare of Missouri	4.6%	5.1%	6.8%	7.9%	7.7%
Blue-Advantage Plus of Kansas City, Inc. dba Blue-Advantage Plus	9.8%	10.4%	10.9%	11.4%	10.5%
Children's Mercy's Family Health Partners, Inc.	6.7%	11.5%	3.8%	4.0%	4.7%
CIGNA Healthcare of Ohio, Inc. dba CIGNA Healthcare of Kansas/Missouri	9.9%	12.9%	10.8%	13.3%	16.5%
CIGNA Healthcare of St. Louis, Inc.	3.7%	8.4%	7.1%	15.1%	15.6%
Community Health Plan	9.2%	11.0%	10.8%	10.5%	7.6%
Coventry Health Care of Kansas, Inc.	9.8%	10.0%	10.9%	8.5%	8.3%
Cox Health Systems HMO, Inc.	11.7%	10.9%	10.2%	10.8%	9.8%
Essence Healthcare, Inc.	24.4%	15.9%	13.6%	12.2%	11.7%
Good Health HMO, Inc. dba Blue-Care, Inc.	8.8%	8.2%	8.2%	8.7%	8.3%
Group Health Plan, Inc.	5.9%	5.2%	6.1%	4.2%	3.3%
Harmony Health Plan of Illinois, Inc. dba Harmony Health Plan of Missouri	N/A	11.6%	16.1%	15.9%	13.3%
Healthcare USA of Missouri, LLC	7.5%	6.8%	6.5%	6.3%	10.4%
HealthLink HMO, Inc. dba HealthLink HMO ⁶	58.0%	39.4%	2.4%	-12065.0%	-16940.9%
HMO Missouri, Inc. dba Anthem Blue Cross & Blue Shield	9.8%	9.2%	6.7%	6.5%	6.9%
Humana Health Plan, Inc.	12.8%	11.6%	14.4%	13.2%	12.4%
Mercy Health Plans of Missouri, Inc.	5.9%	6.1%	5.7%	5.9%	5.7%
Missouri Care, Inc. ²¹	12.3%	13.5%	9.9%	4.2%	6.8%
UnitedHealthcare of the Midwest, Inc.	12.0%	11.5%	12.2%	12.7%	11.7%
Withdrawn HMOs	8.3%	14.4%	6.3%	7.5%	0.0%
All HMOs ²³	9.9%	9.7%	10.0%	9.3%	9.7%



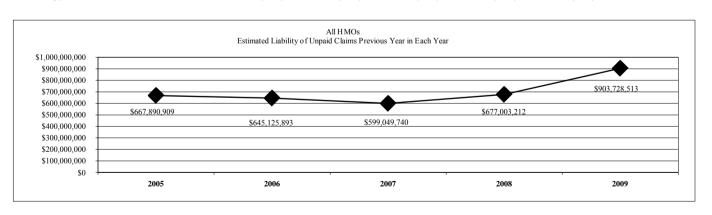
Plan Wide Total Claims Incurred for Prior Year⁷

Health Maintenance Organization	2005	2006	2007	2008	2009	% Change (2005 - 2009) ^{20, 23}
Aetna Health, Inc.	\$6,068,887	\$6,832,500	\$5,902,473	\$5,132,369	\$284,908,387	4594.6%
Alliance For Community Health, LLC dba Molina Healthcare of Missouri	\$7,477,920	\$6,401,633	\$13,057,996	\$14,160,549	\$15,658,806	109.4%
Blue-Advantage Plus of Kansas City, Inc. dba Blue-Advantage Plus	\$0	\$3,067,658	\$3,202,462	\$6,109,207	\$4,668,919	45.8%
Children's Mercy's Family Health Partners, Inc.	\$7,750,452	\$6,856,834	\$6,761,590	\$39,389,013	\$36,063,174	365.3%
CIGNA Healthcare of Ohio, Inc. dba CIGNA Healthcare of Kansas/Missouri	\$1,146,238	\$608,000	\$1,123,010	\$336,995	\$489,000	-57.3%
CIGNA Healthcare of St. Louis, Inc.	\$936,766	\$606,999	\$1,074,751	\$853,000	\$104,000	-88.9%
Community Health Plan	\$6,167,025	\$5,835,619	\$4,727,051	\$2,342,448	\$1,950,787	-68.4%
Coventry Health Care of Kansas, Inc.	\$43,283,643	\$40,746,698	\$35,708,106	\$26,612,844	\$22,106,113	-48.9%
Cox Health Systems HMO, Inc.	\$1,166,253	\$1,591,061	\$1,992,391	\$2,605,306	\$1,828,837	56.8%
Essence Healthcare, Inc.	\$48,116	\$966,957	\$1,808,779	\$19,994,195	\$38,527,309	3884.4%
Good Health HMO, Inc. dba Blue-Care, Inc.	\$14,729,945	\$15,385,141	\$21,114,222	\$22,771,222	\$24,899,332	69.0%
Group Health Plan, Inc.	\$43,682,385	\$33,646,263	\$29,319,691	\$33,153,485	\$43,434,486	-0.6%
Harmony Health Plan of Illinois, Inc. dba Harmony Health Plan of Missouri ²⁰	N/A	\$29,121,571	\$31,858,579	\$39,372,833	\$47,668,186	49.6%
Healthcare USA of Missouri, LLC	\$24,698,941	\$20,753,528	\$27,607,866	\$35,410,335	\$33,118,347	34.1%
HealthLink HMO, Inc. dba HealthLink HMO 6,25	\$162,631	\$132,893	(\$16,961)	\$5,181	\$0	-100.0%
HMO Missouri, Inc. dba Anthem Blue Cross & Blue Shield	\$22,141,368	\$24,682,050	\$26,023,005	\$35,943,422	\$28,364,896	28.1%
Humana Health Plan, Inc.	\$178,304,473	\$122,142,740	\$109,931,400	\$103,182,830	\$117,140,491	-34.3%
Mercy Health Plans of Missouri, Inc.	\$49,903,406	\$27,046,375	\$20,505,208	\$24,861,255	\$11,875,756	-76.2%
Missouri Care, Inc. ²¹	\$7,227,609	\$6,467,789	\$324,613	\$7,380,156	\$7,515,934	4.0%
UnitedHealthcare of the Midwest, Inc.	\$74,067,154	\$78,382,763	\$70,453,754	\$63,270,701	\$61,146,339	-17.4%
Withdrawn HMOs	\$102,625,054	\$113,687,008	\$97,733,568	\$93,972,887	\$0	-100.0%
All HMOs ²³	\$591,588,266	\$544,962,080	\$510,213,554	\$576,860,233	\$781,469,099	32.1%



Plan Wide Estimated Liability of Unpaid Claims Prior Year⁷

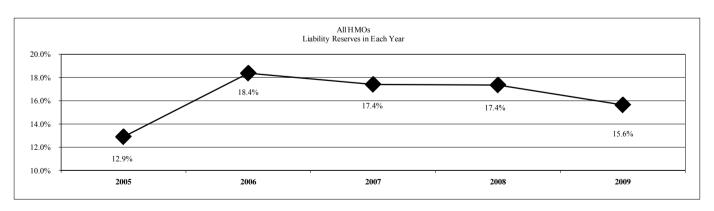
Health Maintenance Organization	2005	2006	2007	2008	2009	% Change (2005 - 2009) ^{20, 23}
Aetna Health, Inc.	\$7,794,150	\$8,500,327	\$6,135,401	\$5,726,945	\$292,431,525	3651.9%
Alliance For Community Health, LLC dba Molina Healthcare of Missouri	\$7,358,507	\$7,284,578	\$12,742,654	\$15,953,216	\$22,510,185	205.9%
Blue-Advantage Plus of Kansas City, Inc. dba Blue-Advantage Plus	0.0%	\$2,835,207	\$3,297,969	\$6,911,845	\$6,474,538	96.3%
Children's Mercy's Family Health Partners, Inc.	\$9,165,523	\$8,789,206	\$7,251,392	\$51,181,599	\$42,925,793	368.3%
CIGNA Healthcare of Ohio, Inc. dba CIGNA Healthcare of Kansas/Missouri	\$2,546,308	\$1,010,000	\$1,760,000	\$762,000	\$568,900	-77.7%
CIGNA Healthcare of St. Louis, Inc.	\$2,411,766	\$1,376,000	\$1,259,000	\$1,076,000	\$171,204	-92.9%
Community Health Plan	\$6,841,280	\$6,723,364	\$4,759,586	\$2,598,967	\$2,901,582	-57.6%
Coventry Health Care of Kansas, Inc.	\$56,765,993	\$51,315,614	\$47,171,447	\$32,437,438	\$25,548,657	-55.0%
Cox Health Systems HMO, Inc.	\$1,272,444	\$1,766,426	\$2,387,672	\$3,475,262	\$3,475,262	173.1%
Essence Healthcare, Inc.	\$188,918	\$915,000	\$2,464,127	\$17,215,502	\$38,034,971	4056.8%
Good Health HMO, Inc. dba Blue-Care, Inc.	\$13,621,272	\$18,274,918	\$23,949,507	\$27,538,688	\$31,003,256	127.6%
Group Health Plan, Inc.	\$58,304,529	\$43,909,786	\$39,521,710	\$39,973,016	\$45,872,570	-21.3%
Harmony Health Plan of Illinois, Inc. dba Harmony Health Plan of Missouri 20	N/A	\$42,959,207	\$41,608,421	\$47,641,243	\$58,699,902	41.1%
Healthcare USA of Missouri, LLC	\$42,703,912	\$32,765,624	\$35,722,495	\$49,623,321	\$53,639,939	25.6%
Health Link HMO, Inc. dba Health Link HMO $^{\rm 6}$	\$166,619	\$132,893	\$572,225	\$0	\$0	-100.0%
HMO Missouri, Inc. dba Anthem Blue Cross & Blue Shield	\$26,852,729	\$30,427,359	\$28,783,970	\$39,517,651	\$32,114,639	19.6%
Humana Health Plan, Inc.	\$182,508,582	\$145,182,010	\$135,821,290	\$122,012,480	\$149,374,018	-18.2%
Mercy Health Plans of Missouri, Inc.	\$59,527,841	\$33,199,039	\$19,150,585	\$24,122,195	\$14,249,761	-76.1%
Missouri Care, Inc. ²¹	\$8,100,170	\$7,624,409	N/A	\$6,147,913	\$9,346,673	15.4%
UnitedHealthcare of the Midwest, Inc.	\$80,130,076	\$87,837,584	\$79,839,691	\$82,981,266	\$74,385,138	-7.2%
Withdrawn HMOs	\$101,630,290	\$112,297,342	\$104,850,598	\$100,106,665	\$0	-100.0%
All HMOs ²³	\$667,890,909	\$645,125,893	\$599,049,740	\$677,003,212	\$903,728,513	35.3%



Financial History

Plan Wide Analysis of Liability Reserves⁷

Health Maintenance Organization	2005	2006	2007	2008	2009
Aetna Health, Inc.	28.4%	24.4%	3.9%	11.6%	2.6%
Alliance For Community Health, LLC dba Molina Healthcare of Missouri	-1.6%	13.8%	-2.4%	12.7%	43.8%
Blue-Advantage Plus of Kansas City, Inc. dba Blue-Advantage Plus	0.0%	-7.6%	3.0%	13.1%	38.7%
Children's Mercy's Family Health Partners, Inc.	18.3%	28.2%	7.2%	29.9%	19.0%
CIGNA Healthcare of Ohio, Inc. dba CIGNA Healthcare of Kansas/Missouri	122.1%	66.1%	56.7%	126.1%	16.3%
CIGNA Healthcare of St. Louis, Inc.	157.5%	126.7%	17.1%	26.1%	64.6%
Community Health Plan	10.9%	15.2%	0.7%	11.0%	48.7%
Coventry Health Care of Kansas, Inc.	31.1%	25.9%	32.1%	21.9%	15.6%
Cox Health Systems HMO, Inc.	9.1%	11.0%	19.8%	33.4%	90.0%
Essence Healthcare, Inc.	292.6%	-5.4%	36.2%	-13.9%	-1.3%
Good Health HMO, Inc. dba Blue-Care, Inc.	-7.5%	18.8%	13.4%	20.9%	24.5%
Group Health Plan, Inc.	33.5%	30.5%	34.8%	20.6%	5.6%
Harmony Health Plan of Illinois, Inc. dba Harmony Health Plan of Missouri	N/A	47.5%	30.6%	21.0%	23.1%
Healthcare USA of Missouri, LLC	72.9%	57.9%	29.4%	40.1%	62.0%
HealthLink HMO, Inc. dba HealthLink HMO ⁶	2.5%	0.0%	3473.8%	-100.0%	0.0%
HMO Missouri, Inc. dba Anthem Blue Cross & Blue Shield	21.3%	23.3%	10.6%	9.9%	13.2%
Humana Health Plan, Inc.	2.4%	18.9%	23.6%	18.2%	27.5%
Mercy Health Plans of Missouri, Inc.	19.3%	22.7%	-6.6%	-3.0%	20.0%
Missouri Care, Inc. ²¹	12.1%	17.9%	N/A	-16.7%	24.4%
UnitedHealthcare of the Midwest, Inc.	8.2%	12.1%	13.3%	31.2%	21.7%
Withdrawn HMOs	-1.0%	-1.2%	7.3%	6.5%	0.0%
All HMOs ²³	12.9%	18.4%	17.4%	17.4%	15.6%



Utilization Review and Grievance Activities for Missouri HMOs

Managed care plans use a process known as utilization review to determine which health care procedures are appropriate for each patient and may be eligible for payment. Managed care plans in Missouri are subject to a set of state laws that define legal utilization r eview a ctivities, r equire d ocumentation of utilization r eview c riteria, and establish r equired t ime f rames f or conducting utilization r eview a ctivities. T he laws in Missouri a relocated in Missouri s tatutes at sections 376.1350 through 376.1399, RSMo.

Utilization r eview a ctivities, a mong o ther a ctivities, may l ead to c omplaints, a nd "grievances". Under M issouri law, a "grievance" is specifically a *written* complaint. Missouri law requires a specific, two-level process for handling grievances. The first level grievance may be evaluated in a manner of the HMO's choosing, and must be processed and decided within 55 days. The second level grievance must be evaluated by a group of people who were not involved at the first level, and if the grievance is clinical in n ature, the second level grievance must be evaluated by clinical peers. A second level grievance must also be processed and decided within 55 days. M issouri requires "expedited" grievances to be decided within 72 h ours. These are grievances where the life or health of the member might be in jeopardy if the normal time frames were followed.

Section 376. 1359, RSMo, requires managed care plans to file an annual report of utilization review and grievance activities. Missouri regulation 20 CSR 400-10.020 establishes the type of information that must be reported. The results of this reporting are presented here, excluding non-HMOs. HMOs serving only Medicaid or only Medicare are excluded from the information published here because grievances under these programs are governed by other state and federal laws.

NOTE: The terms "utilization review" and "grievance" are defined in Missouri law at section 376.1350, RSMo.

- **A.** Year The year for which activity was reported.
- **B.** Type of UR Conducted Missouri law defines several types of utilization review. See section 376.1350, RSMo. Additional types are occasionally reported. Information is abbreviated as follows:

Amb "Ambulatory Review" Case "Case Management"
Con "Concurrent Review" Pro "Prospective Review"
Retro "Retrospective Review" Exp "Expedited Reviews"

- **C. Total Commercial Enrollment** Total number of commercial enrollees.
- **D.** Total 1st Level Grievances Received The number of member grievances received for first level review, pursuant to section 376.1382, RSMo.
- **E.** 1st Level Grievance Company Decision Upheld The number of times that the company decision or action giving rise to the grievance was upheld in a first level review.
- **F.** 1st Level Grievance Company Decision Overturned The number of times that the company decision or action giving rise to the grievance was overturned in a first level review.
- **G.** Total 2nd Level Grievances Received The number of times that a decision upheld in a 1st level grievance was further appealed, pursuant to section 376.1382, RSMo.
- **H. 2nd Level Grievance Company Decision Upheld** The number of times that the decision made at the 1^{st} level is upheld in a 2^{nd} level review.
- **I. 2nd Level Grievance Company Decision Overturned** The number of times that the decision reached in a 1st level review is overturned in a 2nd level review.
- **J. Expedited Grievance Reviews** The number of times the HMO performed an expedited review, pursuant to section 376.1389, RSMo.

Notes:

The sum of column E and column F should equal the number reported in column D. However, in some cases, HMOs reported that a decision was partially upheld and partially overturned in the grievance evaluation process. In some cases, the appeal process was not yet complete at year end.

The sum of column H and column I should equal the number reported in column G. However, in some cases, HMOs reported that a decision was partially upheld and partially overturned in the grievance evaluation process. In some cases, the appeal process was not yet complete at year end.

Utilization Review and Grievance Activities ¹² Excludes Medicare and Medicaid only companies

	A	В	C	D	${f E}$	${f F}$	G	H	I	J
Health Maintenance Organization	Year	Type of UR Conducted	Total Commercial Enrollment	Total 1st Level Grievances Received	1st Level Grievance - Company Decision Upheld	1st Level Grievance - Company Decision Overturned	Total 2nd Level Grievances Received	2nd Level Grievance - Company Decision Upheld	2nd Level Grievance - Company Decision Overturned	Expedited Grievance Reviews
	2005	Amb, Con, Pro, Retro	18,346	56	24	32	2	1	1	0
	2006	Amb, Con, Pro, Retro	13,791	35	18	17	0	0	0	0
Aetna Health, Inc.	2007	Amb, Con, Pro, Retro	15,177	46	27	19	6	2	4	0
	2008	Amb, Con, Pro, Retro	10,005	35	25	10	1	1	0	0
	2009	Amb, Con, Pro, Retro	5,438	21	16	5	2	1	1	0
	2005	Amb, Con, Pro, Retro, Case Mgmt	2,463	24	9	15	1	0	1	0
CIGNA Healthcare of Ohio, Inc.	2006	Amb, Con, Pro, Retro, Case Mgmt	3,713	31	14	17	6	5	1	0
dba CIGNA Healthcare of	2007	Amb, Con, Pro, Retro, Case Mgmt	1,608	10	5	5	1	1	0	0
Kansas/Missouri	2008	Amb, Con, Pro, Retro, Case Mgmt	925	14	6	8	2	1	1	0
	2009	Amb, Con, Pro, Retro, Case Mgmt	746	13	11	2	2	2	0	0
	2005	Amb, Con, Pro, Retro	3,742	74	29	45	3	3	0	1
CIGNA Healthcare of St. Louis.	2006	Amb, Con, Pro, Retro	3,704	27	14	13	4	3	1	0
Inc.	2007	Amb, Con, Pro, Retro	3,026	33	20	13	9	5	4	4
mc.	2008	Amb, Con, Pro, Retro, Case Mgmt	469	10	3	7	1	1	0	0
	2009	Amb, Con, Pro, Retro, Case Mgmt	198	7	3	4	1	1	0	0
	2005	Amb, Con, Pro, Retro	16,910	29	14	15	1	1	0	2
	2006	Amb, Con, Pro, Retro	10,212	54	37	17	1	1	0	0
Community Health Plan	2007	Amb, Con, Pro, Retro	7,554	13	8	5	0	0	0	0
	2008	Amb, Con, Pro, Retro	6,190	14	9	5	0	0	0	0
	2009	Amb, Con, Pro, Retro	4,496	11	6	5	1	1	0	1
	2005	Amb, Con, Pro, Retro	73,191	575	427	148	86	76	10	8
Coventry Health Care	2006	Amb, Con, Pro, Retro	67,436	498	307	191	82	68	14	1
of Kansas, Inc.	2007	Amb, Con, Pro, Retro	40,765	36	28	8	6	4	2	0
or Kansas, me.	2008	Amb, Con, Pro, Retro	29,678	246	217	29	40	36	4	3
	2009	Amb, Con, Pro, Retro	21,409	43	40	3	10	7	3	0
	2005	Amb, Con, Pro, Retro	5,498	15	6	4	2	2	0	0
	2006	Amb, Con, Pro, Retro	7,999	17	9	8	0	0	0	0
Cox Health Systems HMO, Inc.	2007	Amb, Con, Pro, Retro	6,489	12	10	2	0	0	0	0
	2008	Amb, Con, Pro, Retro	5,033	8	4	4	0	0	0	0
	2009	Amb, Con, Pro, Retro	5,533	4	2	2	0	0	0	0

Utilization Review and Grievance Activities (cont'd) 12 Excludes Medicare and Medicaid only companies

	A	В	C	D	E	F	G	Н	I	J
Health Maintenance Organization	Year	Type of UR Conducted	Total Commercial Enrollment	Total 1st Level Grievances Received	1st Level Grievance - Company Decision Upheld	1st Level Grievance - Company Decision Overturned	Total 2nd Level Grievances Received	2nd Level Grievance - Company Decision Upheld	2nd Level Grievance - Company Decision Overturned	Expedited Grievance Reviews
Good Health HMO, Inc. dba Blue-Care, Inc.	2005 2006 2007 2008 2009	Amb, Con, Pro, Retro Amb, Con, Pro, Retro Amb, Con, Pro, Retro Amb, Con, Pro, Retro Amb, Con, Pro, Retro	45,990 53,541 62,801 75,460 77,513	178 262 342 301 325	88 144 250 186 219	90 118 92 115 106	19 40 69 27 54	14 30 47 27 39	5 10 22 0 15	3 7 1 4 7
Group Health Plan, Inc.	2005 2006 2007 2008 2009	Amb, Con, Pro, Retro Amb, Con, Pro, Retro Amb, Con, Pro, Retro Amb, Con, Pro, Retro Amb, Con, Pro, Retro	96,362 73,086 59,937 43,166 22,610	727 398 366 136 68	533 165 129 56 26	194 233 237 80 42	88 50 30 15 7	73 32 17 7 5	15 18 13 8 2	21 6 12 1 6
HealthLink HMO, Inc. dba HealthLink HMO ⁶	2005 2006 2007 2008 2009	Amb, Con, Pro, Retro Amb, Con, Pro Amb, Con, Pro Amb, Con, Pro Amb, Con, Pro	95 95 95 22 21	38 5 0 0	22 4 0 0 0	16 1 0 0	7 0 0 0 0	4 0 0 0 0	3 0 0 0	1 2 0 0 0
HMO Missouri, Inc. dba Anthem Blue Cross & Blue Shield	2005 2006 2007 2008 2009	Amb, Con, Pro, Retro, Case Mgmt. Amb, Con, Pro, Retro, Case Mgmt.	116,030 132,247 115,514 98,156 85,601	85 171 119 1408 779	57 128 98 794 473	28 43 21 613 306	2 1 30 190 90	0 0 28 118 50	2 1 2 72 40	5 2 0 1 1
Humana Health Plan, Inc.	2005 2006 2007 2008 2009	Amb, Con, Pro, Retro Amb, Con, Pro, Retro Amb, Con, Pro, Retro Amb, Con, Pro, Retro Amb, Con, Pro, Retro	18,751 12,848 11,218 7,424 6,170	63 72 135 21 14	7 18 60 7 5	56 54 75 14 9	0 0 3 0	0 0 1 0	0 0 2 0 0	1 2 4 0
Mercy Health Plans of Missouri, Inc.	2005 2006 2007 2008 2009	Amb, Con, Pro, Retro Amb, Con, Pro, Retro Amb, Con, Pro, Retro Amb, Con, Pro, Retro Amb, Con, Pro, Retro	47,654 39,924 32,230 25,070 20,044	106 124 75 43 80	48 66 47 12 32	44 58 28 31 48	9 8 11 3 6	9 6 10 3 1	0 2 1 0 5	0 0 0 0 2
UnitedHealthcare of the Midwest, Inc.	2005 2006 2007 2008 2009	Con, Pro, Retro Con, Pro, Retro Con, Pro, Retro Con, Pro, Retro Con, Pro, Retro	35,024 25,716 3,410 14,588 11,523	1,404 1,281 226 112 102	644 644 97 62 58	760 637 129 50 44	88 75 7 8 7	56 50 3 8 4	32 25 4 0 3	0 0 2 0 0

Access to Medical Providers

Missouri HMOs are reviewed on an annual basis for compliance with state laws related to access to medical providers. See Missouri's tatute §354.603, R SMo, and M issouri'r egulation 20 C SR 400 -7.095. The information p resented here provides a summary of the results of the annual review of HMO Access Plans conducted in 2009.

Missouri law requires HMOs to maintain adequate networks to assure that members can get needed care without unreasonable delay. For a core set of the most frequently utilized provider types, the regulation establishes specific standards for the distance each enrollee has to travel, and for the length of time it takes to get an appointment. For any type of provider not specified in the regulation, the law generally requires "reasonable" access, which may be subject to case by case determination.

HMOs are required to submit data that DIFP can analyze and determine a compliance score. The minimum required score is 90 percent. For all services, any score that falls below 90 percent means the HMO must permit members to go to non-participating providers at no greater cost to the members. The HMO may not deny coverage, or reduce the amount of coverage. The HMO may require prior authorization in order to manage the additional costs associated with utilizing non-participating providers.

Alternatively, M issouri law allows H MOs to furnish p roof of accr editation t hrough a n ationally r ecognized managed car e accrediting body to meet access requirements. An accredited HMO is deemed to have an adequate network and is not required to provide data for analysis. Accredited HMOs are deemed to be 100 percent in compliance with minimum travel standards for access to providers. However, in any case where a member doesn't have adequate access to a participating provider, the HMO must permit members to go to non-participating providers at no greater cost to the member. The HMO may require prior authorization in order to manage the additional costs associated with utilizing non-participating providers. Accreditation does not eliminate the requirement to maintain an adequate network.

Most HMOs selling individual or employer-sponsored coverage are accredited. A ccreditation addresses far more than adequate access to participating providers and is a costly process. Because the cost of becoming accredited is high, some HMOs have chosen not to pursue accreditation.

For Commercial and Medicaid HMO networks:

- A. Access Plan Status Access plans are "approved" when the access score across the entire network (all counties, all provider types) is 90 percent or better, and the average access score in each county in an HMO's approved service area is 90 percent or better. Access plans are "conditionally approved" when the access score across the entire network is 90 percent or better, but the average access score in any county is less than 90 percent. Scores indicate the percentage of enrollees for whom the HMO has met the access standards.
- B. Overall Access Score The average access score across the entire network (all counties, all provider types listed in the law).
- C. **PCP Access Score** The average access score across the entire network for access to primary care providers.
- D. Specialist Access Score The average access score across the entire network for access to all specialists listed in the law.
- E. **Facility Access Score** The average access score across the entire network for access to all medical facilities listed in the law, including hospitals.
- F. **Ancillary Providers Access Score** The average access score across the entire network for access to all ancillary medical providers listed in the law.
- G. Mental Health Facilities Access Score The average score for access to inpatient mental health facilities, residential mental health facilities and outpatient mental health facilities (excluding access to psychiatrists, psychologists and other mental health professionals). Coverage for these services is mandated under Missouri law and is covered by all HMOs. However, in some cases, HMOs struggle to establish an adequate network of these facilities. Particularly in the commercial population, the need for such services may be too low to justify the time and expense to negotiate and contract with providers. It may be more cost-effective to pay for out-of-network access to non-participating providers.

Access to Medical Providers (cont'd)

H. **Chiropractic Providers Access Score** – The average score for access to chiropractic providers. C overage for chiropractic services is mandated by Missouri law. Unlike mental health facilities, use of chiropractors is popular and common, and chiropractic providers tend to be generously distributed in most areas of the state. No HMO should have difficulty in establishing an adequate network.

Commercial HMO Networks Approved Based on Accreditation:

- A. Access Plan Status Same as Commercial/Medicaid, except that HMOs do not submit provider and enrollee data to DIFP for evaluation. Accredited HMOs are assumed to meet the access standards stated in the law.
- B. Accredited by Under M issouri law, a n H MO may provide proof of the following types of a ccreditation in lieu of submitting en rollee and provider data for an alysis by DIFP. Note: Some H MOs are accredited by more than one organization.
 - a. NCQA National Committee for Quality Assurance
 - b. **URAC** American Accreditation H ealthCare C ommission, I nc., f ormerly U tilization Review A ccreditation Commission
- C. Accreditation Type/Level The type and level of accreditation awarded by each accrediting organization:
 - a. NCQA type must be MCO (Managed Care Organization), level must be "accredited" or better
 - b. URAC type must be "Health Plan", level must be "full accreditation"
- D. **Date Accreditation Granted** Date the accrediting organization specifies in the accrediting decision.
- E. **Date Accreditation Expires** Date the accrediting organization specifies in the accrediting decision.

Access to Medical Providers 17

Commercial HMO Networks	Plan Status	Access Score	Access Score	Access Score	Access Score	Providers Access Score	Facilities Access Score	Providers Access Score
Community Health Plan	approved	98%	100%	100%	99%	94%	98%	100%
Coventry Health Care of Kansas, Inc. 15	approved	98%	100%	100%	96%	100%	84%	100%
Cox Health Systems HMO, Inc.	conditionally approved	93%	100%	99%	83%	88%	41%	100%
HealthLink HMO, Inc. dba HealthLink HMO ¹⁵	approved	97%	100%	100%	88%	100%	66%	100%
Mercy Health Plans of Missouri, Inc.	conditionally approved	98%	100%	99%	98%	94%	95%	100%
Medicaid MC+ HMO Networks								
Alliance For Community Health, LLC dba Molina Healthcare of Missouri - Central Region	conditionally approved 16	98%	100%	100%	94%	100%	97%	_
Alliance For Community Health, LLC dba Molina Healthcare of Missouri - Eastern Region	approved	100%	100%	100%	100%	100%	99%	=
Alliance For Community Health, LLC dba Molina Healthcare of Missouri - Western Region	approved	98%	99%	100%	92%	100%	78%	_
Blue-Advantage Plus of Kansas City, Inc. dba Blue-Advantage Plus	approved	97%	100%	99%	91%	96%	100%	_
Children's Mercy's Family Health Partners, Inc.	approved	100%	100%	100%	100%	98%	100%	_
Harmony Health Plan of Illinois, Inc. dba Harmony Health Plan of Missouri	approved	99%	100%	97%	99%	99%	95%	=
Healthcare USA of Missouri, LLC - Central Region	approved	100%	100%	100%	99%	100%	99%	=
Healthcare USA of Missouri, LLC - Eastern Region	approved	100%	100%	99%	100%	100%	99%	=
Healthcare USA of Missouri, LLC - Western Region	approved	100%	100%	100%	99%	100%	91%	=
Missouri Care, Inc.	approved	100%	100%	99%	100%	100%	100%	
	A	1	3		C		D	E
Commercial HMO Networks Approved Based on Accreditation	Access Plan Status	Accred	lited by		Accredita Type/Le		Date Accreditation Granted	Date Accreditation Expires
Aetna Health, Inc.	approved	NC	QA	Commercial	HMO/POS (Combined/Excellent	4/11/2008	4/11/2011
CIGNA Healthcare of Ohio, Inc. dba CIGNA Healthcare of Kansas/Missouri	approved	NC	QA	Commercial	HMO/POS C	Combined/Excellent	2/27/2007	2/27/2010
CIGNA Healthcare of St. Louis, Inc.	approved	NC	QA	Commercial	HMO/POS C	Combined/Excellent	2/27/2007	2/27/2010
Essence Healthcare, Inc. ²²	approved	Medicare	Advantage	1	Medicare Ad	vantage	3/1/2005	N/A
Good Health HMO, Inc. dba Blue-Care, Inc.	approved	NC	QA	Com	mercial HM	O/Excellent	9/26/2008	9/26/2001
Group Health Plan, Inc.	approved	UR	AC	Health PlanSta	andards ver 5	.0/Full Accreditation	7/1/2007	7/1/2010
HMO Missouri, Inc. dba Anthem Blue Cross & Blue Shield	approved	NCQA		Commercial HMO/POS Combined/Excellent			12/24/2007	12/24/2010
Humana Health Plan, Inc.	approved	NC	QA	Com	mercial HM	O/Excellent	12/15/2006	12/15/2009
UnitedHealthcare of the Midwest, Inc.	approved	NC	QA	Commercial	HMO/POS C	Combined/Excellent	1/20/2006	1/20/2009

В

A

Access

 \mathbf{C}

D

Overall PCP Specialist Facility

 \mathbf{E}

F

Ancillary

G

Mental Health Chiropractic

Η

Health Maintenance Organization Profiles

For all companies, the following items were submitted to DIFP as part of the 2009 annual financial statement (unless otherwise noted):

- contact information
- holding company
- domicile
- names of officers and directors

- plan-wide enrollment
- % of Missouri business
- incorporated and admitted to Missouri

Missouri enrollment data for all companies were submitted to DIFP as part of the 2009 annual managed care supplemental report except plan-wide enrollment. Plan-wide enrollment is taken from the HMOs' annual financial statement. The annual financial statements are prepared using incurred but not reported (IBNR) projections, while the managed care supplemental filing is prepared using actual claims-based data. Therefore, some variances may occur.

Cost and u tilization data are depicted, in the form of bar charts to protect proprietary information. These charts reflect the company's average utilization and costs in comparison to state-wide product averages. The y-axis of every bar chart is fixed in a manner that indicates the approximate value of the highest HMO reported expenses. Data for total costs, drug costs, mental health costs and emergency room costs are depicted. Trend data for these services, as well as additional service categories, correlates to pages 33 through 41 of this report.

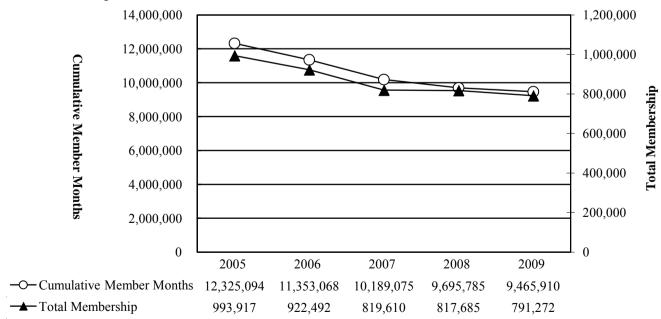
In addition to raw enrollment and cost data, demographic data on enrollment and costs is also provided. While variations exist from plan to plan, the data indicate that infant boys, and women of child-bearing age, use health care services to a greater degree than o ther demographic cat egories. In addition, enrollees in Medicare Advantage Plans exhibit the highest rate of service utilization.

2009 Missouri Enrollment Demographics Totals ⁵

Average Membership

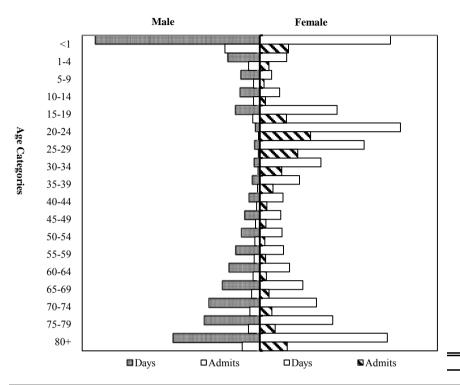
					□Male	□ Female		
Age	Mal		Fema			2000000	<1	
<1	15,648	4%	14,710	3%			01-04	
01-04	52,053	15%	49,836	12%				
05-09	54,856	16%	52,662	12%		**************************************	05-09	
10-14	47,313	14%	46,050	11%			10-14	
15-19	37,445	11%	41,258	10%			15-19	
20-24	9,271	3%	25,436	6%		9595959595	20-24	
25-29	9,203	3%	23,762	6%			25-29	Categories
30-34	10,165	3%	19,521	5%		42444444444444444444444444444444444444		gor
35-39	11,181	3%	17,505	4%			30-34	teg
40-44	11,389	3%	15,113	4%			35-39	
45-49	12,681	4%	15,818	4%		92000000	40-44	ge
50-54	12,288	4%	15,088	4%			45-49	\blacktriangleleft
55-59	11,179	3%	13,443	3%		8888888	50-54	
60-64	10,295	3%	12,377	3%		955555	55-59	
65-69	11,807	3%	15,009	4%			60-64	
70-74	11,450	3%	15,018	4%				
75-79	10,776	3%	14,563	3%			65-69	
80 +	10,064	3%	17,511	4%		2555555	70-74	
						*******	75-79	
Total	349,063	100%	424,680	100%			80 +	
						•	•	
U	Age of En		=			ercentage of Female Enrollees = 54.9%		
	Commercia					fissouri Commercial Plans 52.4%		
Missouri	Medicare ²				73.6 M	Sissouri Medicare ² 58.6%		
Missouri	Medicaid				11.4 M	fissouri Medicaid 55.5%		

Missouri Membership Trends



2009 Missouri Hospital and Ambulatory Utilization Totals⁵

General Hospital/Acute Care Facility Utilization by Age and Gender



Total

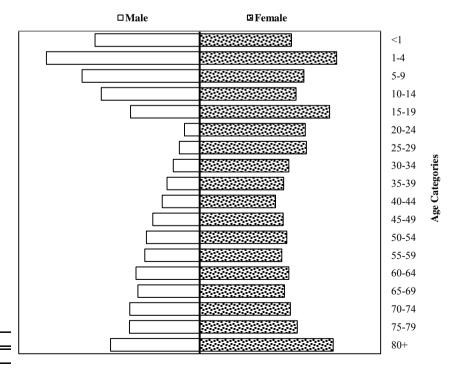
	Ma	ale	Fen	ıale
Age	Days	Admits	Days	Admits
<1	41,508	8,849	33,097	7,283
1-4	8,173	2,842	6,824	2,302
5-9	4,966	1,597	3,007	1,078
10-14	5,159	1,583	5,018	1,420
15-19	6,327	1,781	19,575	6,756
20-24	1,260	320	35,623	12,857
25-29	1,457	381	26,421	9,608
30-34	1,585	460	15,481	5,566
35-39	2,055	581	10,056	3,354
40-44	2,870	805	5,875	1,802
45-49	3,928	1,081	5,309	1,533
50-54	4,819	1,249	5,634	1,284
55-59	6,255	1,421	6,016	1,488
60-64	7,887	1,691	7,545	1,657
65-69	9,604	2,063	10,908	2,335
70-74	12,931	2,528	14,365	3,076
75-79	14,199	2,898	18,500	3,876
80+	21,961	4,477	32,319	6,960
Subtotal	156,944	36,607	261,573	74,235

110,842

Ambulatory Utilization by Age and Gender

Enco	unters:	
Male	Female	Age
173,633	152,243	<1
254,186	227,100	1-4
195,055	172,798	5-9
163,252	159,820	10-14
114,675	215,369	15-19
25,278	175,022	20-24
33,788	177,013	25-29
43,755	147,773	30-34
54,063	139,242	35-39
61,996	125,642	40-44
77,700	138,391	45-49
88,375	144,340	50-54
91,040	136,023	55-59
105,493	147,957	60-64
102,340	140,501	65-69
116,083	150,480	70-74
116,593	161,978	75-79
147,874	221,403	80+
	•	_
1,965,179	2,933,095	Subtotal

4,898,274



Total

418,517

Holding Company:

Aetna, Inc.

Main Administrative Office Mailing Address:

980 Jolly Road Blue Bell, PA 19422-1904 (800) 872-3862

Incorporated: May 7, 1981

Admitted to Missouri: February 11, 2010

Accreditation/Expiration Date: NCQA / April 11, 2011

State of Domicile: Pennsylvania

% of Missouri Business: 0.7%

Tax Status: For Profit

2009 Missouri Enrollment:

Total Missouri member months for the year:

81,310

Missouri members at the end of the year:

5,438

2009 Plan Wide Enrollment:

Total Plan Wide member months for the year:

11,210,869

Plan Wide members at the end of the year:

919,024

2009 Year-End Officers:

President: Robert John Franzoi, Jr. Secretary: Edward Chung-I Lee

Chief Financial Officer: Alicia Helen Bolton

Chief Medical Officer: Burton Fred Vanderlann, M.D.

Other Officers: 2009 Year-End Directors:

Gregory Stephen Martino Gerard Vincent Carey
Elaine Rose Cofrancesco John Patrick Elliott

Dawn Marie Schoen

Missouri Counties in Service Area:

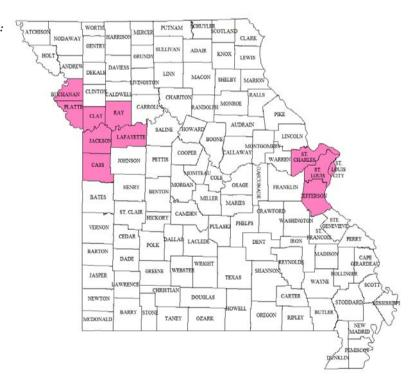
Buchanan, Cass, Clay, Jackson, Jefferson, Lafayette, Platte, Ray, St. Charles, St. Louis City, St. Louis County

Kansas Counties in Service Area:

Atchison, Douglas, Franklin, Johnson, Leavenworth, Miami, Shawnee, Wyandotte

Illinois Counties in Service Area:

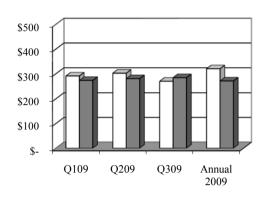
None



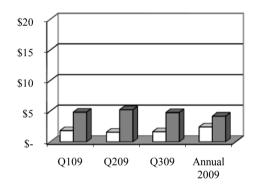
- Commercial Product

Missouri Costs Comparison 19

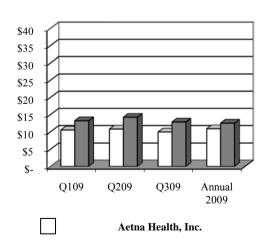
Total Per Member Per Month (PMPM) Costs



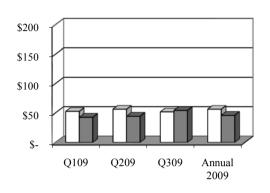
Mental Health PMPM Costs



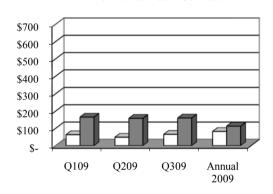
Emergency Room PMPM Costs



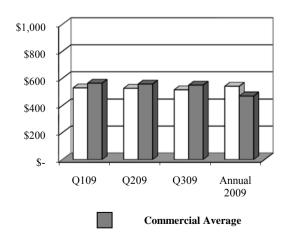
Prescription Drug PMPM Costs



Average Cost per Encounter for Mental Health Services



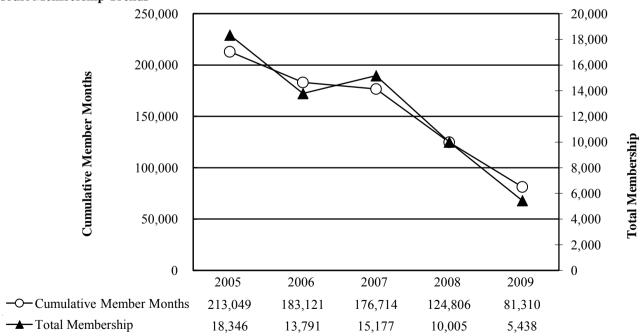
Average Cost per Encounter for Emergency Room Services



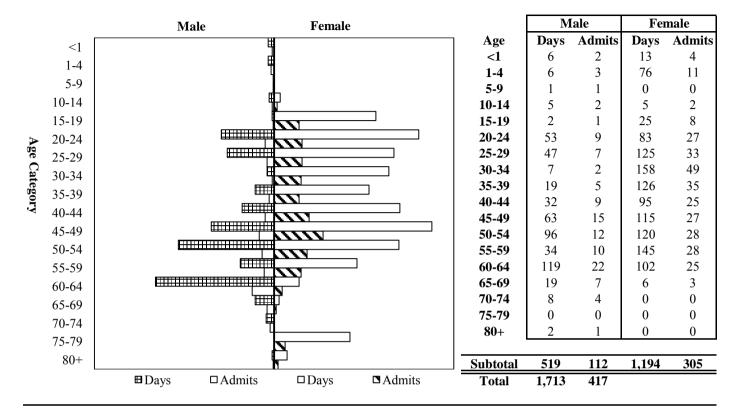
Average Membership

Age	Ma	ıle	Fem	ale	□Male		
<1	35	1%	38	1%		<1	
01-04	151	5%	155	4%	900000000	01-04	
05-09	238	8%	212	6%		05-09	
10-14	233	8%	216	6%		10-14	
15-19	225	7%	216	6%	200000000000000000000000000000000000000	15-19	
20-24	173	6%	247	7%		20-24	7.0
25-29	187	6%	289	8%		25-29	Categories
30-34	250	8%	298	8%			60
35-39	243	8%	353	9%	500000000000000000000000000000000000000	30-34	ate
40-44	254	8%	340	9%		35-39	$\mathcal{C}_{\mathcal{C}}$
45-49	311	10%	381	10%		40-44	Age
50-54	271	9%	345	9%		45-49	4
55-59	225	7%	329	9%		50-54	
60-64	189	6%	238	6%		55-59	
65-69	49	2%	43	1%	500000000000000000000000000000000000000	60-64	
70-74	20	1%	11	0%		65-69	
75-79	3	0%	7	0%	<u> </u>		
80 +	5	0%	2	0%	∟ ₽	70-74	
	2.0.0	1000/	2 - 2 2	1000/	<u> </u>	75-79	
Total	3,062	100%	3,720	100%	<u> </u>	80 +	
Average	Ago of I	Turolloog	_		34.8 Percentage of Female Enrollees = 54.9%		
Missouri	U				34.8 Missouri Commercial Plans 54.9%		
Missouri					n/a Missouri Medicare n/a		
Missouri					n/a Missouri Medicaid n/a		
IVIISSOUII	ivieuicale	ı			n/a iviissoun ivicuicaiu n/a		

Missouri Membership Trends



General Hospital/Acute Care Facility Utilization by Age and Gender



Ambulatory Utilization by Age and Gender

Encou	unters:]	□Male		
Male	Female	Age		<1	
258	311	<1	 _	_	
692	588	1-4		1-4	
851	704	5-9		5-9	
744	952	10-14		10-14	
703	1,274	15-19		15-19	
723	1,677	20-24		20-24	
1,077	2,415	25-29		25-29	
1,167	2,820	30-34			
1,213	3,098	35-39		30-34	
1,177	3,817	40-44		35-39	ory
2,197	4,535	45-49		40-44	Category
2,142	5,462	50-54		45-49	$C_{\mathbf{z}}$
2,265	5,794	55-59		50-54	Age
2,157	4,256	60-64		55-59	\blacksquare
1,016	767	65-69			
274	159	70-74		60-64	
95	96	75-79		65-69	
42	43	80+		70-74	
-				75-79	
18,793	38,768	Subtotal	T I	80+	
	57,561	Total		001	

Alliance For Community Health, LLC dba Molina Healthcare of Missouri

Holding Company:

Molina Healthcare, Inc.

Main Administrative Office Mailing Address:

12400 Olive Blvd. Suite 100 St. Louis MO 63141 (314) 819-5300

Incorporated: August 16, 1996

Admitted to Missouri: August 16, 1996

Accreditation/Expiration Date: N/A

State of Domicile: Missouri

% of Missouri Business: 100.0%

Tax Status: For Profit

2009 Missouri Enrollment:

Total Missouri member months for the year:

932,035

Missouri members at the end of the year:

78,639

2009Plan Wide Enrollment:

Total Plan Wide member months for the year:

927,363

Plan Wide members at the end of the year:

77,864

2009 Year-End Officers:

President: Joanne Volovar Secretary: Mark Andrews

Chief Financial Officer: Edward Oswald Chief Medical Officer: Robert Profumo, M.D.

Other Officers: 2009 Year-End Directors:

Joanne Volovar George S Goldstein

Missouri Counties in Service Area:

Adair, Audrain, Barry, Bates, Benton, Boone, Butler, Caldwell, Callaway, Camden, Carroll, Carter, Cass, Cedar, Chariton, Christian, Clay, Clinton, Cole, Cooper, Crawford, Dade, Dallas, Daviess, DeKalb, Dent, Douglas, Franklin, Gasconade, Gentry, Greene, Grundy, Harrison, Henry, Hickory, Howard, Iron, Jackson, Jefferson, Johnson, Knox, Laclede, Lafayette, Lawrence, Lincoln, Linn, Livingston, Macon, Madison, Maries, Marion, McDonald, Mercer, Miller, Moniteau, Monroe, Montgomery, Morgan, Newton, Osage, Perry, Pettis, Phelps, Pike, Platte, Polk, Pulaski, Putnam, Ralls, Randolph, Ray, Reynolds, Saline, Schuyler, Shannon, Shelby, St. Charles, St. Clair, St. Francois, St. Louis City, St. Louis County, Ste. Genevieve, Stone, Sullivan, Vernon, Warren, Washington, Wayne, Webster, Wright

Kansas Counties in Service Area:

None

Illinois Counties in Service Area:

None

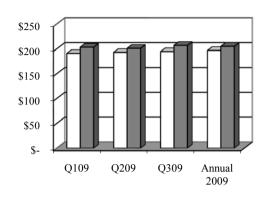


Alliance For Community Health, LLC dba Molina Healthcare of Missouri

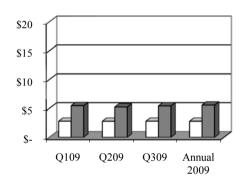
- Medicaid Product

Missouri Costs Comparison 19

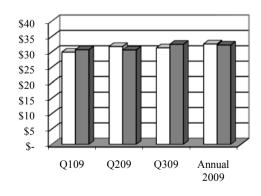
Total Per Member Per Month (PMPM) Costs



Mental Health PMPM Costs

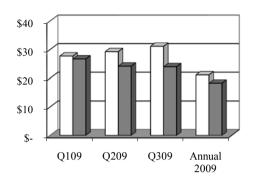


Emergency Room PMPM Costs

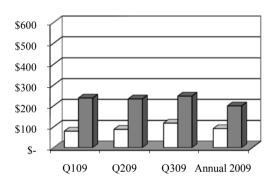


Alliance For Community Health, LLC dba Molina Healthcare of Missouri

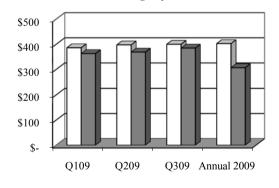
Prescription Drug PMPM Costs



Average Cost per Encounter for Mental Health Services



Average Cost per Encounter for Emergency Room Services



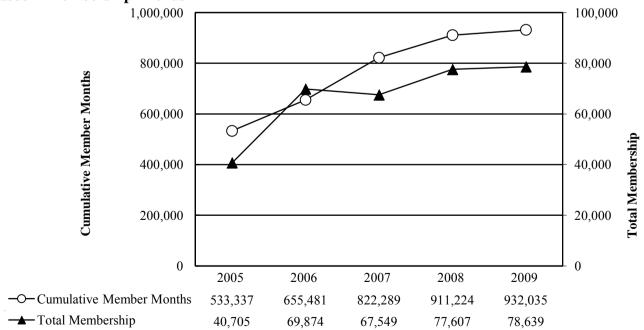
Medicaid Average

Alliance For Community Health, LLC dba Molina Healthcare of Missouri

Average Membership

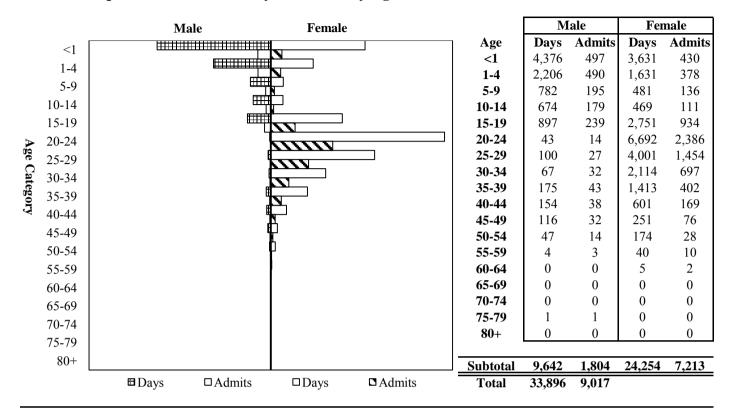
					□Male □ Female				
Age	Ma	le	Fema	ale	ingerencies a				
<1	3,003	9%	2,847	7%		<1			
01-04	8,929	26%	8,553	20%		01-04			
05-09	8,499	25%	8,189	19%		05-09			
10-14	7,027	20%	6,799	16%		10-14			
15-19	5,211	15%	6,149	14%		15-19			
20-24	287	1%	3,581	8%		20-24			
25-29	385	1%	2,768	6%		25-29			
30-34	353	1%	1,870	4%	□ 888883	30-34			
35-39	306	1%	1,229	3%	[388]	35-39			
40-44	234	1%	682	2%	-				
45-49	162	0%	357	1%		40-44			
50-54	76	0%	116	0%	<u> </u>	45-49			
55-59	20	0%	25	0%	<u>Q</u>	50-54			
60-64	7	0%	5	0%	Ł	55-59			
65-69	0	0%	0	0%	•	60-64			
70-74	0	0%	0	0%	-	65-69			
75-79	0	0%	1	0%	<u> </u>	70-74			
80 +	0	0%	0	0%	ţ.	75-79			
					į:	80 +			
Total	34,499	100%	43,171	100%	L				
Average	Age of I	Enrollees	s =		11.4 Percentage of Female Enrollees =	55.6%			
Missouri	Commerc	cial Plans	3		n/a Missouri Commercial Plans	n/a			
Missouri	Medicare				Missouri Medicare			n/a Missouri Medicare	n/a
Missouri	Medicaid	l			11.4 Missouri Medicaid	55.6%			

Missouri Membership Trends



Alliance for Community Health, LLC dba Molina Healthcare of Missouri

General Hospital/Acute Care Facility Utilization by Age and Gender



Ambulatory Utilization by Age and Gender

Enco	unters]	□Male		
Male	Female	Age		<1	
31,457	27,490	<1	9/9/9/9/9/9/9/9/9/9/9/9/9/9/9/9/9/9/9/	1-4	
48,380	41,448	1-4			
32,910	27,378	5-9		5-9	
25,752	23,430	10-14		10-14	
17,319	40,470	15-19		15-19	
814	37,530	20-24	<u> </u>	20-24	
1,414	27,120	25-29		25-29	
1,646	16,511	30-34	- Lengtheren		
1,626	10,357	35-39		30-34	ıry
1,496	5,954	40-44		35-39	ga
1,163	3,179	45-49		40-44	Category
646	1,022	50-54		45-49	e.
173	223	55-59		50-54	Age
58	80	60-64	¥		
6	0	65-69		55-59	
0	0	70-74		60-64	
0	0	75-79		65-69	
0	0	80+		70-74	
				75-79	
164,860	262,192	Subtotal		80+	
427,052		Total		٦ ٽٽ	

Holding Company:

Blue Cross and Blue Shield of Kansas City

Main Administrative Office Mailing Address:

2301 Main Street

Kansas City MO 64108-2428

(816) 395-2222

Incorporated: April 18, 2005

Admitted to Missouri: June 30, 2005

Accreditation/Expiration Date: N/A

State of Domicile: Missouri

% of Missouri Business: 100.0%

Tax Status: For Profit

Missouri Counties in Service Area:

Cass, Clay, Henry, Jackson, Johnson, Lafayette, Platte, Ray, St. Clair

2009 Missouri Enrollment:

Total Missouri member months for the year:

352,576

Missouri members at the end of the year:

31,055

2009 Plan Wide Enrollment:

Total Plan Wide member months for the year:

351,784

Plan Wide members at the end of the year:

30,977

2009 Year-End Officers:

President: David Russell Gentile Secretary: Charles Brent Bertram

Chief Financial Officer: Marilyn Tromans

Chief Medical Officer: Dr. Blake Williamson

Other Officers: 2009 Year-End Directors:

John W. Kennedy John Willard Kennedy Peter K. Yelorda Salvatore S. Nigro

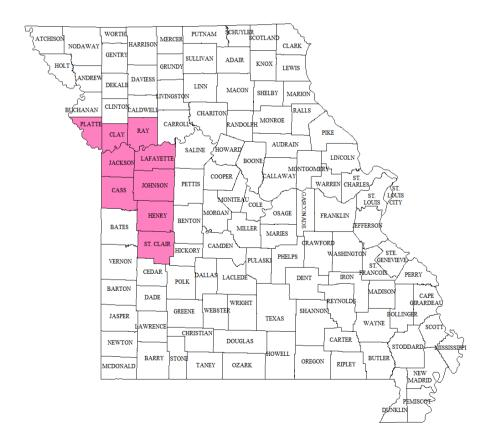
Roger L. Foreman

Kansas Counties in Service Area:

None

Illinois Counties in Service Area:

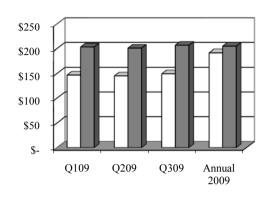
None



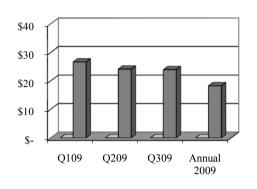
- Medicaid Product

Missouri Costs Comparison 19

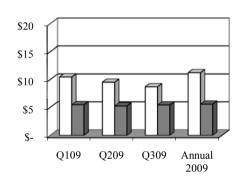
Total Per Member Per Month (PMPM) Costs



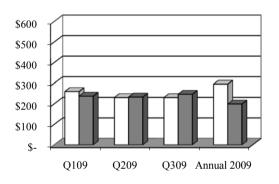
Prescription Drug PMPM Costs



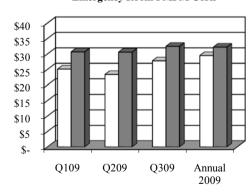
Mental Health PMPM Costs



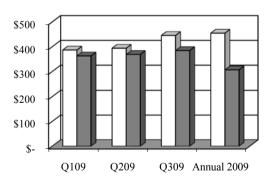
Average Cost per Encounter for Mental Health Services



Emergency Room PMPM Costs



Average Cost per Encounter for Emergency Room Services



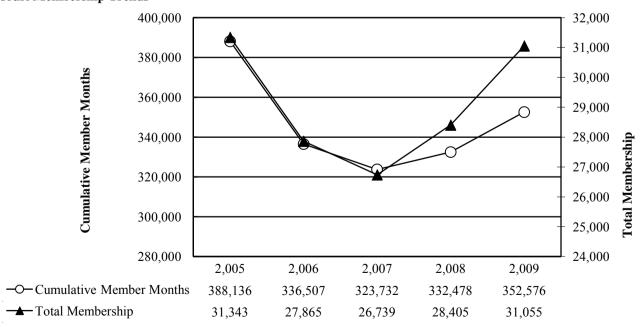
Blue-Advantage Plus of Kansas City, Inc. dba Blue-Advantage Plus

Medicaid Average

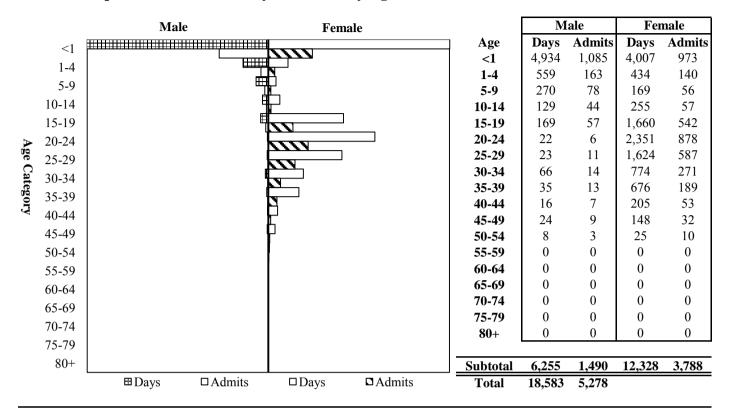
Average Membership

Age	Male Female		ale	C	□Male	□ Female				
<1	1,057	8%	1,034	6%					<1	
01-04	3,425	27%	3,229	19%				2223	01-04	
05-09	3,254	26%	3,212	19%				((((()	05-09	
10-14	2,571	20%	2,542	15%					10-14	
15-19	1,802	14%	2,211	13%					15-19	
20-24	85	1%	1,339	8%	_	Г			20-24	S
25-29	138	1%	1,189	7%			<u> </u>			ategories
30-34	125	1%	801	5%		<u>_</u>			25-29	80
35-39	120	1%	560	3%		L			30-34	ate
40-44	73	1%	261	2%		_	2000.		35-39	ű
45-49	57	0%	121	1%		[225		40-44	Age
50-54	24	0%	54	0%		[45-49	7
55-59	15	0%	12	0%					50-54	
60-64	4	0%	3	0%		'	-		55-59	
65-69	0	0%	0	0%			-		60-64	
70-74	0	0%	0	0%			<u> </u>			
75-79	0	0%	1	0%			<u>-</u>		65-69	
80 +	0	0%	0	0%			-		70-74	
-							-		75-79	
Total	12,750	100%	16,569	100%					80 +	
Average	0				11.6	_	Female Enrollees =	56.5%		
Missouri			5		n/a	Missouri Com		n/a		
Missouri					n/a	Missouri Med		n/a		
Missouri	Medicaid	[11.6	Missouri Med	icaid	56.5%		

Missouri Membership Trends



General Hospital/Acute Care Facility Utilization by Age and Gender



Ambulatory Utilization by Age and Gender

Encou	ınters:	1	□Male		
Male	Female	Age	300000000000000000000000000000000000000	<1	
9,415	8,860	<1		1-4	
14,072	12,748	1-4	***************************************		
9,268	8,709	5-9		5-9	
7,439	7,014	10-14		10-14	
4,178	9,349	15-19		15-19	
121	6,452	20-24	2555555555	20-24	
267	5,940	25-29		25-29	
263	3,982	30-34	4 le		
351	3,286	35-39		30-34	ľ
342	1,332	40-44		35-39	ga
208	596	45-49		40-44	Category
142	263	50-54		45-49	ge (
65	70	55-59	i i	50-54	Ą
10	15	60-64			
0	1	65-69		55-59	
0	0	70-74		60-64	
0	3	75-79		65-69	
0	0	80+		70-74	
	•			75-79	
46,141	68,620	Subtotal		80+	
114,761		Total] 801	

Holding Company:

The Children's Mercy Hospital

Main Administrative Office Mailing Address:

2420 Pershing Road, Garden Level, Suite G10

Kansas City MO 64108

(816) 559-9400

Incorporated:

2009 Missouri Enrollment:

Total Missouri member months for the year:

624,225

Missouri members at the end of the year:

54,786

2009 Plan Wide Enrollment:

Total Plan Wide member months for the year:

1,989,583

Plan Wide members at the end of the year:

175,312

Admitted to Missouri: 2009 Year-End Officers: May 6, 1996

March 26, 1996

President: Bob Finuf N/A

Secretary: N/A

Chief Financial Officer: Suzie Dunaway State of Domicile: Missouri Chief Medical Officer: Ma'ata Touslee

% of Missouri Business: 49.0% Other Officers: 2009 Year-End Directors:

> Bob Clark Robert Leo Welling

Tax Status: Not For Profit Mark Van Blaricum Jo Werner Stueve

Missouri Counties in Service Area:

Accreditation/Expiration Date:

Andrew, Atchison, Bates, Buchanan, Caldwell, Carroll, Cass, Cedar, Clay, Clinton, Daviess, DeKalb, Gentry, Grundy, Harrison, Henry, Holt, Jackson, Johnson, Lafayette, Livingston, Mercer, Nodaway, Platte, Polk, Ray, St. Clair, Vernon, Worth

Kansas Counties in Service Area:

Allen, Anderson, Atchison, Barber, Barton, Bourbon, Brown, Butler, Chase, Chatauqua, Cherokee, Clay, Cloud, Coffey, Comanche, Cowley, Crawford, Dickinson, Doniphan, Douglas, Edwards, Elk, Ellis, Ellsworth, Franklin, Geary, Greenwood, Harper, Harvey, Jackson, Jefferson, Jewell, Johnson, Kingman, Kiowa, Labette, Leavenworth, Lincoln, Linn, Lyon, Marion, Marshall, McPherson, Miami, Mitchell, Montgomery, Morris, Nemaha, Neosho, Osage, Osborne, Ottawa, Pawnee, Phillips, Pottawatomie, Pratt, Reno, Republic, Rice, Riley, Rooks, Rush, Russell, Saline, Sedgwick, Shawnee, Smith, Stafford, Sumner, Wabaunsee, Washington, Wilson, Woodson, Wvandotte

Illinois Counties in Service Area:

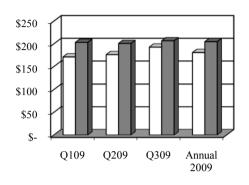
None



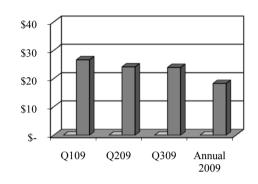
- Medicaid Product

Missouri Costs Comparison 19

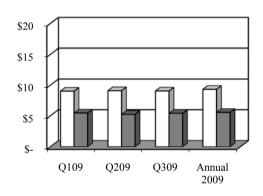
Total Per Member Per Month (PMPM) Costs



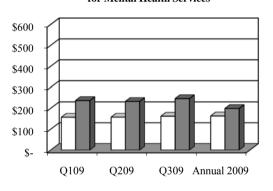
Prescription Drug PMPM Costs



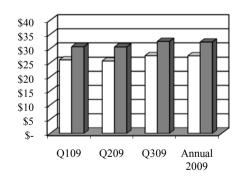
Mental Health PMPM Costs



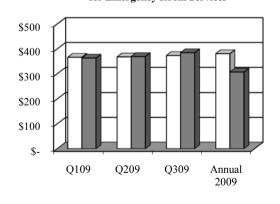
Average Cost per Encounter for Mental Health Services

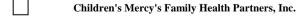


Emergency Room PMPM Costs



Average Cost per Encounter for Emergency Room Services



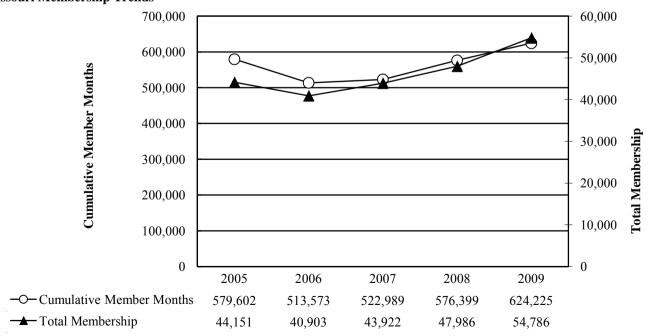




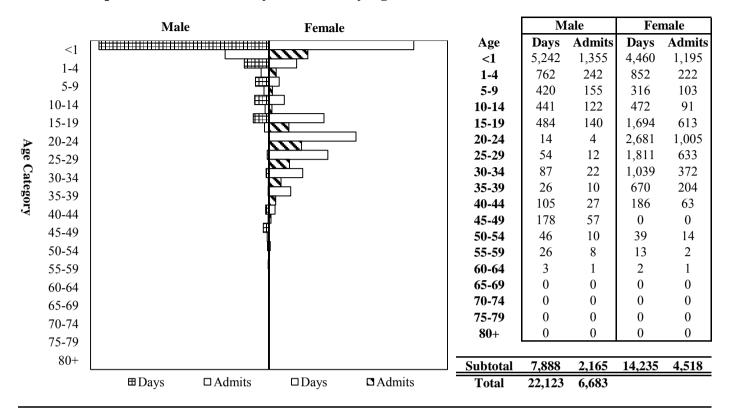
Average Membership

					□Male	□ Female			
Age	Ma	ıle	Fema	ale					
<1	1,767	7%	1,646	6%	L	600000		<1	
01-04	6,593	26%	6,387	22%				01-04	
05-09	6,999	28%	6,670	23%				05-09	
10-14	5,322	21%	5,334	18%			3	10-14	
15-19	3,623	14%	3,789	13%		RECERCIONAL		15-19	
20-24	149	1%	1,701	6%		E-999999		20-24	
25-29	199	1%	1,578	5%		5555555 5555555		25-29	ies
30-34	185	1%	1,086	4%				30-34	Categories
35-39	183	1%	749	3%		-			ıteg
40-44	122	0%	355	1%				35-39	$\ddot{\mathbb{C}}$
45-49	79	0%	195	1%		(2) (2)		40-44	Age
50-54	46	0%	72	0%		4		45-49	\blacktriangleleft
55-59	15	0%	18	0%		<u>B</u>		50-54	
60-64	2	0%	7	0%		F		55-59	
65-69	0	0%	0	0%		Ē		60-64	
70-74	0	0%	0	0%		<u>F</u>		65-69	
75-79	0	0%	0	0%		ŀ		70-74	
80 +	0	0%	0	0%		-			
						<u> </u>		75-79	
Total	25,283	100%	29,587	100%				80 +	
Average	Age of I	Enrollees	s =		10.6 Perce	ntage of Female Enrollees =	53.9%		
	Commerc		5			ouri Commercial Plans	n/a		
Missouri	Medicare	•			n/a Misso	Missouri Medicare n/a			
Missouri Medicaid		10.6 Misso	10.6 Missouri Medicaid 53						

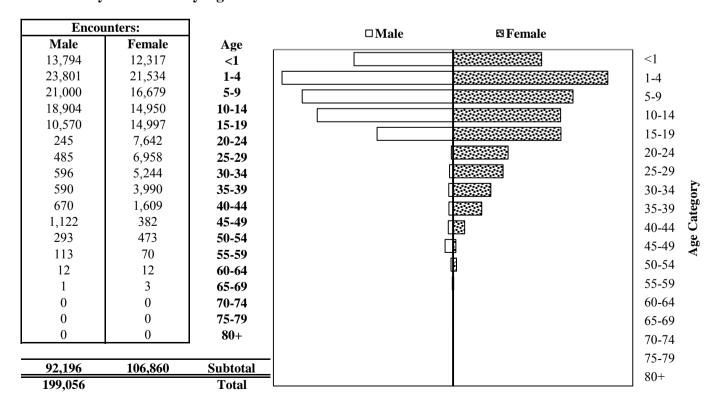
Missouri Membership Trends



General Hospital/Acute Care Facility Utilization by Age and Gender



Ambulatory Utilization by Age and Gender



Holding Company:

CIGNA Corporation

Main Administrative Office Mailing Address:

440 Polaris Parkway, #300 Columbus OH 43082 (614)-889-4300

Incorporated: August 16, 1985

Admitted to Missouri: January 9, 1996

Accreditation/Expiration Date: NCQA / February 27, 2010

State of Domicile: Ohio

% of Missouri Business: 79.9%

Tax Status: For Profit 2009 Missouri Enrollment:

Total Missouri member months for the year:

8,908

Missouri members at the end of the year:

746

2009 Plan Wide Enrollment:

Total Plan Wide member months for the year:

18,011

Plan Wide members at the end of the year:

1,455

2009 Year-End Officers:

President: Vincent John Sobocinski Jr. Secretary: Shermona SueAnn Mapp

Chief Financial Officer: Scott Ronald Lambert Chief Medical Officer: Jordan H. Ginsburg, M.D.

Other Officers: 2009 Year-End Directors:

Mark Eugene Wiest Aslam Mohammad Khan, M.D., M.M.

Vincent Lewis Schenckengast David Goldberg

David Goldberg

Missouri Counties in Service Area:

Andrew, Barry, Buchanan, Cass, Christian, Clay, Clinton, DeKalb, Greene, Jackson, Jasper, Lafayette, Lawrence, Newton, Platte, Polk, Ray, Webster

Kansas Counties in Service Area:

Douglas, Franklin, Jackson, Jefferson, Johnson, Leavenworth, Miami, Osage, Shawnee, Wyandotte

Illinois Counties in Service Area:

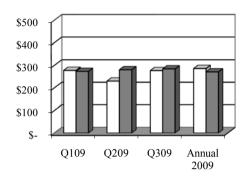
None



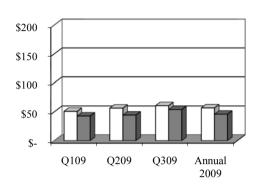
- Commercial Product

Missouri Costs Comparison 19

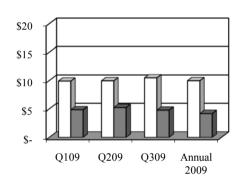
Total Per Member Per Month (PMPM) Costs



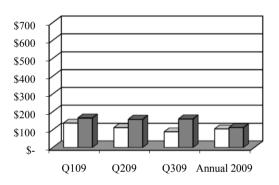
Prescription Drug PMPM Costs



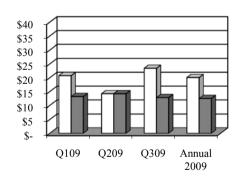
Mental Health PMPM Costs



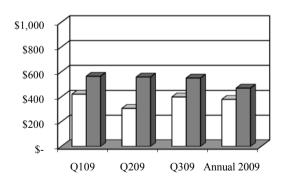
Average Cost per Encounter for Mental Health Services



Emergency Room PMPM Costs



Average Cost per Encounter for Emergency Room Services



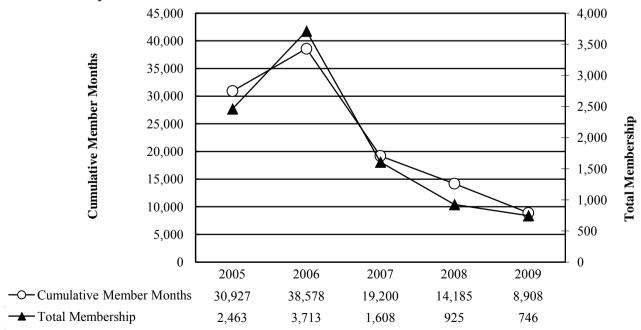
CIGNA Healthcare of Ohio, Inc. dba CIGNA of Kansas/Missouri

Commercial Average

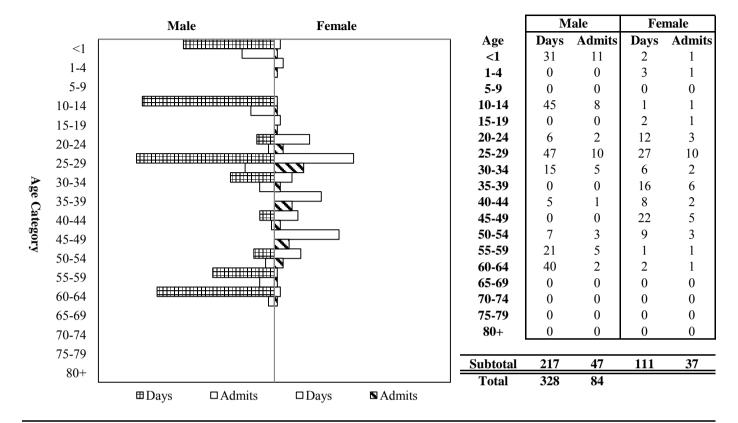
Average Membership

Age	Ma	ıle	Fem	ale		□Male	■ Female			
<1	11	3%	8	2%			22222 22222		<1	
01-04	43	11%	38	11%					01-04	
05-09	37	10%	32	9%					05-09	
10-14	30	8%	37	10%				33	10-14	
15-19	23	6%	26	7%			200000000000000000000000000000000000000	_	15-19	
20-24	39	10%	42	12%				2222	20-24	
25-29	40	10%	37	10%				77) 77)	25-29	rie
30-34	40	10%	41	11%				5554 75757777		bn.
35-39	26	7%	31	9%			-	<u> </u>	30-34	ate
40-44	30	8%	18	5%					35-39	4)
45-49	20	5%	17	5%					40-44	<1:
50-54	23	6%	12	3%			2000000000		45-49	
55-59	14	4%	15	4%			20000000		50-54	
60-64	5	1%	4	1%			2000000000		55-59	
65-69	2	1%	1	0%			833		60-64	
70-74	1	0%	1	0%		_			65-69	
75-79	0	0%	0	0%			To the state of th		70-74	
80 +	0	0%	0	0%			¥			
							F		75-79	
Total	384	100%	360	100%					80 +	
Average	U				25.5	o .	of Female Enrollees =	48.4%		
Missouri (5		25.5		ommercial Plans	48.4%		
Missouri 1					n/a	Missouri M		n/a		
Missouri 1	Medicaio	l			n/a	Missouri M	edicaid	n/a		

Missouri Membership Trends



General Hospital/Acute Care Facility Utilization by Age and Gender



Ambulatory Utilization by Age and Gender

Enco	unters:		□Male		
Male	Female	Age		7	
116	72	<1		<1	
221	170	1-4		1-4	
129	87	5-9		5-9	
100	113	10-14		10-14	
82	123	15-19	\$2000000000000000000000000000000000000	15-19	
134	225	20-24		20-24	
143	277	25-29			
140	303	30-34		25-29	ŗ
99	163	35-39		30-34	Category
130	107	40-44		35-39	at
59	112	45-49		40-44) e
139	105	50-54	70000000	45-49	Age
172	133	55-59		50-54	
85	56	60-64		55-59	
29	17	65-69			
3	9	70-74		60-64	
0	0	75-79	□3	65-69	
0	0	80+		70-74	
				75-79	
1,781	2,072	Subtotal		80+	
3,853		Total L		J ~~	

Holding Company:

CIGNA Corporation

Main Administrative Office Mailing Address:

231 S. Bemiston St. Louis MO 63105 (314) 290-7300

Incorporated: May 2, 1985

Admitted to Missouri: September 1, 1993

Accreditation/Expiration Date: NCQA / February 27, 2010

State of Domicile: Missouri

% of Missouri Business: 93.6%

Tax Status: For Profit

Missouri Counties in Service Area:

Franklin, Jefferson, St. Charles, St. Louis City, St. Louis County

2009 Missouri Enrollment:

Total Missouri member months for the year:

4,874

Missouri members at the end of the year:

198

2009 Plan Wide Enrollment:

Total Plan Wide member months for the year:

6,229

Plan Wide members at the end of the year:

250

2009 Year-End Officers:

President: Frank Anthony Monahan Secretary: Shermona SueAnn Mapp

Chief Financial Officer: Scott Ronald Lambert Chief Medical Officer: Jordan H. Ginsburg, M.D.

Other Officers: 2009 Year-End Directors:

Barry Richard McHale Aslam Mohammad Khan, M.D., M.M.

Vincent Lewis Schenckengast David Goldberg

David Goldberg

Kansas Counties in Service Area:

None

Illinois Counties in Service Area:

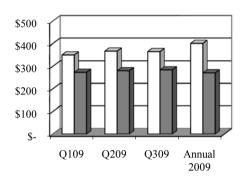
Madison, Monroe, St. Clair



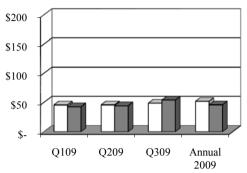
- Commercial Product

Missouri Costs Comparison 19

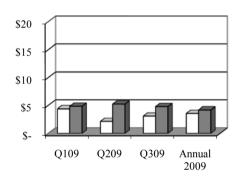
Total Per Member Per Month (PMPM) Costs



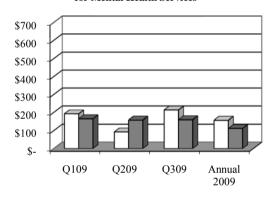
Prescription Drug PMPM Costs



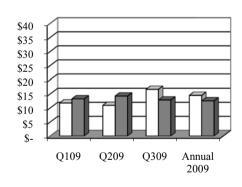
Mental Health PMPM Costs



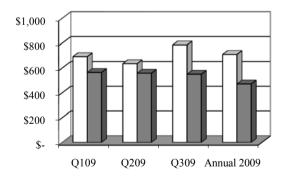
Average Cost per Encounter for Mental Health Services



Emergency Room PMPM Costs



Average Cost per Encounter for Emergency Room Services



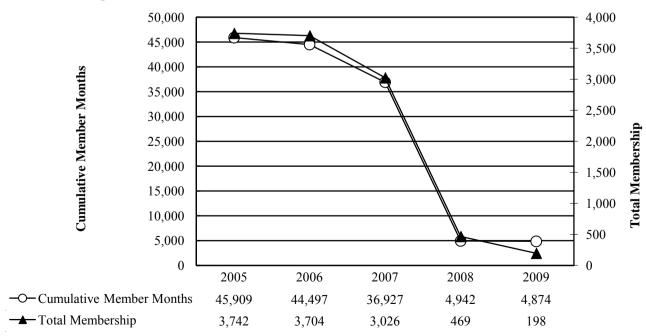
CIGNA Healthcare of St. Louis, Inc.



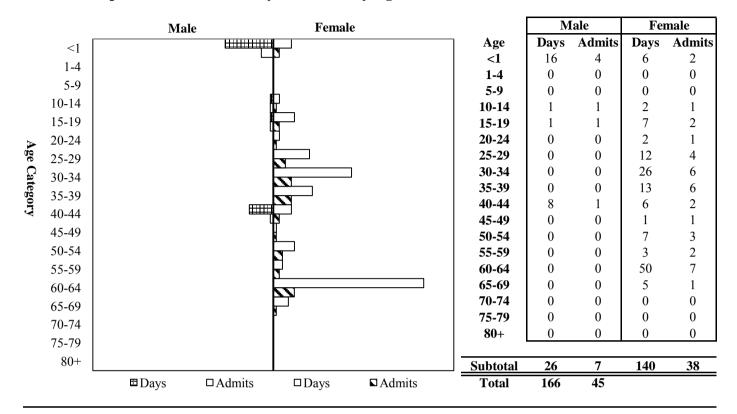
Average Membership

. г				, ,		□Male	■ Female			
Age	Ma		Fema				28		<1	
<1	4	2%	3	1%			10000000000000000000000000000000000000		01-04	
01-04	9	5%	8	4%			100000			
05-09	18	9%	20	9%					05-09	
10-14	26	14%	19	9%					10-14	
15-19	14	7%	15	7%					15-19	
20-24	11	6%	11	5%					20-24	
25-29	7	4%	7	3%			333333		25-29	ies
30-34	13	7%	15	7%			- - - 		30-34	Categories
35-39	13	7%	24	11%						ate
40-44	23	12%	27	12%					35-39	
45-49	25	13%	35	16%				3	40-44	Age
50-54	14	7%	17	8%				010101010101	45-49	⋖
55-59	6	3%	6	3%					50-54	
60-64	5	3%	7	3%					55-59	
65-69	3	2%	2	1%			50000		60-64	
70-74	1	1%	1	0%						
75-79	0	0%	0	0%		L			65-69	
80 +	0	0%	0	0%			L.		70-74	
. L		070		070			t		75-79	
Total	192	100%	217	100%			-		80 +	
Average	Age of I	Enrollees	_	_	31.5	Percentage (of Female Enrollees =	53.1%		
Missouri (0		_		31.5	O .	nmercial Plans	53.1%		
Missouri N					31.3 n/a	Missouri Me		n/a		
Missouri Medicaid		n/a	Missouri Me	dicaid	n/a					

Missouri Membership Trends



General Hospital/Acute Care Facility Utilization by Age and Gender



Ambulatory Utilization by Age and Gender

Enco	unters:]	□Male		
Male	Female	Age		1 .	
57	39	<1		<1	
49	90	1-4		1-4	
83	61	5-9		5-9	
90	59	10-14	WWW.	10-14	
44	59	15-19		15-19	
11	57	20-24		20-24	
9	49	25-29			_
36	94	30-34		25-29	ory
65	92	35-39		30-34	Category
90	150	40-44		35-39	Ca
74	258	45-49	0555555555	40-44	Age
57	180	50-54		45-49	\blacksquare
50	45	55-59		50-54	
25	101	60-64			
20	60	65-69		55-59	
4	18	70-74		60-64	
0	0	75-79		65-69	
0	0	80+		70-74	
====	1 410	9.14.4.1		75-79	
764	1,412	Subtotal		80+	
2,176		Total		7	

Community Health Plan

Holding Company:

Heartland Health

Main Administrative Office Mailing Address:

137 N. Belt

St. Joseph MO 64506 (816) 271-1247

Incorporated: September 8, 1994

Admitted to Missouri: December 29, 1994

Accreditation/Expiration Date: N/A

•

State of Domicile: Missouri

% of Missouri Business: 53.6%

Tax Status: For Profit

2009 Missouri Enrollment:

Total Missouri member months for the year:

57,024

Missouri members at the end of the year:

4,496

2009 Plan Wide Enrollment:

Total Plan Wide member months for the year:

69,074

Plan Wide members at the end of the year:

5,054

2009 Year-End Officers:

President: Samuel Mark Laney, M.D.

Secretary: John Paul Wilson

Chief Financial Officer: John Paul Wilson

Chief Medical Officer: James. J. McMillen, M.D., FACP

Other Officers: 2009 Year-End Directors:

Douglas Martin Brandt Douglas Martin Brandt

Karen Eugenia Dittemore Curtis Andrew Kretzinger

Curtis Andrew Kretzinger

Missouri Counties in Service Area:

Andrew, Atchison, Buchanan, Caldwell, Carroll, Cass, Clay, Clinton, Daviess, DeKalb, Gentry, Grundy, Harrison, Henry, Holt, Jackson, Johnson, Lafayette, Livingston, Mercer, Nodaway, Platte, Putnam, Ray, Saline, Sullivan, Worth

Kansas Counties in Service Area:

Atchison, Brown, Doniphan, Johnson, Leavenworth, Wyandotte

Illinois Counties in Service Area:

None

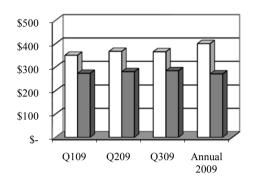


Community Health Plan

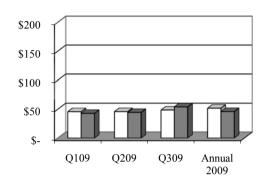
- Commercial Product

Missouri Costs Comparison 19

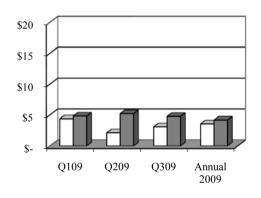
Total Per Member Per Month (PMPM) Costs



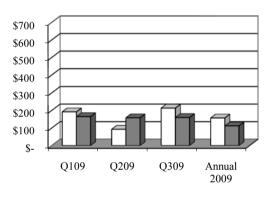
Prescription Drug PMPM Costs



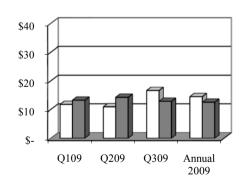
Mental Health PMPM Costs



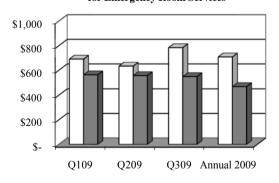
Average Cost per Encounter for Mental Health Services



Emergency Room PMPM Costs



Average Cost per Encounter for Emergency Room Services



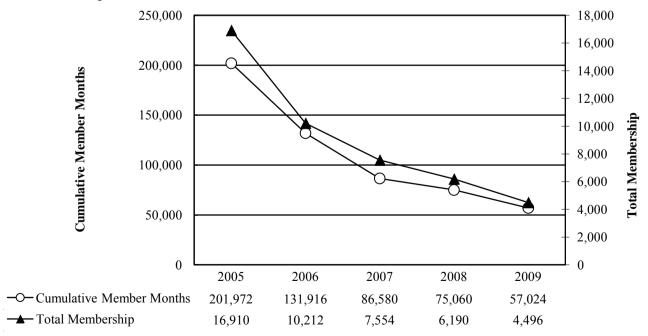
Community Health Plan

Commercial Average

Community Health Plan

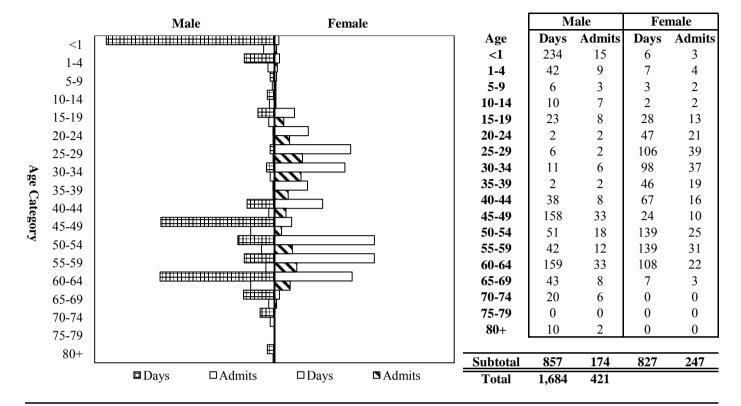
Average Membership

Age	Ma	le	Fem	ale			Male	■ Female			
/Agc <1	31	1%	19	1%				M		<1	
01-04	108	5%	112	5%						01-04	
05-09	165	8%	150	6%						05-09	
10-14	192	9%	183	8%					a	10-14	
15-19	205	9%	192	8%	Г				:: :::::::::::::::::::::::::::::::::::	15-19	
20-24	136	6%	164	7%	_			200000000000000000000000000000000000000	1	20-24	
25-29	132	6%	149	6%						25-29	Categories
30-34	143	7%	165	7%				-			gor
35-39	151	7%	181	8%		<u> </u>		<u>Kalainininininininininininininininininini</u>	_	30-34	ate
40-44	190	9%	242	10%					8	35-39	
45-49	223	10%	263	11%						40-44	Age
50-54	191	9%	219	9%						45-49	⋖
55-59	139	6%	170	7%					700000	50-54	
60-64	95	4%	110	5%						55-59	
65-69	38	2%	44	2%						60-64	
70-74	14	1%	20	1%						65-69	
75-79	6	0%	12	1%						70-74	
80 +	1	0%	1	0%							
								P		75-79	
Total	2,160	100%	2,396	100%				ţ		80 +	
Average	U				33.4		S	e of Female Enrollees =	52.6%		
	Missouri Commercial Plans		33.4			ommercial Plans	52.6%				
Missouri					n/a		Missouri M		n/a		
Missouri	Medicaid	l			n/a		Missouri M	Iedicaid	n/a		



Community Health Plan

General Hospital/Acute Care Facility Utilization by Age and Gender



Enco	unters:		□Male		
Male	Female	Age		1 .	
632	301	<1		<1	
792	592	1-4		1-4	
610	471	5-9		5-9	
561	674	10-14		10-14	
705	1,036	15-19		15-19	
613	1,028	20-24		20-24	
608	1,672	25-29		25-29	
661	1,619	30-34			2
825	1,812	35-39	200000000	30-34	egu
922	2,597	40-44		35-39	at
1,984	2,571	45-49		40-44	Age Category
2,083	3,623	50-54		45-49	¥
2,035	2,767	55-59		50-54	
1,510	2,498	60-64		55-59	
418	283	65-69		60-64	
176	41	70-74			
48	52	75-79		65-69	
22	17	80+	ļ <u> </u>	70-74	
				75-79	
15,205	23,654	Subtotal		80+	
38,859		Total		-	

Holding Company:

Coventry Health Care, Inc.

Main Administrative Office Mailing Address:

8320 Ward Parkway Kansas City MO 64114 (816) 221-8400

Incorporated: January 2, 1976

Admitted to Missouri: March 29, 1996

Accreditation/Expiration Date: N/A¹⁵

State of Domicile: Kansas

% of Missouri Business: 100.0%

Tax Status: For Profit

Tux Status.

2009 Missouri Enrollment:

Total Missouri member months for the year:

346,728

Missouri members at the end of the year:

27,231

2009 Plan Wide Enrollment:

Total Plan Wide member months for the year:

758,210

Plan Wide members at the end of the year:

61,716

2009 Year-End Officers:

President: Michael G. Murphy

Secretary: Shirley Anne Roquemore Smith Chief Financial Officer: Richard G. Kleiner

Chief Medical Officer: Dr. William R. Rooney, M.D.

Other Officers: 2009 Year-End Directors:

Frank DiTirro, M.D. Andrew Lynn Asher John J. Ruhlmann Michael G. Murphy

Jonathan D. Weinberg

Missouri Counties in Service Area:

Andrew, Barton, Bates, Benton, Buchanan, Caldwell, Carroll, Cass, Cedar, Christian, Clay, Clinton, Dade, Dallas, Daviess, DeKalb, Gentry, Greene, Grundy, Harrison, Henry, Hickory, Jackson, Jasper, Johnson, Lafayette, Lawrence, Livingston, Newton, Pettis, Platte, Polk, Ray, Saline, St. Clair, Vernon, Webster

Kansas Counties in Service Area:

Allen, Anderson, Atchison, Bourbon, Brown, Butler, Chase, Chautauqua, Cherokee, Coffey, Cowley, Crawford, Dickinson, Douglas, Elk, Ellis, Ellsworth, Franklin, Geary, Greenwood, Harper, Harvey, Hickory, Jackson, Jefferson, Johnson, Kingman, Labette, Leavenworth, Lincoln, Linn, Lyon, Marion, McPherson, Marshall, Miami, Montgomery, Morris, Neosho, Osage, Ottawa, Pottawatomie, Pratt, Reno, Riley, Russell, Saline, Sedgwick, Shawnee, Sumner, Wabaunsee. Wilson. Woodson. Wvandotte

Illinois Counties in Service Area:

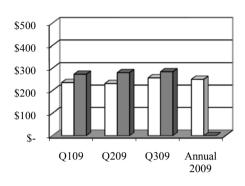
None



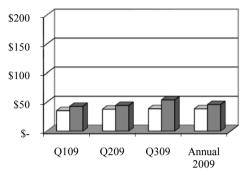
- Commercial Product

Missouri Costs Comparison 19

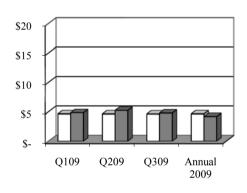
Total Per Member Per Month (PMPM) Costs



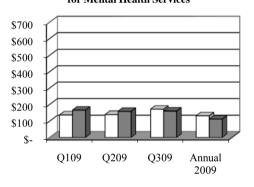
Prescription Drug PMPM Costs



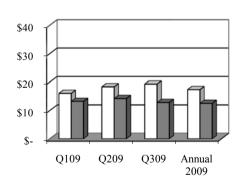
Mental Health PMPM Costs



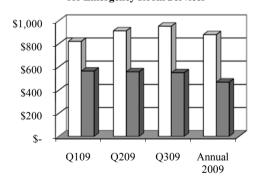
Average Cost per Encounter for Mental Health Services



Emergency Room PMPM Costs



Average Cost per Encounter for Emergency Room Services



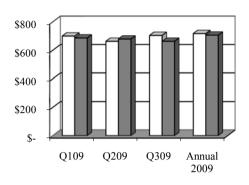
Coventry Health Care of Kansas, Inc.

Commercial Average

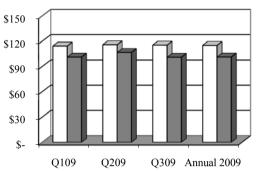
- Medicare Product

Missouri Costs Comparison 19

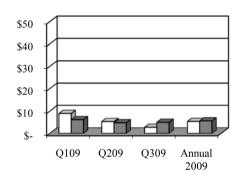
Total Per Member Per Month (PMPM) Costs



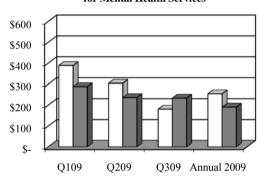
Prescription Drug PMPM Costs



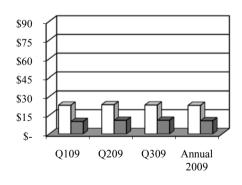
Mental Health PMPM Costs



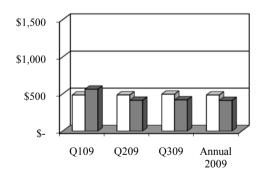
Average Cost per Encounter for Mental Health Services



Emergency Room PMPM Costs



Average Cost per Encounter for Emergency Room Services

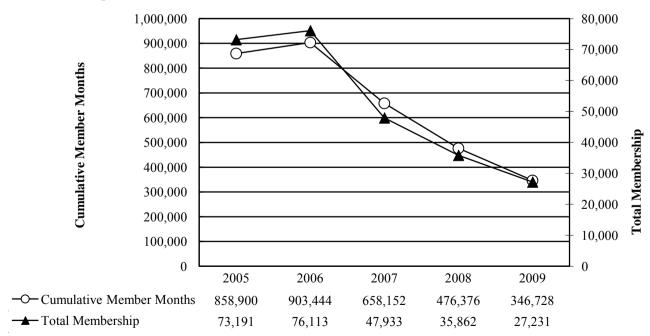


Coventry Health Care of Kansas, Inc.

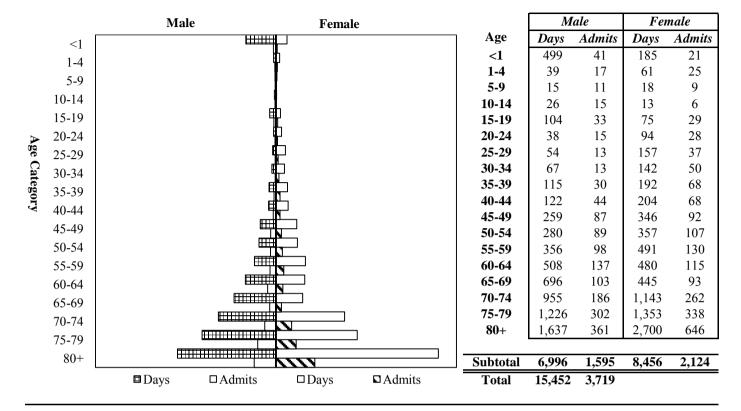


Average Membership

Age	Ma	le	Fem	ale		$\Box \mathbf{M}$	ale	■ Female			
<1	108	1%	115	1%						<1	
01-04	558	4%	527	3%		[01-04	
05-09	803	6%	726	5%						05-09	
10-14	862	6%	878	6%						10-14	
15-19	986	7%	959	6%						15-19	
20-24	708	5%	717	5%						20-24	S
25-29	681	5%	710	5%						25-29	Categories
30-34	787	6%	860	6%						30-34	ga
35-39	882	7%	908	6%						35-39	Zat
40-44	932	7%	977	6%							
45-49	1,102	8%	1,186	8%				-		40-44	Age
50-54	1,004	7%	1,199	8%	l				222	45-49	
55-59	871	6%	951	6%						50-54	
60-64	670	5%	790	5%						55-59	
65-69	374	3%	523	3%						60-64	
70-74	619	5%	970	6%						65-69	
75-79	774	6%	1,027	7%		Г		***************************************		70-74	
80 +	756	6%	1,388	9%					3	75-79	
T-4-1	13,477	1000/	15,411	100%						80 +	
Total	13,477	100%	15,411	100 76						00 .	
Average	Age of I	Enrollees	s =		43.2		Percentag	e of Female Enrollees =	53.3%		
Missouri	0				34.4			Commercial Plans	51.3%		
Missouri			-		76.7		Missouri N		61.2%		
Missouri					n/a		Missouri N		n/a		



General Hospital/Acute Care Facility Utilization by Age and Gender



Encou	ınters:]	□Male		
Male	Female	Age			
1,237	1,208	<1		<1	
3,016	2,735	1-4		1-4	
2,789	2,424	5-9	SSS	5-9	
2,949	3,059	10-14		10-14	
3,159	4,717	15-19	33233	15-19	
1,528	3,419	20-24			
2,037	5,082	25-29		20-24	
2,846	6,868	30-34	<u> </u>	25-29	Ę.
3,513	6,865	35-39		30-34	[08
3,802	7,543	40-44		35-39	ate
5,546	9,883	45-49	**************************************	40-44	Age Category
5,654	10,918	50-54		45-49	Ag
6,388	9,660	55-59		50-54	
5,559	8,218	60-64			
3,796	6,580	65-69	0/	55-59	
6,980	11,725	70-74		60-64	
9,479	12,785	75-79		65-69	
9,466	16,598	80+		70-74	
	·			75-79	
79,744	130,287	Subtotal		80+	
210,031		Total			

Holding Company:

Cox Health

Main Administrative Office Mailing Address:

3200 South National, Building B Springfield MO 65801-5750 (417) 269-2900

Incorporated: April 2, 1996

Admitted to Missouri: October 24, 1996

Accreditation/Expiration Date: N/A

State of Domicile: Missouri

% of Missouri Business: 62.6%

Tax Status: For Profit

2009 Missouri Enrollment:

Total Missouri member months for the year:

61,658

Missouri members at the end of the year:

5,533

2009 Plan Wide Enrollment:

Total Plan Wide member months for the year:

51,100

Plan Wide members at the end of the year:

4,051

2009 Year-End Officers:

President: Jeffrey C. Bond Secretary: Dona Elkins

Chief Financial Officer: Matthew Aug Chief Medical Officer: Dr. Kerry Randolph

Other Officers: 2009 Year-End Directors:

Loree G. Lines Joseph William Turner Heather Swearengin Robert Edward Roundtree

Missouri Counties in Service Area:

Barry, Barton, Cedar, Christian, Dade, Dallas, Douglas, Greene, Hickory, Howell, Jasper, Laclede, Lawrence, McDonald, Newton, Oregon, Ozark, Polk, Shannon, Stone, Taney, Texas, Vernon, Webster, Wright

Kansas Counties in Service Area:

None

Illinois Counties in Service Area:

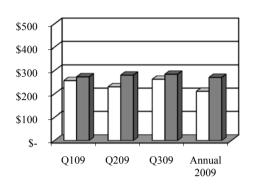
None



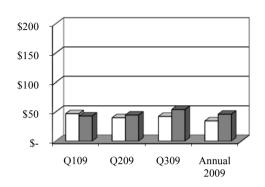
- Commercial Product

Missouri Costs Comparison 19

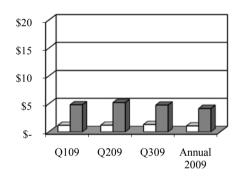
Total Per Member Per Month (PMPM) Costs



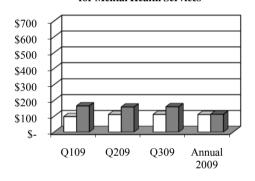
Prescription Drug PMPM Costs



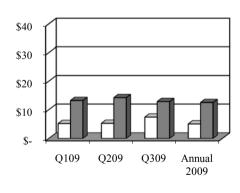
Mental Health PMPM Costs



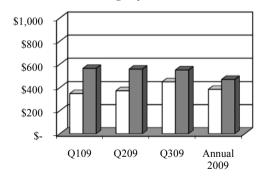
Average Cost per Encounter for Mental Health Services



Emergency Room PMPM Costs



Average Cost per Encounter for Emergency Room Services



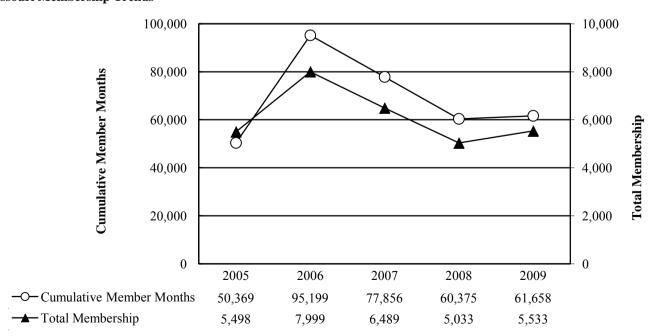
Cox Health Systems HMO, Inc.



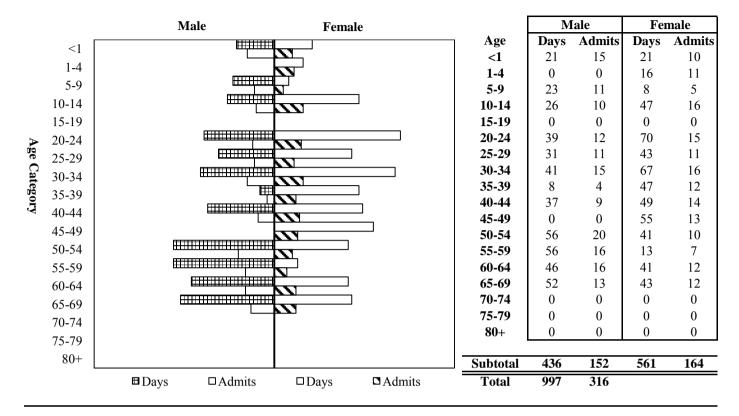
Commercial Average

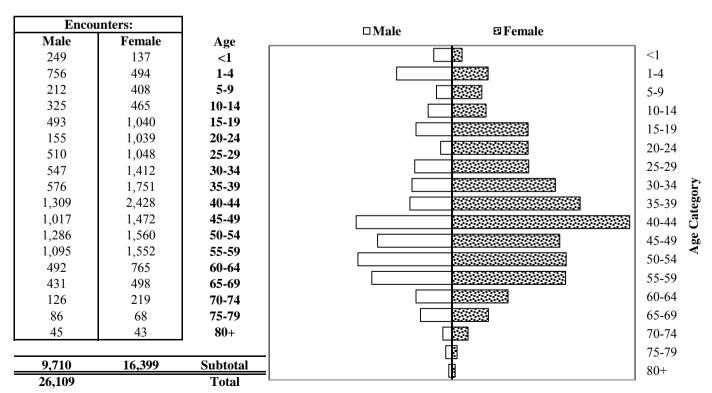
Average Membership

ı					□ Male □ Female		
Age	Ma		Fem		<u> </u>] <1	
<1	23	1%	14	1%		_	
01-04	112	4%	148	5%		01-04	
05-09	175	6%	151	6%		05-09	
10-14	227	8%	186	7%		10-14	
15-19	218	8%	207	8%		15-19	
20-24	199	7%	200	7%		20-24	
25-29	220	8%	215	8%	200000000000000000000000000000000000000	25-29	Categories
30-34	219	8%	204	8%		30-34	gor
35-39	225	8%	208	8%			ıte
40-44	233	8%	180	7%		35-39	
45-49	237	8%	259	10%		40-44	ge
50-54	241	9%	245	9%		45-49	lack
55-59	206	7%	237	9%		50-54	
60-64	195	7%	162	6%		55-59	
65-69	68	2%	65	2%		60-64	
70-74	14	0%	8	0%	66868	65-69	
75-79	4	0%	5	0%	<u> </u>		
80 +	2	0%	2	0%	넅	70-74	
					Щ	75-79	
Total	2,818	100%	2,696	100%	†	80 +	
					-		
Average	Age of I	Enrollees	=		34.4 Percentage of Female Enrollees = 48.9%		
Missouri	Missouri Commercial Plans			34.4 Missouri Commercial Plans 48.9%			
Missouri	Missouri Medicare			n/a Missouri Medicare n/a			
Missouri	Aissouri Medicaid			n/a Missouri Medicaid n/a			



General Hospital/Acute Care Facility Utilization by Age and Gender





Holding Company:

Essence Group Holdings Corporation

Main Administrative Office Mailing Address:

13900 Riverport Drive St. Louis MO 63043 (314) 209-2780

Incorporated: January 30, 2003

Admitted to Missouri: May 30, 2003

Accreditation/Expiration Date: N/A

State of Domicile: Missouri

% of Missouri Business: 77.3%

Tax Status: For Profit

Missouri Counties in Service Area:

Jefferson, St. Charles, St. Louis City, St. Louis County

2009 Missouri Enrollment:

Total Missouri member months for the year:

191,688

Missouri members at the end of the year:

17,400

2009 Plan Wide Enrollment:

Total Plan Wide member months for the year:

345,671

Plan Wide members at the end of the year:

30,424

2009 Year-End Officers:

President: Frank Anthony Ingari Secretary: Richard Hardy Jones

Chief Financial Officer: Richard Hardy Jones

Chief Medical Officer: Deborah Celia Zimmerman, M.D.

Other Officers: 2009 Year-End Directors:

Martha Gartland Butler Frank Anthony Ingari Paul Aloysius Beuttenmuller Richard Hardy Jones

Kansas Counties in Service Area:

None

Illinois Counties in Service Area:

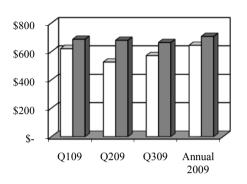
Madison, Monroe, St. Clair



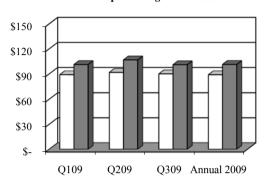
- Medicare Product

Missouri Costs Comparison 19

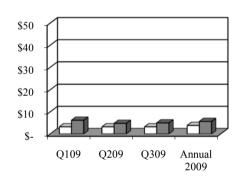
Total Per Member Per Month (PMPM) Costs



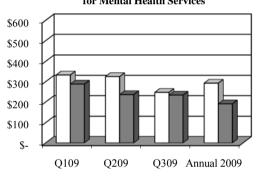
Prescription Drug PMPM Costs



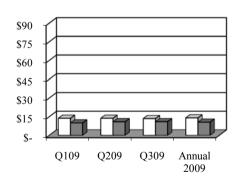
Mental Health PMPM Costs



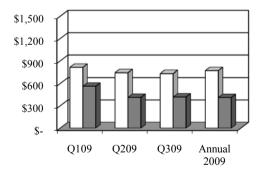
Average Cost per Encounter for Mental Health Services



Emergency Room PMPM Costs



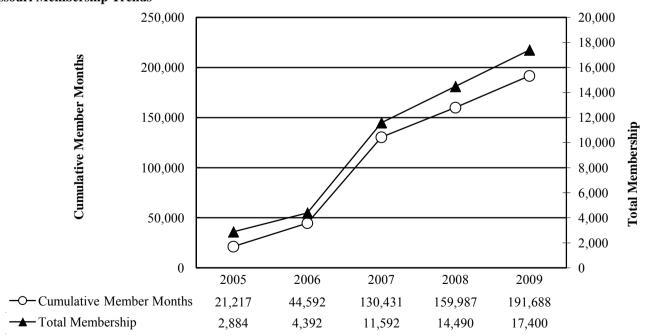
Average Cost per Encounter for Emergency Room Services



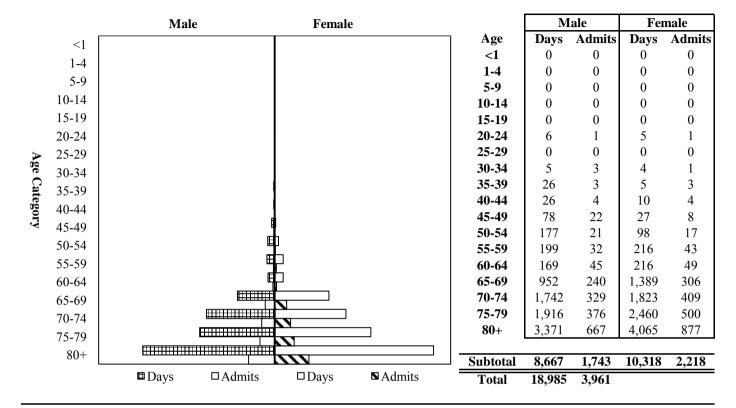
Essence Healthcare, Inc.

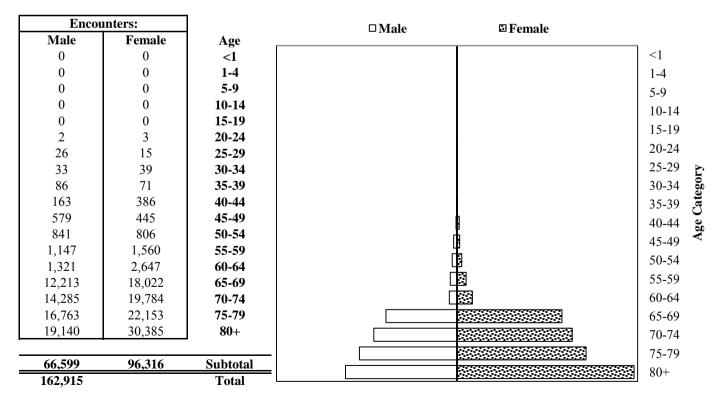
Average Membership

						□Male	□ Female		
Age	Ma	ıle	Fem	ale					<1
<1	0	0%	0	0%			F		
01-04	0	0%	0	0%			ļ.		01-04
05-09	0	0%	0	0%			<u>t</u>		05-09
10-14	0	0%	0	0%			Ł		10-14
15-19	0	0%	0	0%			-		15-19
20-24	2	0%	1	0%			F		20-24
25-29	2	0%	2	0%			ţ		až
30-34	5	0%	6	0%			t		25-29 30-34 35-39 35-39
35-39	16	0%	12	0%			1		35-39
40-44	26	0%	32	0%			r m		•
45-49	65	1%	39	0%			<u> </u>		40-44
50-54	86	1%	82	1%			<u>4</u>		43-49
55-59	110	2%	130	1%			먣		50-54
60-64	141	2%	222	2%					55-59
65-69	1,516	24%	2,118	22%					60-64
70-74	1,465	23%	2,100	22%				88 I	65-69
75-79	1,406	22%	2,023	21%					70-74
80 +	1,597	25%	2,771	29%			10000000000000000000000000000000000000		75-79
								<u></u>	
Total	6,437	100%	9,538	100%			<u> </u>		80 +
Average	Age of I	Enrollees	:=		74.4	Percent	age of Female Enrollees =	59.7%	
Missouri	Commer	cial Plans	3		n/a	Missour	i Commercial Plans	n/a	
Missouri	Medicare	•			74.4	Missour	i Medicare	59.7%	
Missouri	Medicaio	l			n/a	Missour	i Medicaid	n/a	



General Hospital/Acute Care Facility Utilization by Age and Gender





Holding Company:

Blue Cross and Blue Shield of Kansas City

Main Administrative Office Mailing Address:

2301 Main Street

Kansas City MO 64108-2428

(816) 395-2222

Incorporated: October 21, 1988

July 1, 1991 Admitted to Missouri:

Accreditation/Expiration Date: NCQA / September, 26 2011

State of Domicile: Missouri

% of Missouri Business: 76.5%

Tax Status: For Profit

Missouri Counties in Service Area:

Andrew, Buchanan, Cass, Clay, Jackson, Johnson, Lafayette, Platte, Ray

2009 Missouri Enrollment:

Total Missouri member months for the year:

1,001,417

Missouri members at the end of the year:

77,513

2009 Plan Wide Enrollment:

Total Plan Wide member months for the year:

1,196,621

Plan Wide members at the end of the year:

99,478

2009 Year-End Officers:

President: John Willard Kennedy Secretary: Charles Brent Bertram

Chief Financial Officer: Marilyn Tromans

Chief Medical Officer: Dr. Blake Williamson

Other Officers: 2009 Year-End Directors:

Peter K. Yelorda Brian Michael Burns

Roger L. Foreman David Russell Gentile

David Russell Gentile

Kansas Counties in Service Area:

Johnson, Wyandotte

Illinois Counties in Service Area:

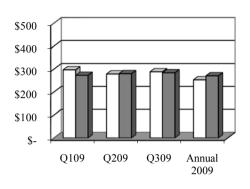
None



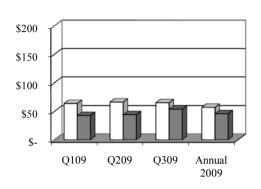
- Commercial Product

Missouri Costs Comparison 19

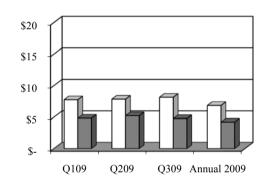
Total Per Member Per Month (PMPM) Costs



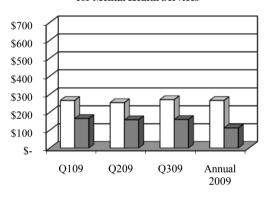
Prescription Drug PMPM Costs



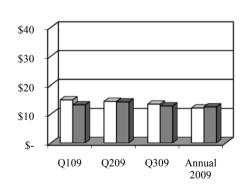
Mental Health PMPM Costs



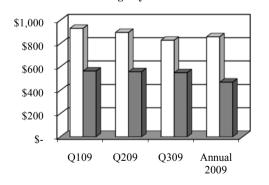
Average Cost per Encounter for Mental Health Services



Emergency Room PMPM Costs



Average Cost per Encounter for Emergency Room Services



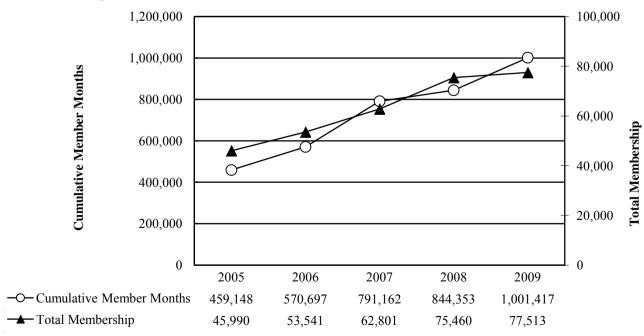
Good Health HMO, Inc. dba Blue-Care, Inc.



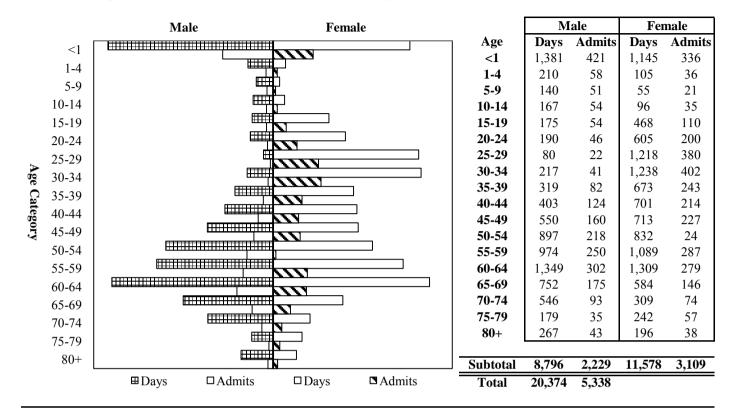
Commercial Average

Average Membership

					□Male □ Female	
Age	Ma	le	Fem	ale		
<1	384	1%	326	1%		<1
01-04	1,681	5%	1,600	4%		01-04
05-09	2,497	7%	2,421	6%		05-09
10-14	2,661	7%	2,617	6%		10-14
15-19	2,900	8%	2,744	7%		15-19
20-24	2,177	6%	2,338	6%		20-24
25-29	1,913	5%	2,755	7%		25-29
30-34	2,446	7%	3,157	8%		25-29 30-34 35-39 3
35-39	2,940	8%	3,659	9%		35-39
40-44	3,044	9%	3,588	9%		1
45-49	3,184	9%	4,103	10%		40-44
50-54	3,104	9%	4,075	10%		45-49
55-59	2,710	8%	3,618	9%		50-54
60-64	2,298	6%	2,970	7%		55-59
65-69	927	3%	969	2%		60-64
70-74	441	1%	378	1%	3555555	65-69
75-79	191	1%	184	0%	[89]	70-74
80 +	124	0%	121	0%		75-79
						' ' ' '
Total	35,622	100%	41,623	100%	별	80 +
	A	11			Description of Frank Franks	2.00/
U	Age of H				•	3.9%
	Commerc		S		This source commercial 1 miles	3.9%
	Medicare					n/a
Missouri	Medicaid	ļ			n/a Missouri Medicaid	n/a



General Hospital/Acute Care Facility Utilization by Age and Gender



	Encou	inters:]	□Male		
ĺ	Male	Female	Age	- Temate		
	4,944	3,912	<1		<1	
	8,398	7,817	1-4		1-4	
	8,713	7,872	5-9		5-9	
	9,172	8,765	10-14	W8888	10-14	
	9,251	12,368	15-19		15-19	
	4,364	9,908	20-24	0.000.000.000.000.0000.0000.0000.0000.0000	20-24	
	5,598	17,048	25-29			
	9,185	21,244	30-34		25-29	ŗ
	12,800	24,408	35-39		30-34	Age Category
	13,170	23,023	40-44		35-39	ate
	15,328	27,644	45-49		40-44	e O
	16,681	29,110	50-54		45-49	Ag
	17,014	26,436	55-59		50-54	
	16,304	23,681	60-64	500000000000000000000000000000000000000	55-59	
	6,756	7,651	65-69			
	3,730	3,153	70-74		60-64	
	1,463	1,565	75-79		65-69	
ļ	1,105	923	80+		70-74	
					75-79	
:	163,976	256,528	Subtotal		80+	
	420,504		Total	цен		

Holding Company:

Coventry Health Care, Inc.

Main Administrative Office Mailing Address:

550 Maryville Centre Drive, Suite 300 St. Louis MO 63141-5818

(314) 506-1700

Incorporated: May 22, 1985

Admitted to Missouri: July 1, 1991

Accreditation/Expiration Date: URAC / July 1, 2010

State of Domicile: Missouri

% of Missouri Business: 15.0%

Tax Status: For Profit

Missouri Counties in Service Area:

Boone, Callaway, Camden, Cole, Crawford, Franklin, Gasconade, Jefferson, Lincoln, Miller, Moniteau, Montgomery, Osage, St. Charles, St. Francois, St. Louis, St. Louis City, Ste. Genevieve, Warren, Washington

Kansas Counties in Service Area:

None

Illinois Counties in Service Area:

Bond, Calhoun, Cass, Christian, Clinton, Coles, Franklin, Greene, Jackson, Jefferson, Jersey, Johnson, Macon, Macoupin, Madison, Marion, Menard, Monroe, Montgomery, Morgan, Moultire, Perry, Pike, Randolph, Saline, Sangamon, Schuyler, Scott, Shelby, St. Clair, Union, Washington, Williamson

2009 Missouri Enrollment:

Total Missouri member months for the year:

589,596

Missouri members at the end of the year:

44,866

2009 Plan Wide Enrollment:

Total Plan Wide member months for the year:

800,709

Plan Wide members at the end of the year:

61,261

2009 Year-End Officers:

President: Roman T. Kulich

Secretary: Shirley Anne Roquemore Smith Chief Financial Officer: James M. Maxwell Chief Medical Officer: Scott Spradlin, M.D.

Other Officers: 2009 Year-End Directors:

Charles R. Stark Thomas C. Zielinski John Joseph Ruhlmann Roman T. Kulich

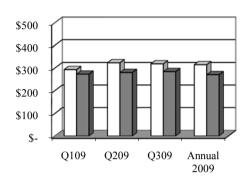
Jonathan David Weinberg

NODAWAY GENTRY HARPSON GRUND SULLIVAN ADAIR KNOX LEWIS HOLT ANDREW DEKALE DAVIESS INVISITION MACON SHELBY MARION BUCHANAN CINTOS-ALDWELE CLAY RAY CARROLL SALINE FROM ARD AUDRAN AUDRAN AUDRAN JACKSON LAFAYETTE CLAY SALINE FROM SALINE FROM SALINE BOONE CASS JOHNSON PETTIS MENTON MORGAN MILER MARIES GRAWTOOD MACH MACH MARIES GRAWTOOD MACH MACH MACH MARIES GRAWTOOD MACH MACH MACH MACH MACH MACH MACH MACH	ATCHISON	BRISON MERCER	PUTNAM CHUYL	SCOTLAND	<u>\</u>	
DEKALE INVINOSTON BEJCRANAN CLINTO-RALDWELL CHARITON RANDOLHE MONROE PIRE AUDRAN AUDRAN LINCOLN JACKSON LAFAYETTE CARS JOHNSON PETTIS COOPER ALLAWAY WASPEN CHARLES T. LOUIS LOUIS LOUIS LOUIS LOUIS CANDEL TRANSLIN	HOLT		SULLIVAN ADAIR	FYOY	4	
PLATTE CLAY RAY CARROLING SALINE TOWARD JACKSON LAFAYETTE SALINE TOWARD LINCOLN LAFAYETTE CASS JOHNSON PETTIS COOPER CALLAWAY WASKEN CHARLES ST. CLAIR JUCKORY CAMDEN MONTEAU COLE OSAGE FRANKLIN FRETT TEXAS MADISON CEDAR POLK DALLAS PHELPS ST. CLAIR JUCKORY CANDEN MALLER MARIES TRANKLIN ST. CLAIR JUCKORY CANDEN MALLER MALLER DENT DENT JASPER LAWRENCE CHRISTIAN DOUGLAS MADISON CAPE GRANCOL MALLS	DEKALE	IVINGSTO	MACO	SHELBY MA	RION	
JACKSON LAFAYSTTE SALINE FIOWARD JACKSON LAFAYSTTE BOONE CASS JOHNSON PETTIS MONTEAU COLE MONTEAU COLE MORGAN MORGAN MORGAN MORGAN MILER MARIES ST. CLAIR JICKORY BATES ST. CLAIR MILER MARIES GRAWTORD STIL GRAWTORD WASHINGTON GRAWTORD STIL GRAWTORD MALINGTON GRAWTORD FULLASK PHELPS WASHINGTON GRAWTORD MALINGTON GRAWTORD STIL GRAWTORD GRAWTORD MALINGTON GRAWTORD STIL GRAWTORD MALINGTON GRAWTORD GRAWTORD MALINGTON GRAWTORD GRAWTORD MALINGTON GRAWTORD GRAWTORD MALINGTON GRAWTORD GRAWTORD GRAWTORD MALINGTON GRAWTORD GRA	PLATTE	CARROL	CHARITON			
CASS JOHNSON PETTIS COOPER CALLAWAY WARRENCHARLES CT. ST. CLUIR SCITY BATES HENRY BENTON MORGAN WARRENCHARLES CHARLES ST. CLAIR HICKORY CAMDEN WARRENCHARLES GRAWTORD WASHINGTON STEL WASHINGTON STEL WASHINGTON FRANCUS PERTY WASHINGTON FRANCUS FRANCUS PERTY WASHINGTON FRANCUS	2 may		5	OONE	LINCOLN	_
BARTON DADE GREENE WEBSTER JASPER LAWRENCE CHRISTIAN DOUGLAS MCDONALD MCDONALD BARRY STONE MADDONALD MCDONALD MCDON	CASS	JOHNSON PI	ETTIS	CALLAWAY	WARREN CHAR	ST. LOUIS
VERNON CEDAR POLK DALLAS LACLEDE DENT DENT DENT DENT DENT DENT DENT D	BATES	HENRY BE	MORGAN NTON	OSAGE	FRANKLIN	w of
DALLAS LACLEDE DENT BRANCOS PERRY DALLAS LACLEDE DENT BRANCOS PERRY MADISON CAPE GREENE WEBSTER TEXAS SHANNON NEWTON DOUGLAS STONE CARESTIAN DOUGLAS MCDONALD BARRY STONE TANEY OZARK SOWELL OREGON RIPLEY BUTLER NEW OTHER STONE TANEY OZARK SOWELL ORGANIZATION RIPLEY BUTLER NEW OTHER STONE TANEY OZARK SOWELL ORGANIZATION RIPLEY BUTLER NEW OTHER STONE TANEY OZARK SOWELL ORGANIZATION RIPLEY BUTLER NEW OTHER STONE TANEY OZARK SOWELL ORGANIZATION RIPLEY BUTLEY BUTLEY BUTLEY RIPLEY BUTLEY		ST. CLAIR HICI	KORY	PLIET BS	1000000	GENEVIEVE
JASSER LAWRENCE CHRISTIAN DOUGLAS TEXAS SHANNON WAIVE SCOTT STONE TANEY OZARK HOWELL OREGON RIPLEY BUTLER STONDARD NEW TON TANEY OZARK HOWELL OREGON RIPLEY BUTLER NEW TONESUSSESSIPPI	BARTON	POL			5	MADISON CAPE
NEWTON DOUGLAS CARTER STODDARD VISSISSIEPH MCDONALD BARRY STONE TANEY OZARK HOWELL OREGON RIPLEY BUTLER NEW OXARK		AWRENCE	ENE WEBSTER		0.000000000	BOLLINGER
MCDONALD TANEY OZARK		$-\Box$	DOUGL	HOWELL		The state of the s
Strail	MCDONALD		TANEY OZAF	ek (RIPLEY	

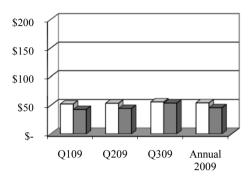
- Commercial Product

Missouri Costs Comparison 19

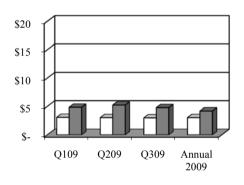
Total Per Member Per Month (PMPM) Costs



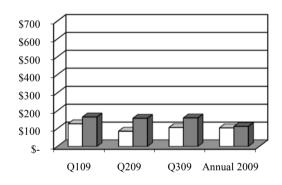
Prescription Drug PMPM Costs



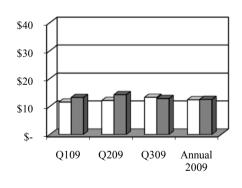
Mental Health PMPM Costs



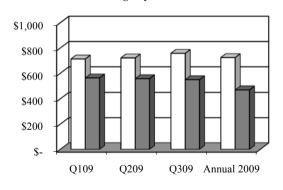
Average Cost per Encounter for Mental Health Services



Emergency Room PMPM Costs



Average Cost per Encounter for Emergency Room Services



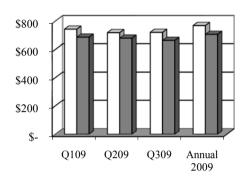


Commercial Average

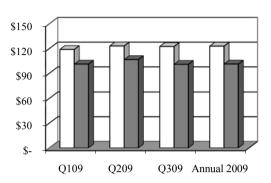
- Medicare Product

Missouri Costs Comparison 19

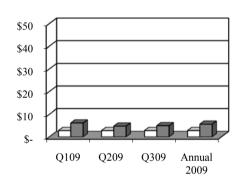
Total Per Member Per Month (PMPM) Costs



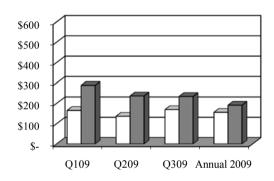
Prescription Drug PMPM Costs



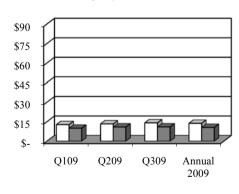
Mental Health PMPM Costs



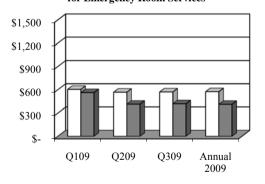
Average Cost per Encounter for Mental Health Services



Emergency Room PMPM Costs



Average Cost per Encounter for Emergency Room Services

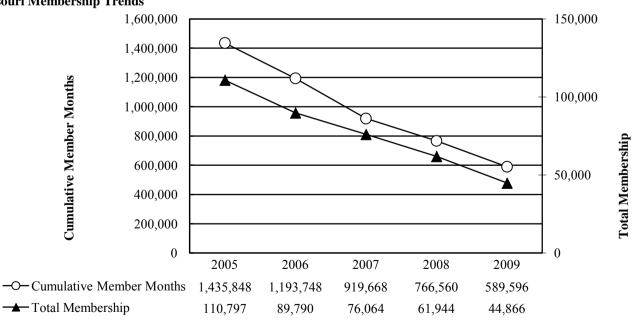


____ Group Health Plan, Inc.

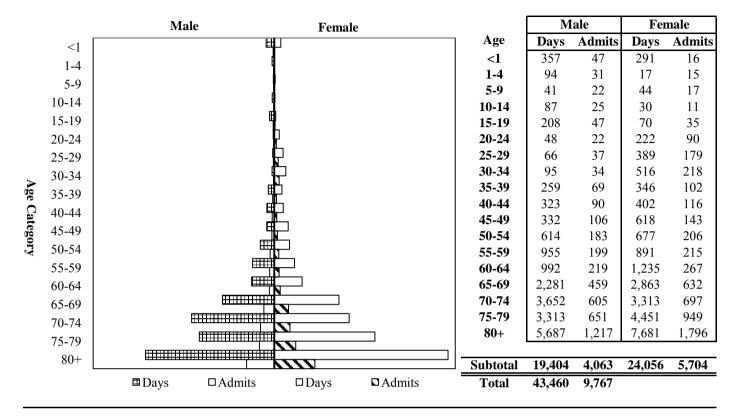


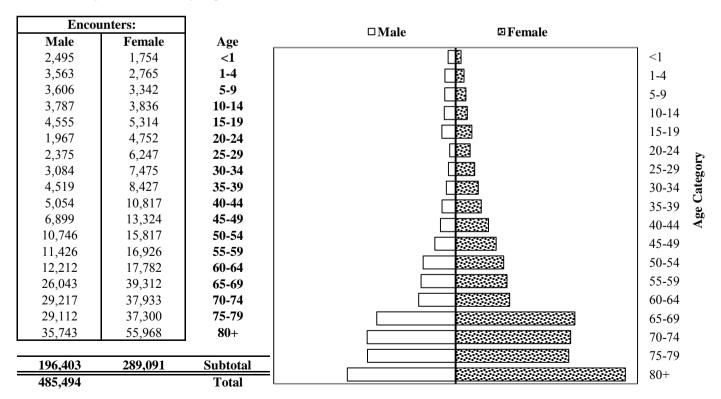
Average Membership

Age	Ma	ile	Fem	ale		□Male	□ Female		
<1	114	1%	98	0%			<u> </u>		<1
01-04	455	2%	397	2%			200		01-04
05-09	656	4%	623	3%		[05-09
10-14	714	4%	723	3%					10-14
15-19	831	4%	781	3%		_	6000000		15-19
20-24	624	3%	674	3%			500000		20-24 😸
25-29	561	3%	683	3%		•	20000		
30-34	605	3%	784	3%			0.00.00.00 0.00.00.00 0.00.00.00		25-29 56 30-34 31
35-39	733	4%	854	4%		_	**************************************		35-39 Cate
40-44	770	4%	1,023	4%			<u> </u>		•
45-49	951	5%	1,239	5%		<u> </u>			40-44 8
50-54	1,116	6%	1,313	5%			90000000000000000000000000000000000000		45-49
55-59	971	5%	1,260	5%		L			50-54
60-64	954	5%	1,234	5%			20000000		55-59
65-69	2,351	13%	3,270	13%			TOTAL PROPERTY OF THE PARTY OF		60-64
70-74	2,179	12%	2,959	12%					65-69
75-79	1,947	10%	2,610	11%			- 		70-74
80 +	2,129	11%	3,703	15%			- 		75-79
Total	18,661	100%	24 228	100%					80 +
10141	10,001	100 /0	24,220	100 / 0		·	<u> </u>		
Average	Age of I	Enrollees	:=		55.5	Percent	age of Female Enrollees =	56.5%	
Missouri	Missouri Commercial Plans			37.1	Missour	Commercial Plans	53.8%		
Missouri	Missouri Medicare		73.7	Missour	Medicare	59.2%			
Missouri	Missouri Medicaid			n/a	Missour	Medicaid	n/a		



General Hospital/Acute Care Facility Utilization by Age and Gender





Holding Company:

WellCare Health Plans, Inc.

Main Administrative Office Mailing Address:

8735 Henderson Road Tampa FL 33634 (813) 290-6200

Incorporated: August 18, 1995

Admitted to Missouri: March 22, 2006

Accreditation/Expiration Date: N/A

Contract of the contract of th

State of Domicile: Illinois

% of Missouri Business: 100.0%

Tax Status: For Profit

2009 Missouri Enrollment:

Total Missouri member months for the year:

211,266

Missouri members at the end of the year:

17,791

2009 Plan Wide Enrollment:

Total Plan Wide member months for the year:

2,118,166

Plan Wide members at the end of the year:

180,571

2009 Year-End Officers:

President: Alexander Cunningham

Secretary: Lisa Iglesias

Chief Financial Officer: Thomas Tran

Chief Medical Officer: Olusegun Ishmael, M.D.

Other Officers: 2009 Year-End Directors:

Maurice S. Hebert Thomas Lacy Tran Vijay Kotte Edwin Earl Brooks

Missouri Counties in Service Area:

Bollinger, Butler, Cape Girardeau, Carter, Dent, Dunklin, Franklin, Iron, Jefferson, Lincoln, Madison, Mississippi, New Madrid, Pemiscot, Perry, Pike, Reynolds, Ripley, Scott, Shannon, St. Charles, St. Francois, St. Louis City, St. Louis County, Ste. Genevieve, Stoddard, Warren, Washington, Wayne

Kansas Counties in Service Area:

None

Illinois Counties in Service Area:

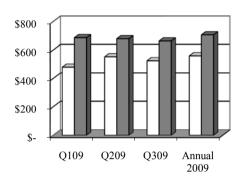
Cook, Jackson, Lake, Madison, Perry, Randolph, St. Clair, Washington, Williamson



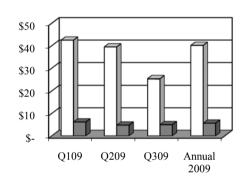
- Medicare Product

Missouri Costs Comparison 19

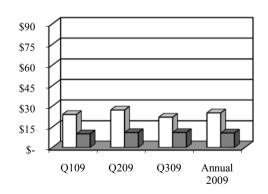
Total Per Member Per Month (PMPM) Costs



Mental Health PMPM Costs

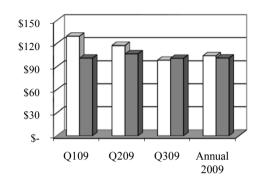


Emergency Room PMPM Costs

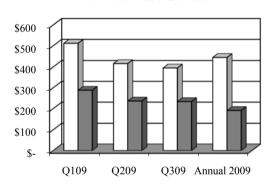


Harmony Health Plan of Illinois, Inc. dba Harmony Health Plan of Missouri

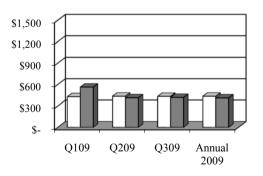
Prescription Drug PMPM Costs



Average Cost per Encounter for Mental Health Services



Average Cost per Encounter for Emergency Room Services

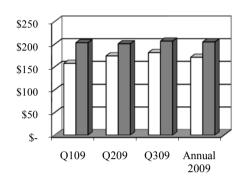


Medicare Average²

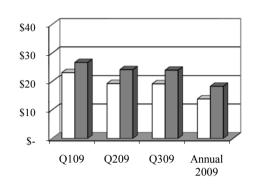
- Medicaid Product

Missouri Costs Comparison 19

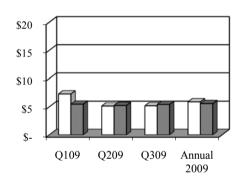
Total Per Member Per Month (PMPM) Costs



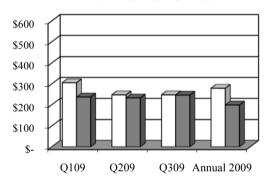
Prescription Drug PMPM Costs



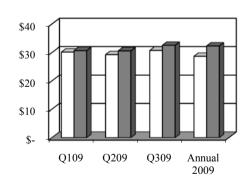
Mental Health PMPM Costs



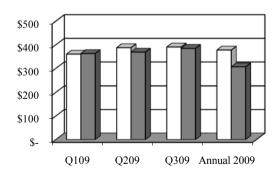
Average Cost per Encounter for Mental Health Services



Emergency Room PMPM Costs



Average Cost per Encounter for Emergency Room Services



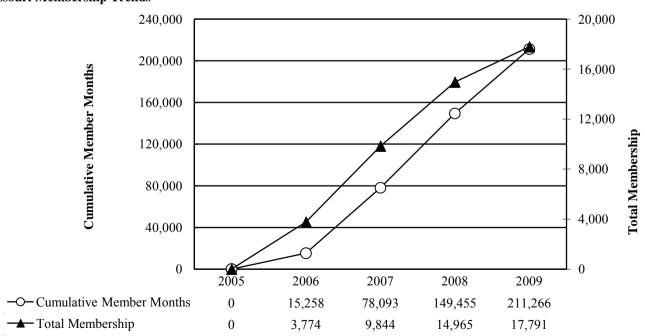
Harmony Health Plan of Illinois, Inc. dba Harmony Health Plan of Missouri



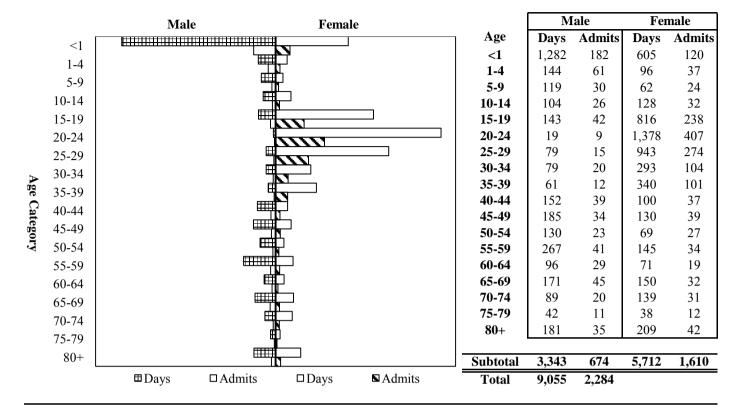
Medicaid Average

Average Membership

		ī				Male	■ Female			
Age	Ma	ıle	Fem	ale			eccesses.		<1	
<1	589	8%	560	6%				·····		
01-04	1,874	24%	1,786	18%					01-04	
05-09	1,602	21%	1,628	16%				20000	05-09	
10-14	1,358	18%	1,287	13%					10-14	
15-19	1,122	15%	1,274	13%					15-19	
20-24	65	1%	868	9%		Г			20-24	
25-29	130	2%	718	7%			**************************************		25-29	ies
30-34	116	2%	455	5%			Marie Company		30-34	Categories
35-39	105	1%	343	3%			-			teg
40-44	106	1%	221	2%		Ļ			35-39	$\ddot{\mathbb{C}}$
45-49	120	2%	136	1%		L			40-44	Age (
50-54	99	1%	115	1%					45-49	\triangleleft
55-59	93	1%	87	1%			⊠		50-54	
60-64	54	1%	69	1%					55-59	
65-69	121	2%	143	1%		_	To the second se		60-64	
70-74	63	1%	82	1%			T. 1		65-69	
75-79	42	1%	72	1%			Ta Care		70-74	
80 +	39	1%	65	1%		L				
							(1) (1) (1) (1) (1) (1) (1) (1) (1) (1)		75-79	
Total	7,698	100%	9,909	100%					80 +	
Average	Age of I	Enrollees	; =		16.0	Percentage of	f Female Enrollees =	56.3%		
Missouri	Commer	cial Plans	3		n/a	Missouri Com	mercial Plans	n/a		
Missouri	Medicare	•			60.6	Missouri Med	icare	92.3%		
Missouri	Medicaio	l			12.3	Missouri Med	icaid	56.5%		



General Hospital/Acute Care Facility Utilization by Age and Gender



Encou	unters:		□Male		
Male	Female	Age:	\$2000000000000000000000000000000000000	<1	
4,301	3,914	<1		1-4	
6,956	6,442	1-4	999999999999999999999999999999999999999		
4,774	4,625	5-9	9999999999	5-9	
3,588	3,881	10-14		10-14	
2,632	7,665	15-19		15-19	
146	6,919	20-24		20-24	
399	5,055	25-29		25-29	
344	2,900	30-34			>
371	2,356	35-39		30-34	gor
584	1,578	40-44		35-39	ategory
725	1,085	45-49		40-44	\mathbf{C}
767	1,250	50-54	8888	45-49	Age
807	1,006	55-59		50-54	4
586	842	60-64			
1,015	1,514	65-69		55-59	
546	988	70-74		60-64	
295	786	75-79		65-69	
359	638	80+		70-74	
			-	75-79	
29,195	53,444	Subtotal	l l		
Total	82,639			80+	

Holding Company:

Coventry Health Care, Inc.

Main Administrative Office Mailing Address:

10 S. Broadway, Suite 1200 St. Louis MO 63102-1713 (314) 241-5300

Incorporated: January 31, 1995

Admitted to Missouri: June 13, 1995

Accreditation/Expiration Date: N/A

State of Domicile: Missouri

% of Missouri Business: 100.0%

Tax Status: For Profit

2009 Missouri Enrollment:

Total Missouri member months for the year:

2,233,781

Missouri members at the end of the year:

193,718

2009 Plan Wide Enrollment:

Total Plan Wide member months for the year:

2,237,161

Plan Wide members at the end of the year:

193,718

2009 Year-End Officers:

President: Daniel R. Paquin

Secretary: Shirley Anne Roquemore Smith Chief Financial Officer: Anita Mullins Schwing Chief Medical Officer: Dr. Daniel Murphy

Other Officers: 2009 Year-End Directors:

John J. Ruhlman Daniel Roland Paquin

Claudia Bjerre

Missouri Counties in Service Area:

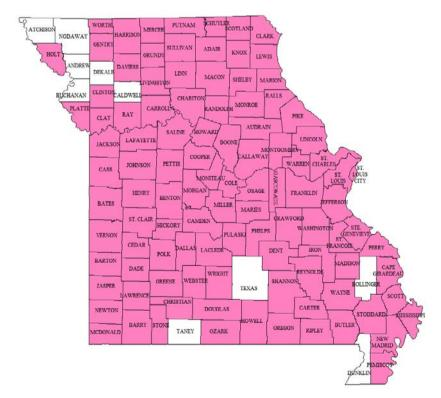
Adair, Audrain, Barry, Barton, Bates, Benton, Boone, Butler, Callaway, Camden, Cape Girardeau, Carroll, Carter, Cass, Cedar, Chariton, Christian, Clark, Clay, Clinton, Cole, Cooper, Crawford, Dade, Dallas, Daviess, Dent, Douglas, Franklin, Gasconade, Gentry, Greene, Grundy, Harrison, Henry, Hickory, Holt, Howard, Howell, Iron, Jackson, Jasper, Jefferson, Johnson, Knox, Laclede, Lafayette, Lawrence, Lewis, Lincoln, Linn, Livingston, Macon, Madison, Maries, Marion, McDonald, Mercer, Miller, Mississippi, Moniteau, Monroe, Montgomery, Morgan, New Madrid, Newton, Oregon, Osage, Ozark, Pemiscot, Perry, Pettis, Phelps, Pike, Platte, Polk, Pulaski, Putnam, Ralls, Randolph, Ray, Reynolds, Ripley, Saline, Schuyler, Scotland, Scott, Shannon, Shelby, St. Charles, St. Clair, St. Francois, St. Louis City, St. Louis County, Ste. Genevieve, Stoddard, Stone, Sullivan, Vernon, Warren, Washington, Wayne, Webster, Worth Wright

Kansas Counties in Service Area:

None

Illinois Counties in Service Area:

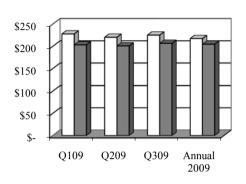
None



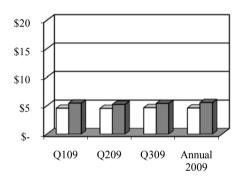
- Medicaid Product

Missouri Costs Comparison 19

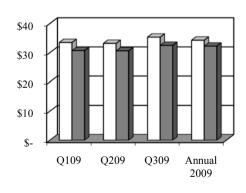
Total Per Member Per Month (PMPM) Costs



Mental Health PMPM Costs

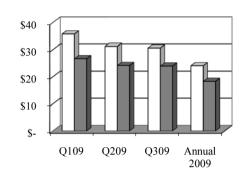


Emergency Room PMPM Costs

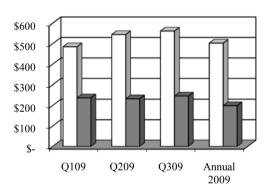


Healthcare USA of Missouri, LLC

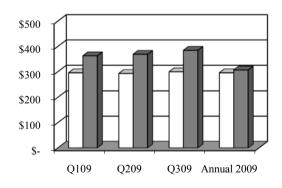
Prescription Drug PMPM Costs



Average Cost per Encounter for Mental Health Services



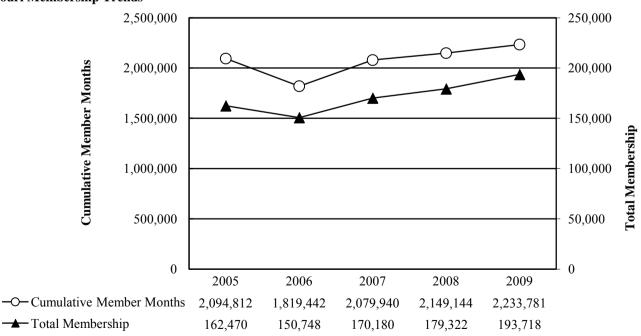
Average Cost per Encounter for Emergency Room Services



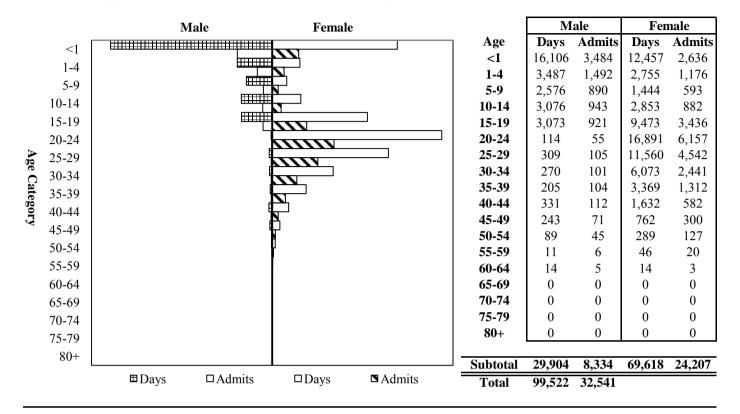
Medicaid Average

Average Membership

Age	Ma	le	Fema	le	□Male		
<1	6,419	8%	5,966	6%	NAME OF THE PERSON OF THE PERS	<1	
01-04	20,421	25%	19,431	19%		01-04	
05-09	21,392	26%	20,614	20%		05-09	
10-14	17,927	22%	17,337	17%	500000000000000000000000000000000000000	10-14	
15-19	12,726	15%	14,847	14%		15-19	
20-24	519	1%	7,788	8%		20-24	70
25-29	729	1%	7,176	7%	_ 		Categories
30-34	658	1%	4,854	5%		25-29	[6
35-39	582	1%	2,990	3%		30-34	ate
40-44	416	1%	1,528	1%	2553	35-39	
45-49	295	0%	869	1%	₽	40-44	Age
50-54	156	0%	333	0%	(<u>ja</u>)	45-49	₹
55-59	60	0%	84	0%	Ī	50-54	
60-64	19	0%	13	0%	Ī	55-59	
65-69	1	0%	1	0%	Ì	60-64	
70-74	0	0%	0	0%	<u>-</u>	65-69	
75-79	0	0%	0	0%	-	l	
80 +	0	0%	0	0%	<u> </u>	70-74	
					<u> -</u>	75-79	
Total	82,320	100%	103,831	100%	<u>t</u>	80 +	
Average Age of Enrollees =					11.5 Percentage of Female Enrollees = 55.8%		
Missouri Commercial Plans					n/a Missouri Commercial Plans n/a		
Missouri Medicare					n/a Missouri Medicare n/a		
Missouri Medicaid					11.5 Missouri Medicaid 55.8%		



General Hospital/Acute Care Facility Utilization by Age and Gender



Enco	unters:]	□ Male		
Male	Female	Age	Siviate Section 1] _1	
60,501	53,451	<1	300000000000000000000000000000000000000	<1	
90,799	81,222	1-4		1-4	
65,924	60,019	5-9		5-9	
50,548	51,251	10-14		10-14	
31,535	62,062	15-19	355555555555555555555555555555555555555	15-19	
1,195	36,713	20-24	17777777777	20-24	į
2,374	38,350	25-29	(222222222222	25-29	Catagory
2,367	26,688	30-34			40
2,336	17,458	35-39		30-34	_
2,052	10,090	40-44		35-39	4
1,615	5,802	45-49		40-44	
957	2,403	50-54		45-49	
282	658	55-59	[E	50-54	
109	80	60-64			
14	10	65-69		55-59	
2	3	70-74		60-64	
0	0	75-79		65-69	
0	1	80+		70-74	
312,610	446,261	Subtotal	-	75-79	
758,871	770,201	Total	=	80+	

HealthLink HMO, Inc. dba HealthLink HMO

Holding Company:

WellPoint, Inc.

Main Administrative Office Mailing Address:

1831 Chestnut Street St. Louis MO 63103-2275

(314) 923-4444

Incorporated: July 29, 1992

Admitted to Missouri: January 14, 1993

Accreditation/Expiration Date: N/A 15

State of Domicile: Missouri

% of Missouri Business: 100.0%

Tax Status: For Profit

2009 Missouri Enrollment:

Total Missouri member months for the year:

261

Missouri members at the end of the year:

21

2009 Plan Wide Enrollment:

Total Plan Wide member months for the year:

261

Plan Wide members at the end of the year:

21

2009 Year-End Officers:

President: Denis W. Casey

Secretary: Kathleen S. Kiefer

Chief Financial Officer: Wayne S. DeVeydt Chief Medical Officer: Robert Sorrenti, M.D.

Other Officers: 2009 Year-End Directors:

David M. Henley Wayne Scott DeVeydt

Catherine I. Kelaghan Dennis William Casey

Dennis A. Matheis

Missouri Counties in Service Area:

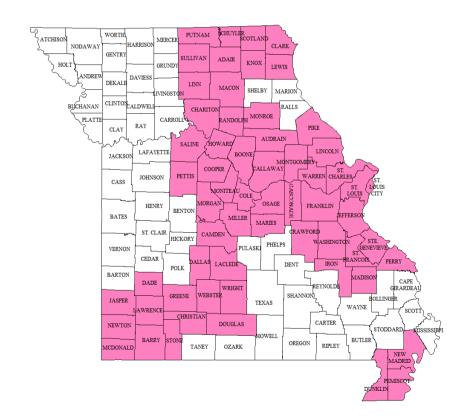
Adair, Audrain, Barry, Boone, Callaway, Camden, Chariton, Christian, Clark, Cole, Cooper, Crawford, Dade, Dallas, Douglas, Dunklin, Franklin, Gasconade, Greene, Howard, Iron, Jasper, Jefferson, Knox, Laclede, Lawrence, Lewis, Lincoln, Linn, Macon, Madison, Maries, McDonald, Miller, Moniteau, Monroe, Montgomery, Morgan, New Madrid, Newton, Osage, Pemiscot, Perry, Pettis, Pike, Putnam, Randolph, Saline, Schuyler, Scotland, St. Charles, St. Francois, St. Louis City, St. Louis County, Ste. Genevieve, Stone, Sullivan, Warren, Washington, Webster, Wright

Kansas Counties in Service Area:

None

Illinois Counties in Service Area:

None

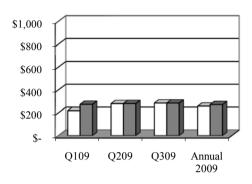


HealthLink HMO, Inc. dba HealthLink HMO

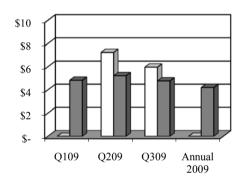
- Commercial Product

Missouri Costs Comparison 6,19

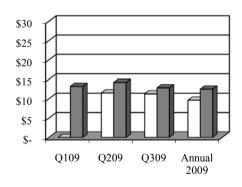
Total Per Member Per Month (PMPM) Costs



Mental Health PMPM Costs

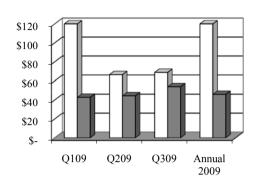


Emergency Room PMPM Costs

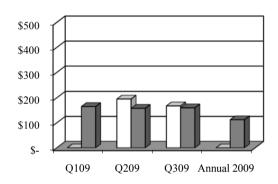


HealthLink HMO, Inc. dba HealthLink HMO

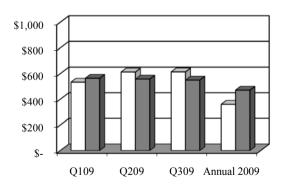
Prescription Drug PMPM Costs



Average Cost per Encounter for Mental Health Services



Average Cost per Encounter for Emergency Room Services

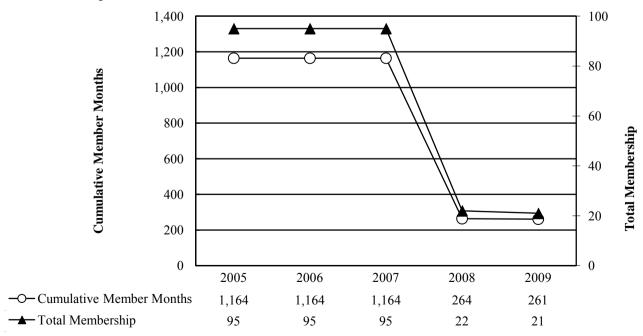


Commercial Average

HealthLink HMO, Inc. dba HealthLink HMO 6

Average Membership

_					□Male	■ Female		
Age	Ma	ıle	Fema	ale				
<1	0	0%	0	0%		Į.	<1	
01-04	0	0%	0	0%		<u>-</u>	01-04	
05-09	0	0%	1	8%			05-09	
10-14	1	11%	3	23%			10-14	
15-19	0	0%	3	23%			15-19	
20-24	1	11%	2	15%			20-24	
25-29	1	11%	0	0%			25-29	•
30-34	0	0%	0	0%			30-34	
35-39	0	0%	0	0%		-	l	4
40-44	0	0%	0	0%		Ę.	35-39	
45-49	2	22%	0	0%		<u> </u>	40-44	•
50-54	2	22%	0	0%			45-49	•
55-59	1	11%	0	0%		-	50-54	
60-64	1	11%	2	15%			55-59	
65-69	0	0%	1	8%			60-64	
70-74	0	0%	1	8%			65-69	
75-79	0	0%	0	0%			70-74	
80 +	0	0%	0	0%		<u> </u>	75-79	
						<u>-</u>		
Total	9	100%	13	100%			80 +	
Average Age of Enrollees =				35.4 Perc	centage of Female Enrollees =	59.1%		
Missouri Commercial Plans				35.4 Miss	souri Commercial Plans	59.1%		
Missouri Medicare				n/a Miss	souri Medicare	n/a		
Missouri Medicaid				n/a Miss	souri Medicaid	n/a		

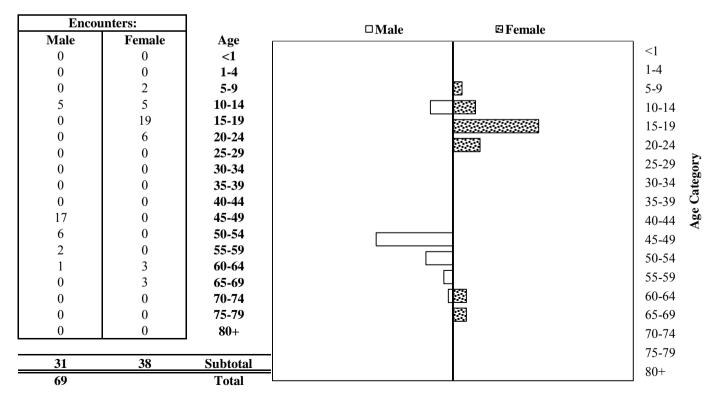


HealthLink HMO, Inc. dba HealthLink HMO 6

General Hospital/Acute Care Facility Utilization by Age and Gender

		Male	;	Female			M	ale	Fer	nale
	<1					Age	Days	Admits	Days	Admits
	1-4					<1	0	0	0	0
						1-4	0	0	0	0
	5-9					5-9	0	0	0	0
	10-14					10-14	0	0	0	0
	15-19					15-19	0	0	0	0
	20-24					20-24	0	0	1	1
2	25-29					25-29	0	0	0	0
Age Category	30-34					30-34	0	0	0	0
at	35-39					35-39	0	0	0	0
Ö	40-44					40-44	0	0	0	0
Ŋ						45-49	0	0	0	0
	45-49					50-54	0	0	0	0
	50-54					55-59	0	0	0	0
	55-59					60-64	0	0	0	0
	60-64					65-69	0	0	0	0
	65-69					70-74	0	0	0	0
	70-74					75-79	0	0	0	0
	75-79					80+	0	0	0	0
	80+									
	00 1	_		_		Subtotal	0	0	1	1
		□ Days	□Admits	□Days	□Admits	Total	1	1		

Ambulatory Utilization by Age and Gender



Holding Company:

Anthem Holding Corporation

Main Administrative Office Mailing Address:

1831 Chestnut Street St. Louis MO 63103-2275 (314) 923-4444

Incorporated: May 28, 1987

Admitted to Missouri: July 1, 1991

Accreditation/Expiration Date: NCQA / December 24, 2010

State of Domicile: Missouri

% of Missouri Business: 8.4%

Tax Status: For Profit

2009 Missouri Enrollment:

Total Missouri member months for the year:

1,079,366

Missouri members at the end of the year:

85.639

2009 Plan Wide Enrollment:

Total Plan Wide member months for the year:

1,079,653

Plan Wide members at the end of the year:

85,639

2009 Year-End Officers:

President: Dennis Albert Matheis Secretary: Kathleen Susan Kiefer

Chief Financial Officer: Wayne S. DeVeydt Chief Medical Officer: Sam Nussbaum

Other Officers:2009 Year-End Directors:Robert David KretschmerWayne Scott DeVeydt

Joseph Patrick Murray Dennis William Matheis

Missouri Counties in Service Area:

Audrain, Barry, Barton, Boone, Callaway, Camden, Cedar, Chariton, Christian, Cole, Cooper, Crawford, Dade, Dallas, Douglas, Franklin, Gasconade, Greene, Hickory, Howard, Jasper, Jefferson, Laclede, Lawrence, Lincoln, Macon, Maries, McDonald, Miller, Moniteau, Monroe, Montgomery, Morgan, Newton, Osage, Ozark, Phelps, Pike, Polk, Pulaski, Randolph, St. Charles, St. Francois, St. Louis City, St. Louis County, Ste. Genevieve, Stone, Taney, Texas, Warren, Washington, Webster, Wright

Kansas Counties in Service Area:

None

Illinois Counties in Service Area:

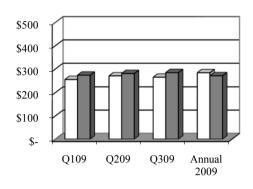
Madison, Monroe, St. Clair



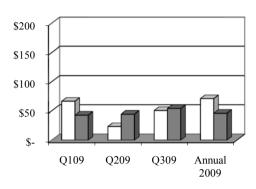
- Commercial Product

Missouri Costs Comparison 19

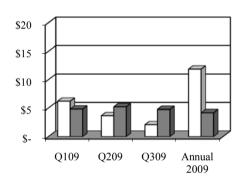
Total Per Member Per Month (PMPM) Costs



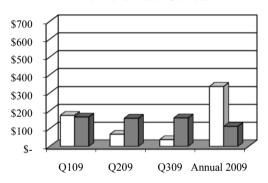
Prescription Drug PMPM Costs



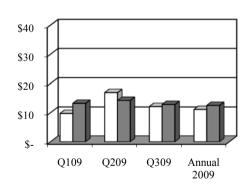
Mental Health PMPM Costs



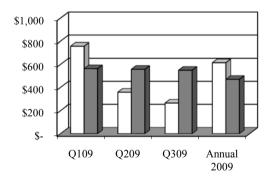
Average Cost per Encounter for Mental Health Services



Emergency Room PMPM Costs



Average Cost per Encounter for Emergency Room Services



HMO Missouri, Inc. dba Anthem Blue Cross & Blue Shield

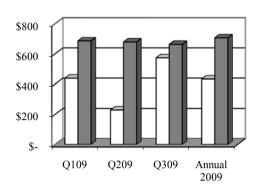


Commercial Average

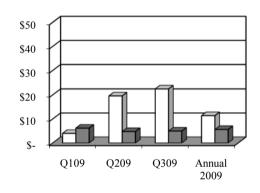
- Medicare Product

Missouri Costs Comparison 19

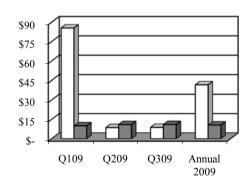
Total Per Member Per Month (PMPM) Costs



Mental Health PMPM Costs

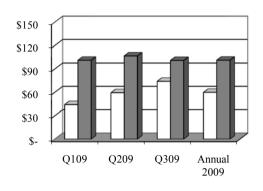


Emergency Room PMPM Costs

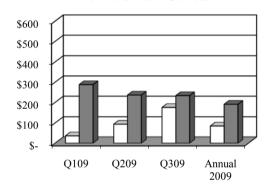


HMO Missouri, Inc. dba Anthem Blue Cross & Blue Shield

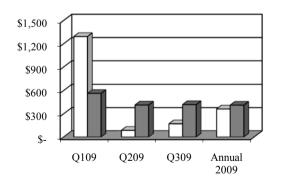
Prescription Drug PMPM Costs



Average Cost per Encounter for Mental Health Services



Average Cost per Encounter for Emergency Room Services

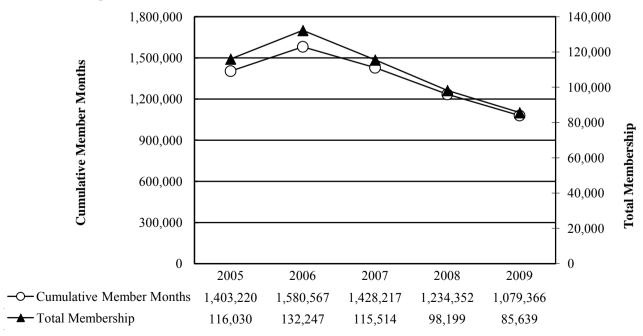


Medicare Average²

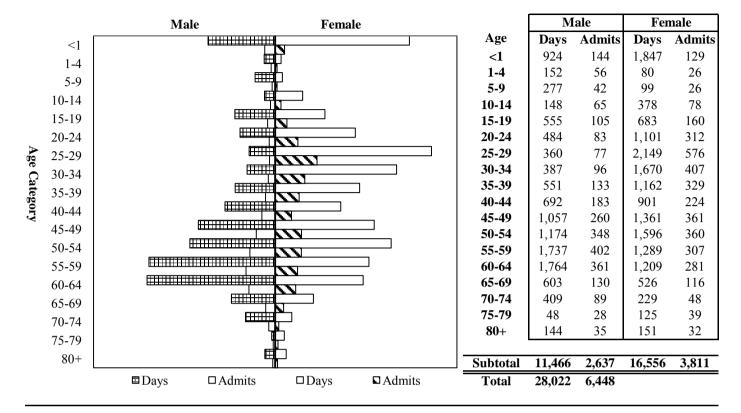
Average Membership

ı	1					□Male	□ Female		
Age	Ma	ıle	Fem	ale			(Caralla		
<1	413	1%	407	1%					<1
01-04	1,845	4%	1,766	4%					01-04
05-09	2,588	6%	2,471	6%	Γ				05-09
10-14	2,791	7%	2,731	6%					10-14
15-19	3,131	7%	2,997	7%				' 	15-19
20-24	2,939	7%	2,873	7%	<u> </u>			[편 [편	20-24
25-29	3,067	7%	2,991	7%			######################################	<u> </u>	
30-34	3,137	7%	2,763	7%					25-29
35-39	3,384	8%	3,236	8%				<u> </u>	30-34
40-44	3,431	8%	3,541	8%				(4.5.4.4.4.4.4.4.4.4.4.4.4.4.4.4.4.4.4.4	35-39
45-49	4,030	10%	4,245	10%				(*************************************	40-44
50-54	3,850	9%	4,269	10%				7-7-7-7-7-7-7-7-7-7-7-7-7-7-7-7-7-7-7-	45-49
55-59	3,558	8%	3,755	9%				71	50-54
60-64	2,568	6%	2,652	6%			# 1	**************************************	55-59
65-69	859	2%	776	2%			Francisco de Carte	<u> </u>	
70-74	369	1%	326	1%	L				60-64
75-79	171	0%	144	0%					65-69
80 +	86	0%	114	0%					70-74
•									75-79
Total	42,217	100%	42,057	100%			頂		80 +
	·		·				- 4		
Average	Age of I	Enrollees	s =		35.4	Percentage	e of Female Enrollees =	49.9%	
Missouri	Commerc	cial Plans	3		35.4	Missouri C	Commercial Plans	49.9%	
Missouri	Medicare	;			68.2	Missouri M	ledicare	61.9%	
Missouri	Medicaid	l			n/a	Missouri M	ledicaid	n/a	

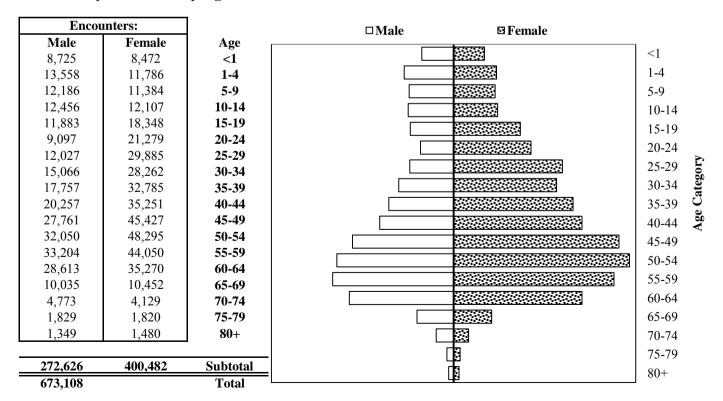
Missouri Membership Trends



General Hospital/Acute Care Facility Utilization by Age and Gender



Ambulatory Utilization by Age and Gender



Holding Company:

Humana, Inc.

Main Administrative Office Mailing Address:

321 West Main Street, 12th Floor Louisville KY 40202

(502) 580-1000

Incorporated: August 23, 1982

Admitted to Missouri: July 1, 1991

Accreditation/Expiration Date: NCQA / December 15, 2009

State of Domicile: Kentucky

% of Missouri Business: 91.8%

Tax Status: For Profit

Missouri Counties in Service Area:

2009 Missouri Enrollment:

Total Missouri member months for the year:

230,577

Missouri members at the end of the year:

19.369

2009 Plan Wide Enrollment:

Total Plan Wide member months for the year:

4,688,908

Plan Wide members at the end of the year:

365,674

2009 Year-End Officers:

President: Michael B. McCallister

Secretary: Joan O. Lenahan

Chief Financial Officer: James H. Bloem

Chief Medical Officer: Melissa L. Weaver, M.D.

2009 Year-End Directors: Other Officers:

Randa Lynn Anderson-Stice Michael Benedict McCallister

Jeffrey Bergin Bringardner James Elmer Murrray

FRANKLIN

WAYNE

SHANNO

OREGON

RIPLEY

TEXAS

John Gregory Catron

Bates, Buchanan, Caldwell, Carroll, Cass, Clay, Clinton, Henry, Jackson, Johnson, Lafayette, Platte, Ray

Kansas Counties in Service Area:

Atchison, Jefferson, Johnson, Linn, Leavenwo WORTH PUTNAM MERCI OTLAN CLARK ADAIR Illinois Counties in Service Area: LEWIS None DEKAI LINN MACON MARION CHARITO AUDRAIN LAFAYETT JACKSO CASS OSAGE BATES MILLER MARIES ST CLAIR HICKORY CEDAR

LACLED

WEBSTER

DOUGLAS

OZARK

POLK

GREENE

TANEY

DADE

BARTON

JASPER

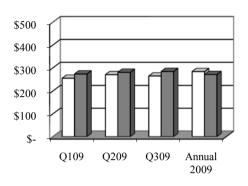
NEWTON

COONALD

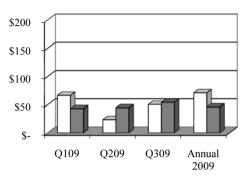
- Commercial Product

Missouri Costs Comparison 19

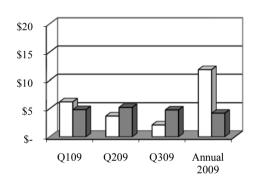
Total Per Member Per Month (PMPM) Costs



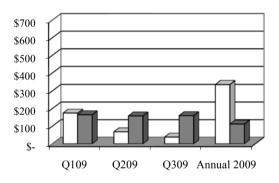
Prescription Drug PMPM Costs



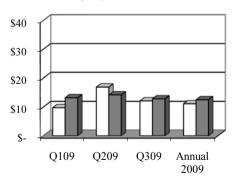
Mental Health PMPM Costs



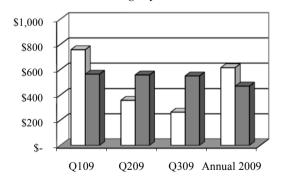
Average Cost per Encounter for Mental Health Services



Emergency Room PMPM Costs



Average Cost per Encounter for Emergency Room Services



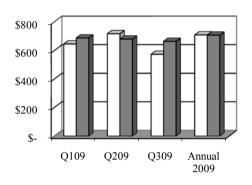
Humana Health Plan, Inc.

Commercial Average

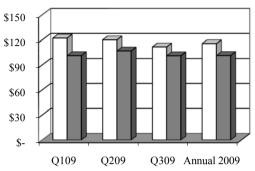
- Medicare Product

Missouri Costs Comparison 19

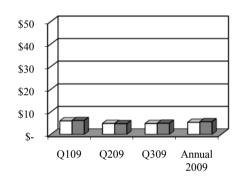
Total Per Member Per Month (PMPM) Costs



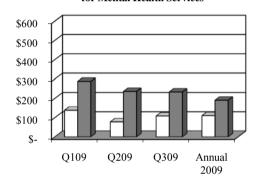
Prescription Drug PMPM Costs



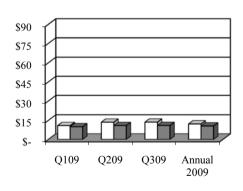
Mental Health PMPM Costs



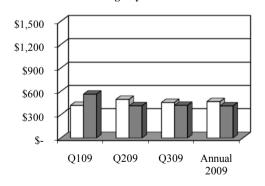
Average Cost per Encounter for Mental Health Services



Emergency Room PMPM Costs



Average Cost per Encounter for Emergency Room Services



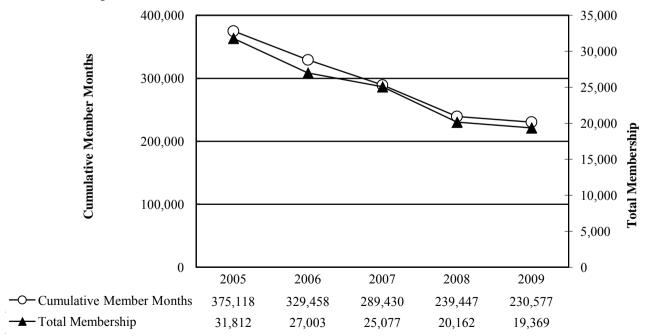
Humana Health Plan, Inc.

Medicare Average²

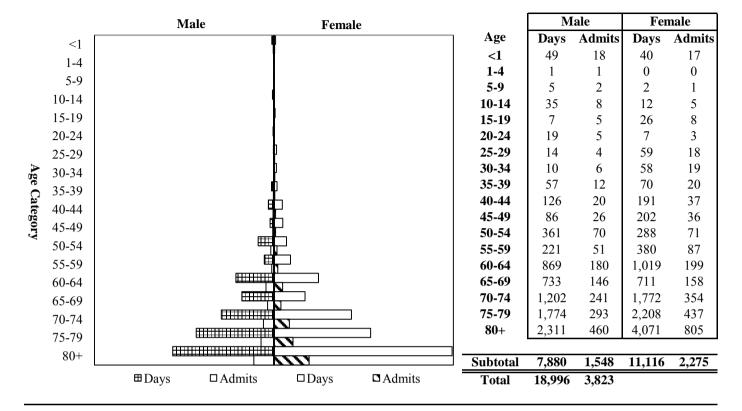
Average Membership

·					□Male □Female		
Age	Ma	le	Fem	ale	<u>f</u>	<1	
<1	21	0%	19	0%		01-04	
01-04	249	3%	250	2%	F2524	1	
05-09	3	0%	3	0%		05-09	
10-14	279	3%	213	2%		10-14	
15-19	290	4%	287	3%	2888	15-19	
20-24	120	1%	127	1%		20-24	
25-29	100	1%	109	1%		25-29	•
30-34	144	2%	168	2%		30-34	
35-39	201	2%	258	2%		35-39	
40-44	252	3%	324	3%		40-44	(
45-49	340	4%	448	4%		I -	
50-54	410	5%	514	5%		45-49	
55-59	442	5%	512	5%	223000	50-54	
60-64	1,182	15%	1,611	15%		55-59	
65-69	1,273	16%	1,769	16%		60-64	
70-74	1,192	15%	1,737	16%		65-69	
75-79	1,278	16%	2,158	19%		70-74	
80 +	338	4%	601	5%			
Total	Q 11 <i>1</i>	100%	11,108	100%	5555555	80 +	
1 otat	0,114	100 70	11,100	100 /0			
Average	Age of I	Enrollees	s =		59.9 Percentage of Female Enrollees = 57.	3%	
Missouri	Commerc	cial Plans	5		38.7 Missouri Commercial Plans 53.	5%	
Missouri	Medicare	;			69.5 Missouri Medicare 59.	7%	
Missouri	Medicaid	l			n/a Missouri Medicaid n.	'a	

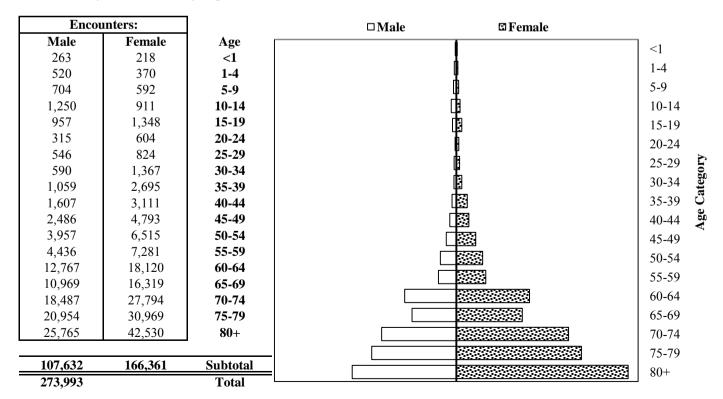
Missouri Membership Trends



General Hospital/Acute Care Facility Utilization by Age and Gender



Ambulatory Utilization by Age and Gender



Holding Company:

Sisters of Mercy Health System

Main Administrative Office Mailing Address:

14528 S. Outer 40, Suite 300 Chesterfield MO 63017-5705

(314) 214-8100

Incorporated: October 17, 1994

Admitted to Missouri: March 14, 1996

Accreditation/Expiration Date: N/A

State of Domicile: Missouri

100.0% % of Missouri Business:

Tax Status: For Profit

Missouri Counties in Service Area:

2009 Missouri Enrollment:

Total Missouri member months for the year:

439,718

Missouri members at the end of the year:

35.386

2009 Plan Wide Enrollment:

Total Plan Wide member months for the year:

557,752

Plan Wide members at the end of the year:

36,896

2009 Year-End Officers:

President: Christopher M. Knackstedt

Secretary: Charles S. Gilham

Chief Financial Officer: George A. Schneider Chief Medical Officer: Dr. Stephen Spurgeon

Other Officers: 2009 Year-End Directors:

Ronald B. Ashworth Ronald Broughton Ashworth Lynn Britton Margaret Denielle DeNarvaez

Margaret D. Denarvaez

Audrain, Barry, Barton, Benton, Boone, Callaway, Camden, Cedar, Chariton, Christian, Cole, Cooper, Crawford, Dade, Dallas, Dent, Douglas, Franklin, Gasconade, Greene, Henry, Hickory, Howard, Howell, Iron, Jasper, Jefferson, Laclede, Lawrence, Lincoln, Linn, Macon, Madison, Maries, Marion, McDonald, Miller, Moniteau, Monroe, Montgomery, Morgan, Newton, Oregon, Osage, Ozark, Pettis, Phelps, Pike, Polk, Pulaski, Ralls, Randolph, Reynolds, Saline, Shannon, St. Charles, St. Clair, St. Francois, St. Louis City, St. Louis County, Ste. Genevieve, Stone, Taney, Texas, Vernon, Warren, Washington, Webster, Wright

Kansas Counties in Service Area:

None

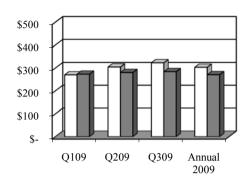
Illinois Counties in Service Area:



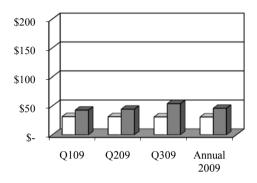
- Commercial Product

Missouri Costs Comparison 19

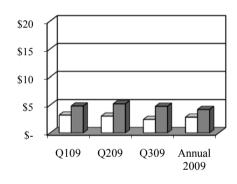
Total Per Member Per Month (PMPM) Costs



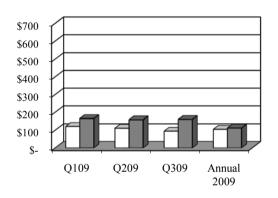
Prescription Drug PMPM Costs



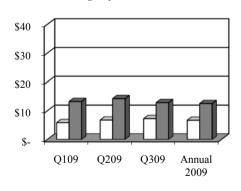
Mental Health PMPM Costs



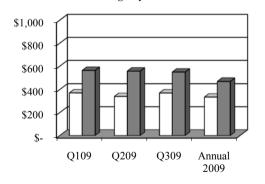
Average Cost per Encounter for Mental Health Services



Emergency Room PMPM Costs



Average Cost per Encounter for Emergency Room Services

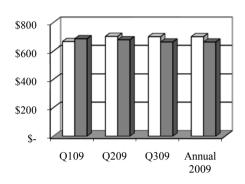


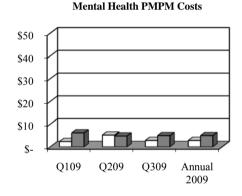
Mercy Health Plans of Missouri, Inc.

- Medicare Product

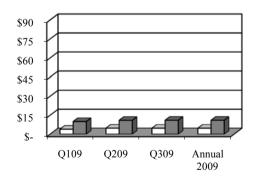
Missouri Costs Comparison 19

Total Per Member Per Month (PMPM) Costs



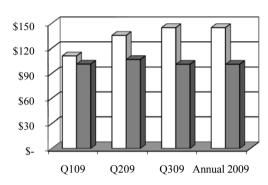


Emergency Room PMPM Costs

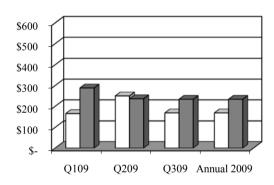


Mercy Health Plans of Missouri, Inc.

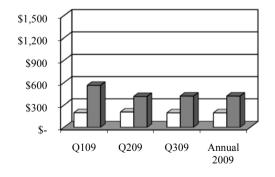
Prescription Drug PMPM Costs



Average Cost per Encounter for Mental Health Services



Average Cost per Encounter for Emergency Room Services

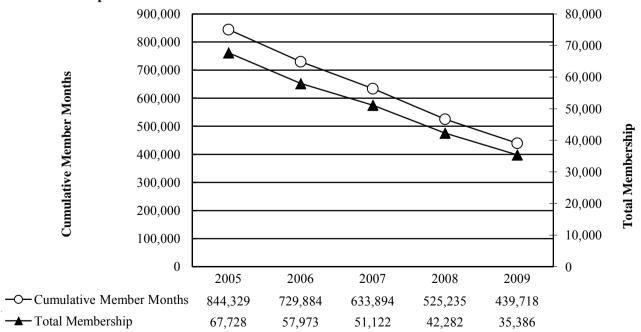


Medicare Average²

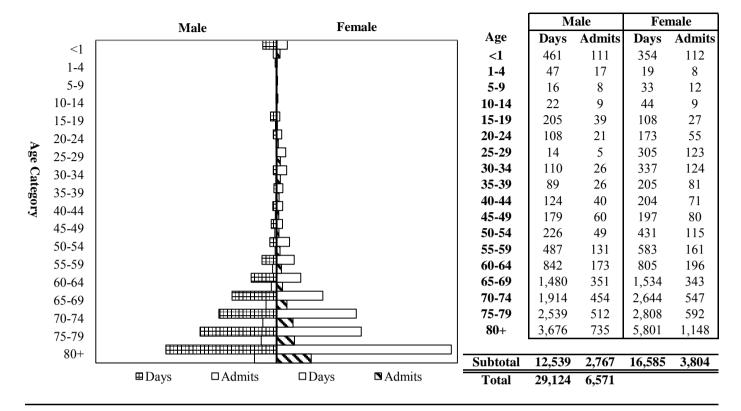
Average Membership

						□Male	□ Female			
Age	Ma	ıle	Fem	ale						
<1	116	1%	103	0%			P		<1	
01-04	501	3%	450	2%			920202		01-04	
05-09	735	5%	682	3%			eccesses.		05-09	
10-14	791	5%	786	4%			Secretaries		10-14	
15-19	848	5%	794	4%					15-19	
20-24	566	4%	655	3%			-		20-24	
25-29	350	2%	678	3%			**************************************		25-29	Categories
30-34	444	3%	751	4%		_	<u> </u>			gor
35-39	531	3%	860	4%					30-34	ıte
40-44	613	4%	867	4%		<u></u>			35-39	
45-49	714	4%	1,025	5%			**************************************		40-44	Age
50-54	727	5%	1,176	6%			500000000000000000000000000000000000000		45-49	⋖
55-59	911	6%	1,303	6%					50-54	
60-64	1,122	7%	1,415	7%					55-59	
65-69	1,636	10%	1,966	9%					60-64	
70-74	2,011	13%	2,438	12%				হব	65-69	
75-79	1,690	11%	2,010	10%	l г			24242424 [4]4[4]4[4]	70-74	
80 +	1,607	10%	2,770	13%						
									75-79	
Total	15,913	100%	20,729	100%			<u> </u>	*******	80 +	
'										
Average	Age of I	Enrollees	s =		53.2	Percentag	ge of Female Enrollees =	56.6%		
Missouri	Commer	cial Plans	3		37.2	Missouri (Commercial Plans	56.6%		
Missouri	Medicare	•			74.9	Missouri I	Medicare	56.5%		
Missouri	Medicaio	i			n/a	Missouri I	Medicaid	n/a		

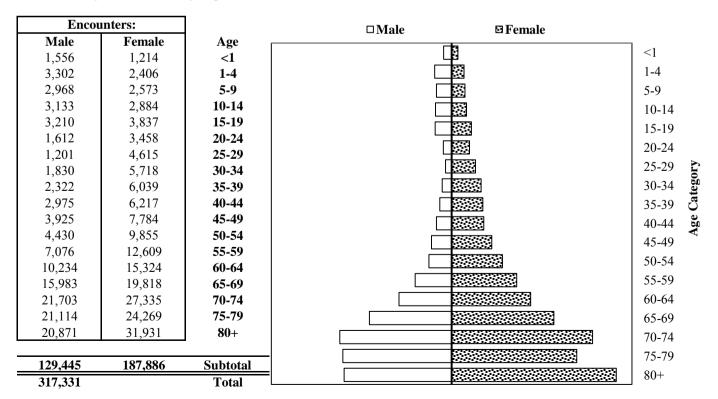
Missouri Membership Trends



General Hospital/Acute Care Facility Utilization by Age and Gender



Ambulatory Utilization by Age and Gender



Holding Company:

Aetna, Inc.

Main Administrative Office Mailing Address:

2404 Forum Blvd Columbia MO 65203 (573) 441-2100

Incorporated: July 27, 2006

Admitted to Missouri: March 8, 2007

Accreditation/Expiration Date: N/A

State of Domicile: Missouri

% of Missouri Business: 85.6%

Tax Status: For Profit

2009 Missouri Enrollment:

Total Missouri member months for the year:

488,028

Missouri members at the end of the year:

47,318

2009 Plan Wide Enrollment:

Total Plan Wide member months for the year:

507,325

Plan Wide members at the end of the year:

46,140

2009 Year-End Officers:

President: Thomas Kelly Secretary: Michele Matiski

Chief Financial Officer: Brian Fischer Chief Medical Officer: Dr. Andrew Matera

Other Officers: 2009 Year-End Directors:

Pamela Johnson Thomas Laurence Kelly

Coleen Hines Kivlahan, M.D.

Missouri Counties in Service Area:

Adair, Andrew, Atchison, Audrain, Barry, Barton, Bates, Benton, Boone, Buchanan, Caldwell, Callaway, Camden, Carroll, Cass, Cedar, Chariton, Christian, Clark, Clay, Clinton, Cole, Cooper, Dade, Dallas, Daviess, De Kalb, Douglas, Franklin, Gasconade, Gentry, Greene, Grundy, Harrison, Henry, Hickory, Holt, Howard, Howell, Jackson, Jasper, Jefferson, Johnson, Knox, Laclede, Lafayette, Lawrence, Lewis, Lincoln, Linn, Livingston, Macon, Madison, Maries, Marion, Mcdonald, Mercer, Miller, Moniteau, Monroe, Montgomery, Morgan, Newton, Nodaway, Osage, Ozark, Perry, Pettis, Phelps, Pike, Platte, Polk, Pulaski, Putnam, Ralls, Randolph, Ray, Saline, Schuyler, Scotland, Shelby, St. Charles, St. Clair, St. Francois, St. Louis, St. Louis City, Ste. Genevieve, Stone, Sullivan, Taney, Texas, Vernon, Warren, Washington, Webster, Worth, Wright

Kansas Counties in Service Area:

None

Illinois Counties in Service Area:

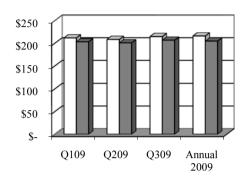
None



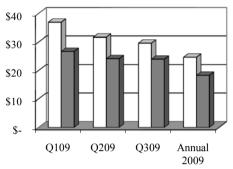
- Medicaid Product

Missouri Costs Comparison 19

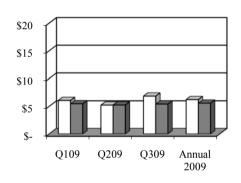
Total Per Member Per Month (PMPM) Costs



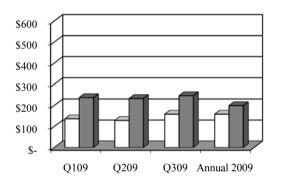
Prescription Drug PMPM Costs



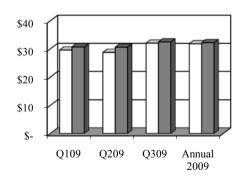
Mental Health PMPM Costs



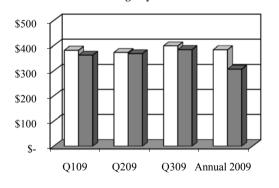
Average Cost per Encounter for Mental Health Services



Emergency Room PMPM Costs



Average Cost per Encounter for Emergency Room Services



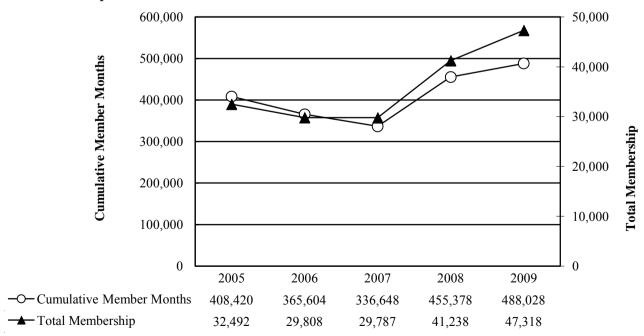
Missouri Care, Inc.

Medicaid Average

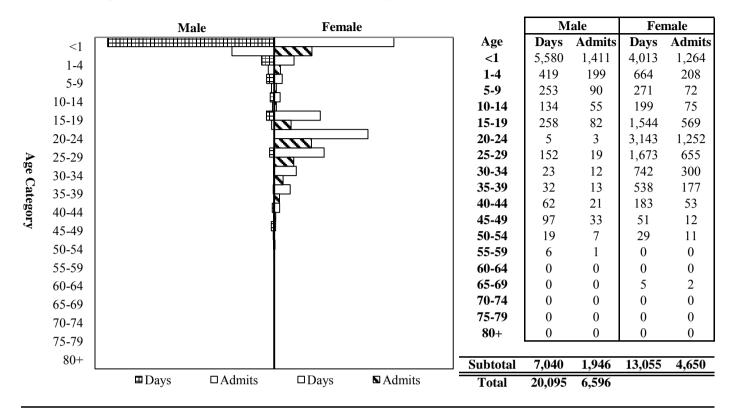
Average Membership

1	1					□Male	□ Female			
Age	Age Male		Fem	ale						
<1	1,506	8%	1,451	6%					<1	
01-04	4,806	26%	4,707	21%					01-04	
05-09	4,719	26%	4,435	20%				33333	05-09	
10-14	3,752	21%	3,652	16%					10-14	
15-19	2,665	15%	3,190	14%					15-19	
20-24	151	1%	1,792	8%			Teccococococo		20-24	70
25-29	174	1%	1,435	6%					25-29	Categories
30-34	190	1%	850	4%			-			9
35-39	123	1%	512	2%					30-34	ıteş
40-44	101	1%	229	1%					35-39	
45-49	56	0%	91	0%					40-44	Age
50-54	28	0%	34	0%			•		45-49	\blacksquare
55-59	6	0%	11	0%			į.		50-54	
60-64	1	0%	2	0%			F		55-59	
65-69	0	0%	0	0%			ļ.		60-64	
70-74	0	0%	0	0%			ţ		65-69	
75-79	0	0%	0	0%			t		70-74	
80 +	0	0%	0	0%			ŀ		75-79	
							F			
Total	18,278	100%	22,391	100%			<u>t</u>		80 +	
Average	0				10.8	Percentage	of Female Enrollees =	55.1%		
Missouri	Commerc	cial Plans	3		n/a	Missouri Co	mmercial Plans	n/a		
Missouri	Medicare	;			n/a	Missouri Me	edicare	n/a		
Missouri	Medicaid	l			10.8	Missouri Me	edicaid	55.1%		

Missouri Membership Trends



General Hospital/Acute Care Facility Utilization by Age and Gender



Ambulatory Utilization by Age and Gender

	Encou	ınters:		□Male □ Female		
Ī	Male	Female	Age	noonnoonn	<1	
	30,453	25,578	<1	(0.000.000.000.000.000.000.000.000.000.		
	34,854	32,973	1-4		1-4	
	26,358	22,960	5-9		5-9	
	19,937	21,076	10-14		10-14	
	13,303	29,735	15-19		15-19	
	632	28,705	20-24	V25505555555555555555555555555555555555	20-24	
	1,147	20,368	25-29		25-29	>
	1,507	12,072	30-34			Category
	1,078	7,325	35-39		30-34	ate
	1,101	3,484	40-44		35-39	
	879	1,305	45-49		40-44	Age
	389	703	50-54		45-49	4
	160	138	55-59	# #	50-54	
	55	21	60-64	!		
	0	14	65-69		55-59	
	0	14	70-74		60-64	
	0	0	75-79		65-69	
L	0	0	80+		70-74	
_	121 052	206 471	Cubtotal	.	75-79	
=	131,853 338,324	206,471	Subtotal Total	:	80+	

Holding Company:

UnitedHealth Group Inc.

Main Administrative Office Mailing Address:

13655 Riverport Drive, PO Box 2560 Maryland Heights MO 63043-8560 (314) 592-7000

Incorporated: February 26, 1985

Admitted to Missouri: October 1, 1996

Accreditation/Expiration Date: NCQA / January 20, 2009

State of Domicile: Missouri

% of Missouri Business: 34.3%

Tax Status: For Profit

Missouri Counties in Service Area:

2009 Missouri Enrollment:

Total Missouri member months for the year:

530,874

Missouri members at the end of the year:

44.129

2009 Plan Wide Enrollment:

Total Plan Wide member months for the year:

715,249

Plan Wide members at the end of the year:

59,515

2009 Year-End Officers:

President: Holly Elizabeth Steinbrecher Secretary: Christina Regina Palme-Krizak Chief Financial Officer: Justin J Roth

Chief Medical Officer: Leonard Wilkerson DO

Other Officers: 2009 Year-End Directors:

Thomas Joseph Quirk Justin J Roth Keith Hallock Steven Craig Walli

Juanita Valarae Bolland Luis

Audrain, Barry, Barton, Boone, Butler, Callaway, Camden, Carter, Cass, Chariton, Christian, Clay, Cole, Cooper, Crawford, Dade, Dallas, Dent, Douglas, Franklin, Gasconade, Greene, Howard, Howell, Iron, Jackson, Jasper, Jefferson, Johnson, Laclede, Lafayette, Lawrence, Lincoln, Macon, Madison, Maries, McDonald, Miller, Moniteau, Monroe, Montgomery, Morgan, Newton, Osage, Ozark, Perry, Pettis, Phelps, Pike, Platte, Polk, Pulaski, Randolph, Ray, Reynolds, Ripley, Saline, St. Charles, St. Francois, St. Louis City, St. Louis County, Ste. Genevieve, Stone, Taney, Texas, Warren, Washington, Wayne, Webster, Wright

Kansas Counties in Service Area:

Anderson, Atchison, Douglas, Franklin, Jackson,

Illinois Counties in Service Area:

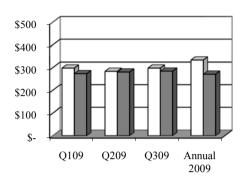
Bond, Calhoun, Clinton, Greene, Jersey, Macoupin, Madison, Monroe, Montgomery, Randolph, St. Clair, Williamson



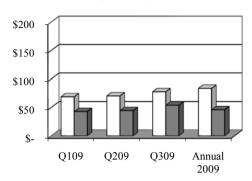
- Commercial Product

Missouri Costs Comparison 19

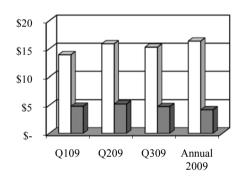
Total Per Member Per Month (PMPM) Costs



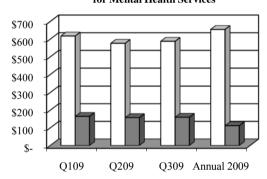
Prescription Drug PMPM Costs



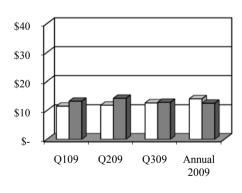
Mental Health PMPM Costs



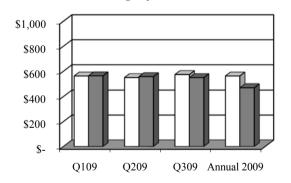
Average Cost per Encounter for Mental Health Services



Emergency Room PMPM Costs



Average Cost per Encounter for Emergency Room Services



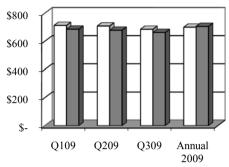
UnitedHealthcare of the Midwest, Inc.

Commercial Average

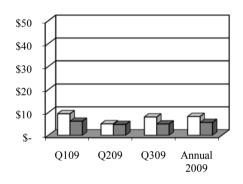
- Medicare Product

Missouri Costs Comparison 19

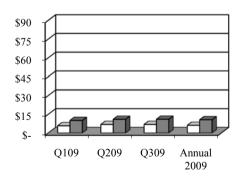
Total Per Member Per Month (PMPM) Costs





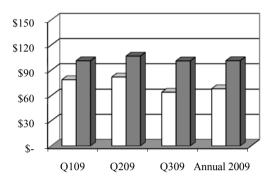


Emergency Room PMPM Costs

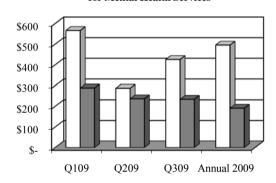


UnitedHealthcare of the Midwest, Inc.

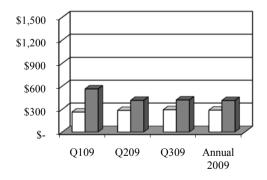
Prescription Drug PMPM Costs



Average Cost per Encounter for Mental Health Services



Average Cost per Encounter for Emergency Room Services

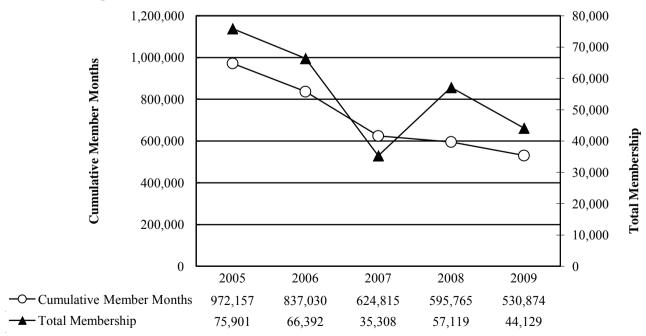


Medicare Average²

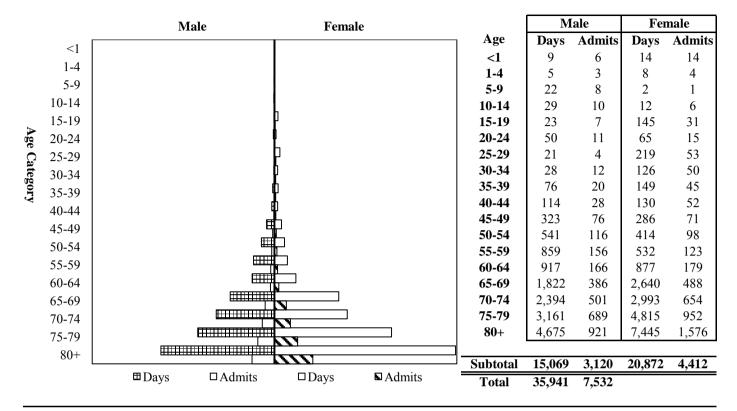
Average Membership

					$\Box \mathbf{N}$	Iale	□ Female		
Age	Ma	ıle	Fem	ale		ılı.			<1
<1	47	0%	56	0%		. [.	1		01-04
01-04	293	2%	292	1%			 		
05-09	476	2%	422	2%			3		05-09
10-14	549	3%	507	2%			<u>원</u> 		10-14
15-19	625	3%	577	2%					15-19
20-24	320	2%	316	1%					20-24
25-29	187	1%	273	1%		Œ			25-29
30-34	305	2%	393	2%			_		25-29 30-34 35-39
35-39	417	2%	538	2%			- 캠		35-39
40-44	539	3%	678	3%					
45-49	708	4%	809	3%			<u> </u>		-
50-54	820	4%	898	4%					13 17
55-59	806	4%	920	4%					50-54
60-64	783	4%	861	3%			64644 64644		55-59
65-69	2,589	14%	3,318	13%					60-64
70-74	3,061	16%	3,986	16%		K:			65-69
75-79	3,264	17%	4,309	17%		5:			70-74
80 +	3,380	18%	5,973	24%		5:			75-79
	10.1.0	1000/		10001		50			80 +
Total	19,169	100%	25,126	100%		<u> </u>	<u></u>		00 1
Average	Age of I	Enrollees	i =		63.6	Percentage of F	emale Enrollees =	56.7%	
U	Commer				34.0	Missouri Comme		53.2%	
	Medicare		•		74.2	Missouri Medica		58.0%	
	Medicaio				n/a	Missouri Medica		n/a	
14112200111	iviculcal	ı			11/ a	iviissouri iviculca	iu	11/ a	

Missouri Membership Trends



General Hospital/Acute Care Facility Utilization by Age and Gender



Ambulatory Utilization by Age and Gender

Encou	ınters:]	□Male		
Male	Female	Age	= remare	.1	
637	671	<1		<1	
1,468	1,550	1-4	↓	1-4	
1,768	1,589	5-9		5-9	
2,054	1,783	10-14		10-14	
2,136	2,812	15-19		15-19	
714	1,234	20-24	A A	20-24	
615	1,853	25-29			
946	2,736	30-34		25-29	ÖĽ
1,625	3,807	35-39		30-34	Category
2,252	4,618	40-44		35-39	Cat
3,315	5,343	45-49		40-44	Age (
4,282	7,455	50-54		45-49	Æ
5,025	6,477	55-59		50-54	
5,468	7,011	60-64			
8,928	12,841	65-69		55-59	
10,975	13,914	70-74		60-64	
13,058	18,127	75-79		65-69	
62,640	87,889	80+		70-74	
				75-79	
127,906	181,710	Subtotal		80+	
309,616		Total		00.	

Enrollment by Regions & Metropolitan Statistical Areas (MSAs)

All regional enrollment data comes from the 2009 Annual Managed Care Supplemental filing unless otherwise noted.

This s ection p resents en rollment i n co mmercial H MO p lans, co mmercial p oint-of-service (POS) p lans, Med icare p lans and Medicaid plans.

This information EXCLUDES:

- 1. enrollment of persons in preferred provider organizations (PPOs) and
- 2. enrollment of persons in self-funded employer plans for which HMOs or their affiliates provide administrative services.

POS plans differ from standard HMO service plans by providing members the option to receive services from providers that are outside the H MO's designated provider network. In the 1990s, POS plans were generally more expensive because of the perception that access to non-participating providers was all uxury and an optional benefit. Over time, however, POS plans became a market necessity for HMOs to continue to be able to sell a product that appeals to consumers. In addition, POS plans came down in price because of the ability to impose higher co-payments, co-insurance requirements and/or limit covered benefits. In more recent years, enrollment in POS plans has typically been as great as or greater than enrollment in traditional HMO plans.

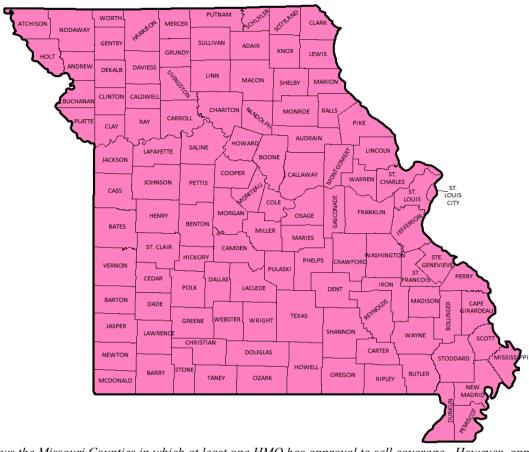
Medicare and Medicaid en rollees are Medicare and Medicaid beneficiaries who en roll in HMOs that have arranged for the provision of health care services under agreements with the Centers for Medicare & Medicaid Services (CMS) and/or the MO HealthNet Division.

Companies are allowed to report enrollment based either on enrollees' residence or on enrollees' place of employment (in the case of enrollment under an employer group contract), which is commonly referred to as the "Live or Work Rule". Companies are required to report enrollment for the Managed C are S upplement in the same manner they reported enrollment for the annual financial statement.

However, total enrollment reported in the Managed Care Supplement filing will vary from total enrollment reported in the financial statement. The Managed Care Supplement is submitted to DIFP at a later date than the financial statement. Additional time between filings allows the companies to present the most updated enrollment numbers, accounting for additional information regarding new enrollees and dis-enrollments. DIFP requires an explanation of any variation between the financial statement and the Managed Care Supplement that exceeds 5 percent.

Metropolitan Statistical Areas are defined by the U.S. Office of Management and Budget. An MSA is: 1) a county or group of contiguous counties that contains at least one city of 50,000 inhabitants or more, or 2) an urbanized area of at least 50,000 inhabitants and a total MSA population of at least 100,000 inhabitants. The contiguous counties are included in an MSA if, according to certain criteria, they are essentially metropolitan in character and are socially and economically integrated with the central city or cities.

Missouri Counties with HMOs 10



This map shows the Missouri Counties in which at least one HMO has approval to sell coverage. However, approval to sell coverage does not mean any HMO actually sells coverage. Page 169 shows a map with actual marketing activity. Pages 172 through 203 (Regions and MSAs) provide similar information by HMO.

County	# of HMO's	County	# of HMO's
Adair	4	Clay	13
Andrew	6	Clinton	8 8 7 7 7 9
Atchison	3	Cole	8
Audrain	7	Cooper	7
Barry	10	Crawford	7
Barton	7	Dade	9
Bates	5	Dallas	10
Benton	5	Daviess	6
Bollinger	1	DeKalb	6
Boone	8	Dent	5
Buchanan	9	Douglas	9
Butler	4	Dunklin	2
Caldwell	6	Franklin	10
Callaway	8 8 2 7	Gasconade	6 5 9 2 10 8
Camden	8	Gentry	6 11 6 6
Cape Girardeau	2	Greene	11
Carroll	7	Grundy	6
Carter	4	Harrison	6
Cass	13	Henry	10
Cedar	13 9 7	Hickory	7
Chariton	7	Holt	4
Christian	11	Howard	4 7 5
Clark	3	Howell	5

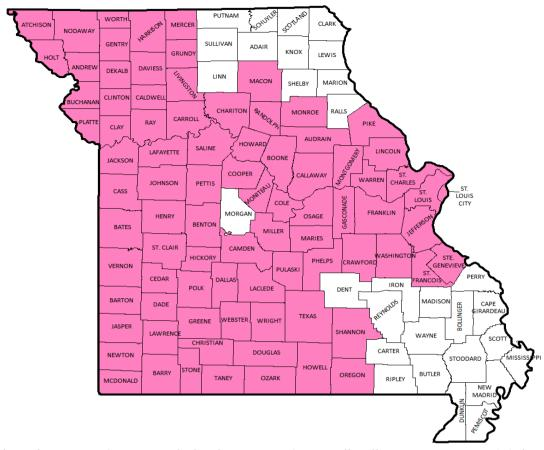
County	# of HMO's
Iron	6
Jackson	13
Jasper	10
Jefferson	12
Johnson	11
Knox	4
Laclede	9
Lafayette	13
Lawrence	11
Lewis	3
Lincoln	3 9 5 6 7 7 7
Linn	5
Livingston	6
Macon	7
Madison	7
Maries	7
Marion	4
McDonald	9
Mercer	5
Miller	9 5 8 2 8
Mississippi	2
Moniteau	8
Monroe	7

County	# of HMO's
Montgomery	8
Morgan	7
New Madrid	3
Newton	3 11
Nodaway	3
Oregon	3 8
Osage	8
Ozark	6
Pemiscot	3
Perry	6
Pettis	7
Phelps	6
Pike	8
Platte	13
Polk	11
Pulaski	6
Putnam	5
Ralls	4
Randolph	7
Ray	13
Reynolds	5 3 8
Ripley	3
Saline	8

County	# of HMO's
Schuyler	4
Scotland	3
Scott	2
Shannon	5
Shelby	3
St. Charles	12
St. Clair	8
St. Francois	9
St. Louis County	12
St. Louis City	12
Ste. Genevieve	9
Stoddard	2
Stone	9
Sullivan	5
Taney	9 2 9 5 6 5 7
Texas	5
Vernon	7
Warren	9
Washington	
Wayne	4
Webster	11
Worth	4
Wright	9

Missouri Counties with Active Commercial Marketing 5

(excluding Medicaid Companies)



This map shows the Missouri Counties in which at least one HMO is actually selling coverage. Pages 172 through 203 (Regions and MSAs) show similar information by HMO.

County
Adair
Andrew
Atchison
Audrain
Barry
Barton
Bates
Benton
Bollinger
Boone
Buchanan
Butler
Caldwell
Callaway
Camden
Cape Girardeau
Carroll
Carter
Cass
Cedar
Chariton
Christian
Clark

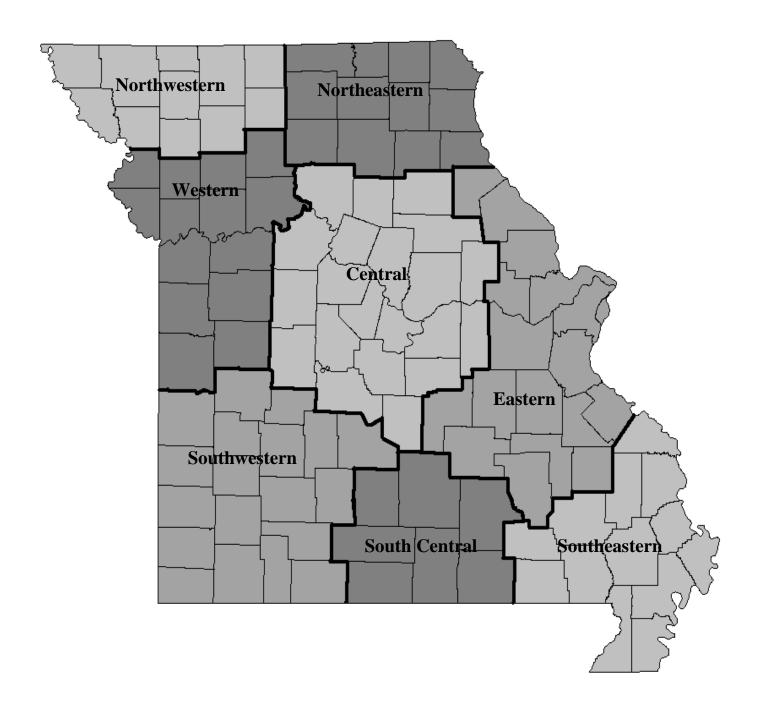
County	
Clay	
Clinton	
Cole	
Cooper	
Crawford	
Dade	
Dallas	
Daviess	
DeKalb	
Dent	
Douglas	
Dunklin	
Franklin	
Gasconade	
Gentry	
Greene	
Grundy	ı
Harrison	
Henry	
Hickory	
Holt	
Howard	
Howell	ı

County						
Iron						
Jackson						
Jasper						
Jefferson						
Johnson						
Knox						
Laclede						
Lafayette						
Lawrence						
Lewis						
Lincoln						
Linn						
Livingston						
Macon						
Madison						
Maries						
Marion						
McDonald						
Mercer						
Miller						
Mississippi						
Moniteau						
Monroe						

County						
Montgomery						
Morgan						
New Madrid						
Newton						
Nodaway						
Oregon						
Osage						
Ozark						
Pemiscot						
Perry						
Pettis						
Phelps						
Pike						
Platte						
Polk						
Pulaski						
Putnam						
Ralls						
Randolph						
Ray						
Reynolds						
Ripley						
Saline						

County
Schuyler
Scotland
Scott
Shannon
Shelby
St. Charles
St. Clair
St. Francois
St. Louis County
St. Louis City
Ste. Genevieve
Stoddard
Stone
Sullivan
Taney
Texas
Vernon
Warren
Washington
Wayne
Webster
Worth
Wright

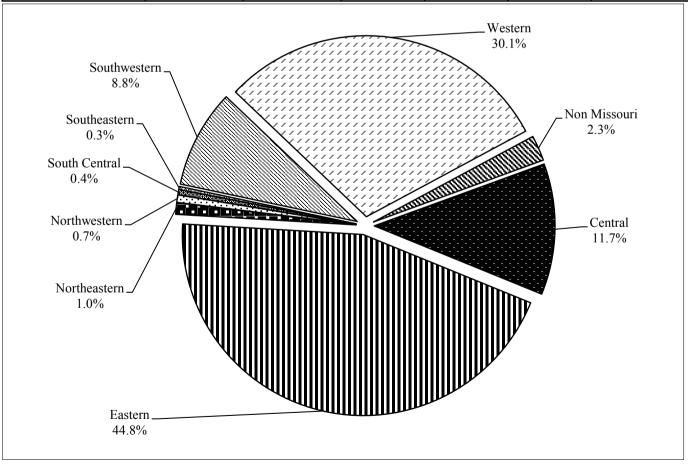
Missouri Geographic Regions



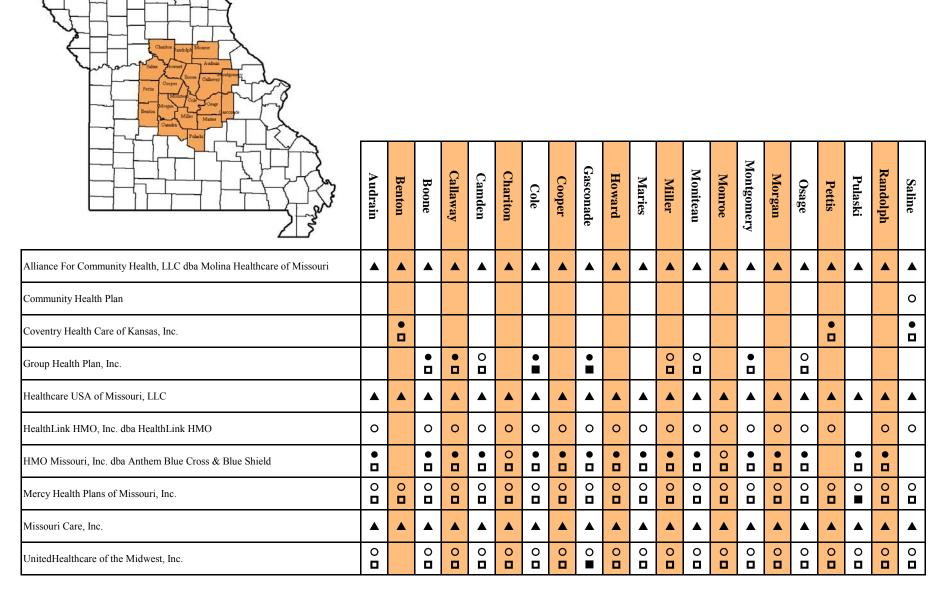
Missouri Total Enrollment in Each Region 5

by Enrollment Classification

Region	HMO Plan Enrollees	POS Plan Enrollees	Medicare Enrollees ²	Medicaid Enrollees	Total Members	% of Missouri Market
Central	7,035	18,991	2,130	64,488	92,644	11.7%
Eastern	43,565	22,848	78,826	209,087	354,326	44.8%
Northeastern	123	722	24	7,160	8,029	1.0%
Northwestern	3,778	68	1,381	17	5,244	0.7%
South Central	2,543	555	338	109	3,545	0.4%
Southeastern	110	104	35	1,836	2,085	0.3%
Southwestern	20,425	21,664	12,296	15,109	69,494	8.8%
Western	95,248	6,108	12,262	124,250	237,868	30.1%
Non Missouri	15,331	2,084	539	83	18,037	2.3%
TOTAL ²	188,158	73,144	107,831	422,139	791,272	100.0%
% of Missouri Market ²	23.8%	9.2%	13.6%	53.3%	100.0%	



Central Region Counties



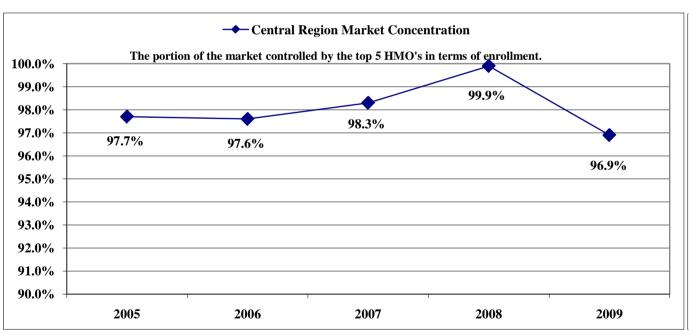
- - Commercial Approved marketing
- Medicare Approved marketing
- ▲ Medicaid Approved marketing

- O Commercial Approved not marketing
- **□** Medicare Approved not marketing
- \triangle Medicaid Approved not marketing

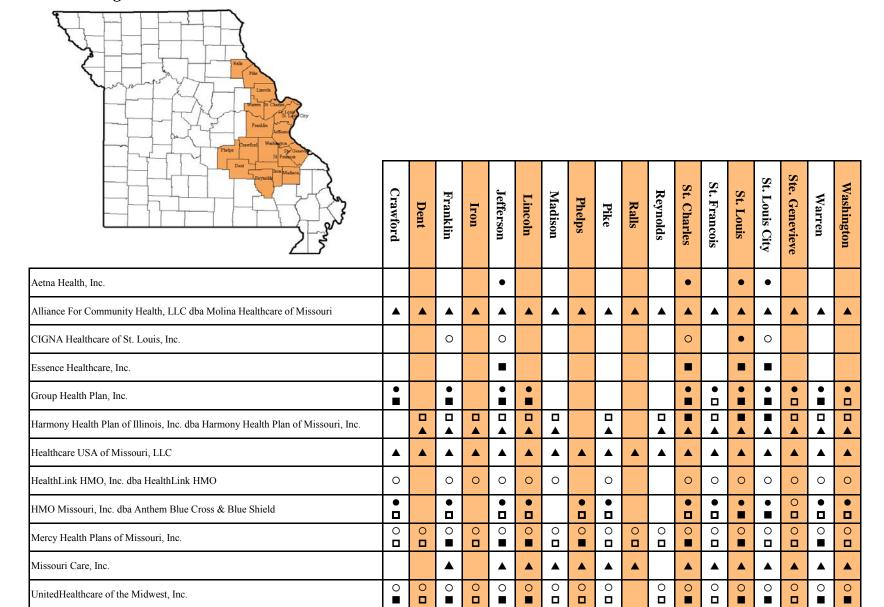
Central Region Enrollment 5

By Company and Enrollment Classification

Health Maintenance Organization	HMO Plan Enrollees	POS Plan Enrollees	Medicare Enrollees ²	Medicaid Enrollees	Total Members	Market Share
Aetna Health, Inc.	3	3	0	0	6	0.0%
Alliance For Community Health, LLC dba Molina Healthcare of Missouri	0	0	0	4,713	4,713	5.1%
Blue-Advantage Plus of Kansas City, Inc. dba Blue-Advantage Plus	0	0	0	110	110	0.1%
Children's Mercy's Family Health Partners, Inc.	0	0	0	44	44	0.0%
CIGNA Healthcare of Ohio, Inc. dba CIGNA Healthcare of Kansas/Missouri	4	0	0	0	4	0.0%
CIGNA Healthcare of St. Louis, Inc.	0	0	0	0	0	0.0%
Community Health Plan	0	0	0	0	0	0.0%
Coventry Health Care of Kansas, Inc.	77	24	13	0	114	0.1%
Cox Health Systems HMO, Inc.	3	9	0	0	12	0.0%
Essence Healthcare, Inc.	0	0	0	0	0	0.0%
Good Health HMO, Inc. dba Blue-Care, Inc.	161	0	0	0	161	0.2%
Group Health Plan, Inc.	91	357	256	0	704	0.8%
Harmony Health Plan of Illinois, Inc. dba Harmony Health Plan of Missouri	0	0	0	117	117	0.1%
Healthcare USA of Missouri, LLC	0	0	0	24,690	24,690	26.7%
HealthLink HMO, Inc. dba HealthLink HMO	0	0	0	0	0	0.0%
HMO Missouri, Inc. dba Anthem Blue Cross & Blue Shield	4,917	18,471	0	0	23,388	25.2%
Humana Health Plan, Inc.	710	8	1,480	0	2,198	2.4%
Mercy Health Plans of Missouri, Inc.	336	119	74	0	529	0.6%
Missouri Care, Inc.	0	0	0	34,814	34,814	37.6%
UnitedHealthcare of the Midwest, Inc.	733	0	307	0	1,040	1.1%
TOTAL	7,035	18,991	2,130	64,488	92,644	100.0%



Eastern Region Counties



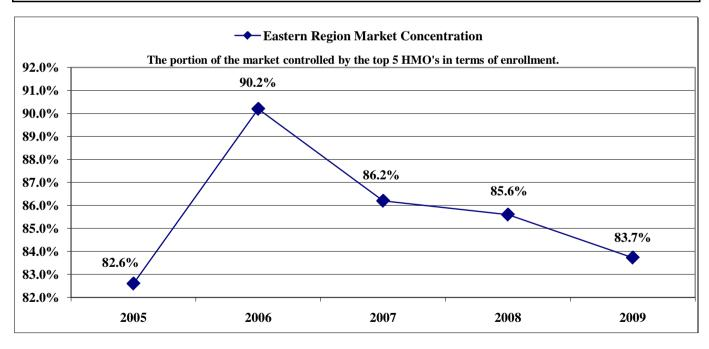
- - Commercial Approved marketing
- **■** Medicare Approved marketing
- ▲ Medicaid Approved marketing

- O Commercial Approved not marketing
- **□** Medicare Approved not marketing
- △ Medicaid Approved not marketing

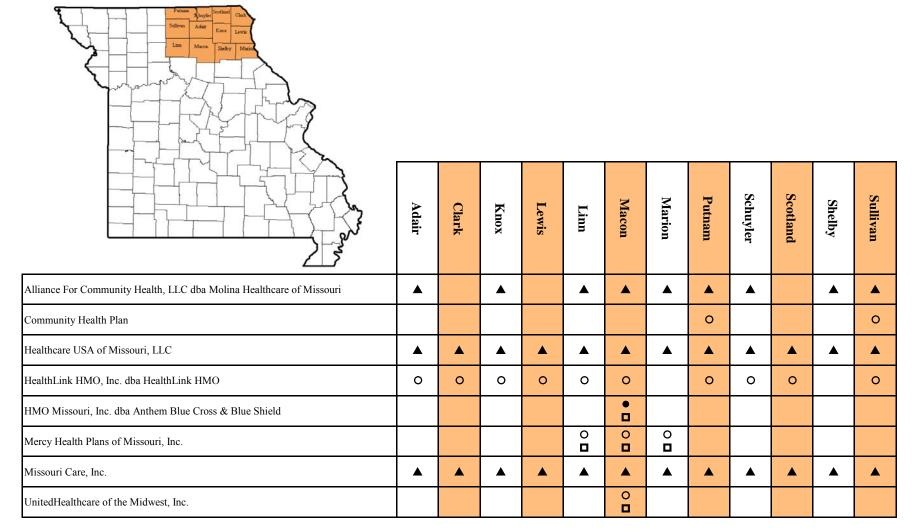
Eastern Region Enrollment⁵

By Company and Enrollment Classification

Health Maintenance Organization	HMO Plan Enrollees	POS Plan Enrollees	Medicare Enrollees ²	Medicaid Enrollees	Total Members	Market Share
Aetna Health, Inc.	1,957	378	0	0	2,335	0.7%
Alliance For Community Health, LLC dba Molina Healthcare of Missouri	0	0	0	60,026	60,026	16.9%
Blue-Advantage Plus of Kansas City, Inc. dba Blue-Advantage Plus	0	0	0	4	4	0.0%
Children's Mercy's Family Health Partners, Inc.	0	0	0	16	16	0.0%
CIGNA Healthcare of Ohio, Inc. dba CIGNA Healthcare of Kansas/Missouri	4	0	0	0	4	0.0%
CIGNA Healthcare of St. Louis, Inc.	198	0	0	0	198	0.1%
Community Health Plan	0	0	0	0	0	0.0%
Coventry Health Care of Kansas, Inc.	13	9	1	0	23	0.0%
Cox Health Systems HMO, Inc.	0	0	0	0	0	0.0%
Essence Healthcare, Inc.	0	0	17,400	0	17,400	4.9%
Good Health HMO, Inc. dba Blue-Care, Inc.	9	0	0	0	9	0.0%
Group Health Plan, Inc.	7,917	8,814	21,540	0	38,271	10.8%
Harmony Health Plan of Illinois, Inc. dba Harmony Health Plan of Missouri	0	0	1,166	16,076	17,242	4.9%
Healthcare USA of Missouri, LLC	0	0	0	128,299	128,299	36.2%
HealthLink HMO, Inc. dba HealthLink HMO	20	0	0	0	20	0.0%
HMO Missouri, Inc. dba Anthem Blue Cross & Blue Shield	20,446	10,265	18	0	30,729	8.7%
Humana Health Plan, Inc.	552	1	950	0	1,503	0.4%
Mercy Health Plans of Missouri, Inc.	4,248	3,267	6,703	0	14,218	4.0%
Missouri Care, Inc.	0	0	0	4,666	4,666	1.3%
UnitedHealthcare of the Midwest, Inc.	8,201	114	31,048	0	39,363	11.1%
TOTAL	43,565	22,848	78,826	209,087	354,326	100.0%



Northeastern Region Counties



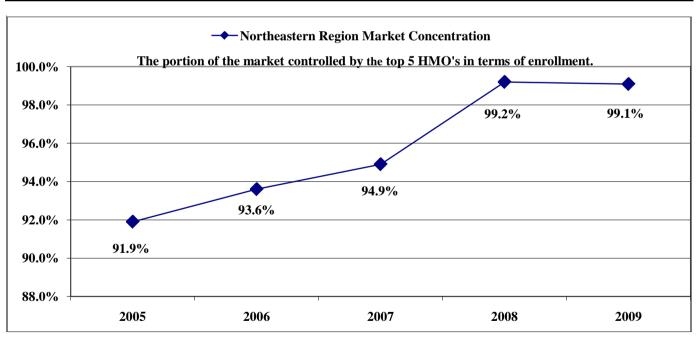
- - Commercial Approved marketing
- **■** Medicare Approved marketing
- ▲ Medicaid Approved marketing

- O Commercial Approved not marketing
- **□** Medicare Approved not marketing
- △ Medicaid Approved not marketing

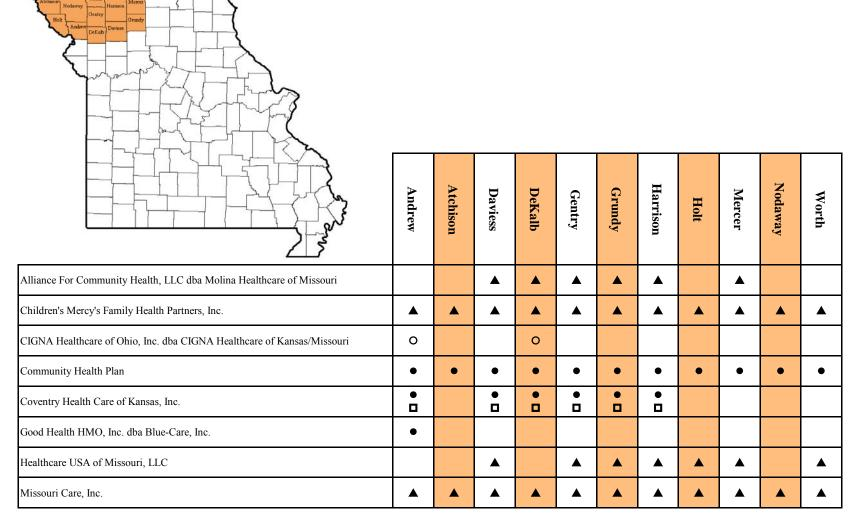
Northeastern Region Enrollment 5

By Company and Enrollment Classification

Health Maintenance Organization	HMO Plan Enrollees	POS Plan Enrollees	Medicare Enrollees ²	Medicaid Enrollees	Total Members	Market Share
Aetna Health, Inc.	0	0	0	0	0	0.0%
Alliance For Community Health, LLC dba Molina Healthcare of Missouri	0	0	0	815	815	10.2%
Blue-Advantage Plus of Kansas City, Inc. dba Blue-Advantage Plus	0	0	0	0	0	0.0%
Children's Mercy's Family Health Partners, Inc.	0	0	0	2	2	0.0%
CIGNA Healthcare of Ohio, Inc. dba CIGNA Healthcare of Kansas/Missouri	0	0	0	0	0	0.0%
CIGNA Healthcare of St. Louis, Inc.	0	0	0	0	0	0.0%
Community Health Plan	9	0	0	0	9	0.1%
Coventry Health Care of Kansas, Inc.	28	0	0	0	28	0.3%
Cox Health Systems HMO, Inc.	0	0	0	0	0	0.0%
Essence Healthcare, Inc.	0	0	0	0	0	0.0%
Good Health HMO, Inc. dba Blue-Care, Inc.	15	0	0	0	15	0.2%
Group Health Plan, Inc.	0	1	1	0	2	0.0%
Harmony Health Plan of Illinois, Inc. dba Harmony Health Plan of Missouri	0	0	0	4	4	0.0%
Healthcare USA of Missouri, LLC	0	0	0	2,952	2,952	36.8%
HealthLink HMO, Inc. dba HealthLink HMO	0	0	0	0	0	0.0%
HMO Missouri, Inc. dba Anthem Blue Cross & Blue Shield	27	715	0	0	742	9.2%
Humana Health Plan, Inc.	37	3	20	0	60	0.7%
Mercy Health Plans of Missouri, Inc.	2	3	0	0	5	0.1%
Missouri Care, Inc.	0	0	0	3,387	3,387	42.2%
UnitedHealthcare of the Midwest, Inc.	5	0	3	0	8	0.1%
TOTAL	123	722	24	7,160	8,029	100.0%



Northwestern Region Counties

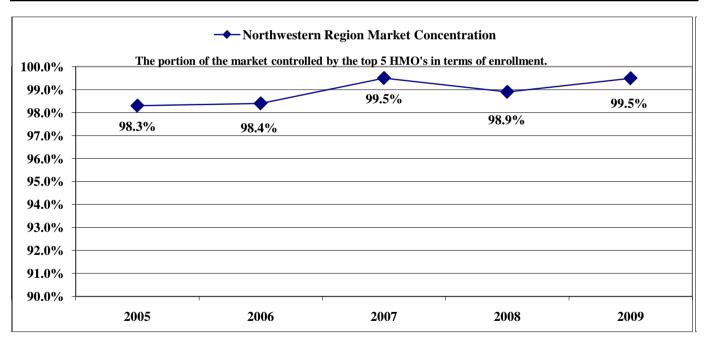


- - Commercial Approved marketing
- **■** Medicare Approved marketing
- ▲ Medicaid Approved marketing

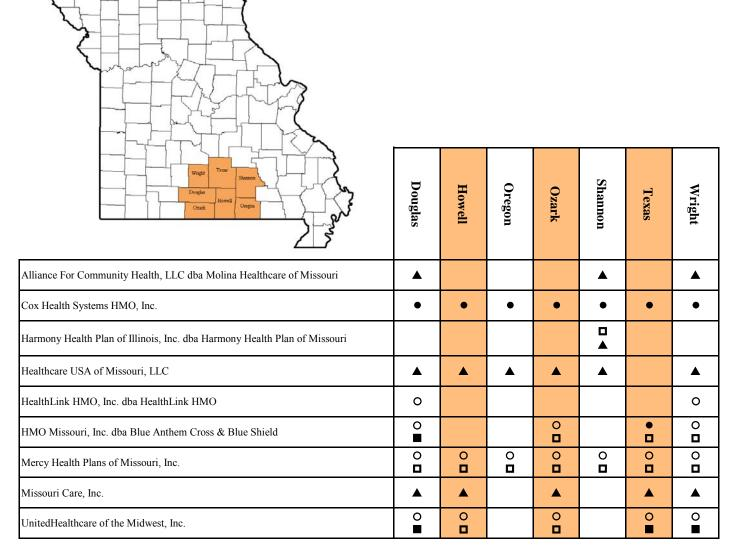
- O Commercial Approved not marketing
- **□** Medicare Approved not marketing
- △ Medicaid Approved not marketing

Northwestern Region Enrollment 5

Health Maintenance Organization	HMO Plan Enrollees	POS Plan Enrollees	Medicare Enrollees ²	Medicaid Enrollees	Total Members	Market Share
Aetna Health, Inc.	38	13	0	0	51	1.0%
Alliance For Community Health, LLC dba Molina Healthcare of Missouri	0	0	0	4	4	0.1%
Blue-Advantage Plus of Kansas City, Inc. dba Blue-Advantage Plus	0	0	0	0	0	0.0%
Children's Mercy's Family Health Partners, Inc.	0	0	0	9	9	0.2%
CIGNA Healthcare of Ohio, Inc. dba CIGNA Healthcare of Kansas/Missouri	0	0	0	0	0	0.0%
CIGNA Healthcare of St. Louis, Inc.	0	0	0	0	0	0.0%
Community Health Plan	1,638	0	0	0	1,638	31.2%
Coventry Health Care of Kansas, Inc.	135	31	3	0	169	3.2%
Cox Health Systems HMO, Inc.	0	0	0	0	0	0.0%
Essence Healthcare, Inc.	0	0	0	0	0	0.0%
Good Health HMO, Inc. dba Blue-Care, Inc.	1,347	0	0	0	1,347	25.7%
Group Health Plan, Inc.	0	0	0	0	0	0.0%
Harmony Health Plan of Illinois, Inc. dba Harmony Health Plan of Missouri	0	0	0	0	0	0.0%
Healthcare USA of Missouri, LLC	0	0	0	0	0	0.0%
HealthLink HMO, Inc. dba HealthLink HMO	0	0	0	0	0	0.0%
HMO Missouri, Inc.	0	4	0	0	4	0.10/
dba Anthem Blue Cross & Blue Shield	0	4	0	0	4	0.1%
Humana Health Plan, Inc.	614	20	1,378	0	2,012	38.4%
Mercy Health Plans of Missouri, Inc.	1	0	0	0	1	0.0%
Missouri Care, Inc.	0	0	0	4	4	0.1%
UnitedHealthcare of the Midwest, Inc.	5	0	0	0	5	0.1%
TOTAL	3,778	68	1,381	17	5,244	100.0%



South Central Region Counties

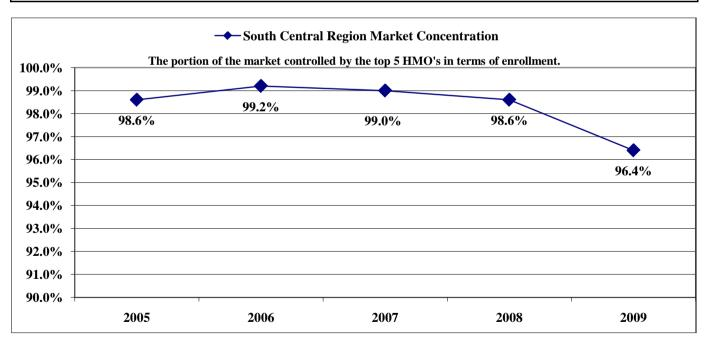


- - Commercial Approved marketing
- **■** Medicare Approved marketing
- ▲ Medicaid Approved marketing

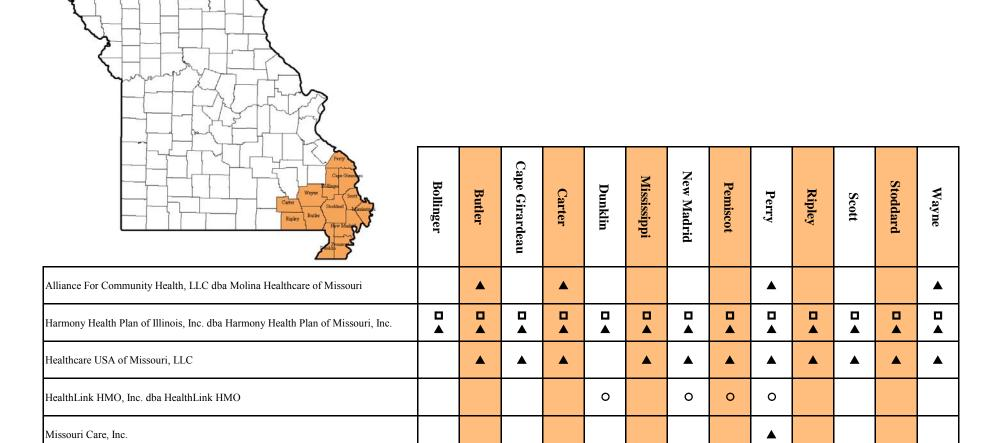
- O Commercial Approved not marketing
- **□** Medicare Approved not marketing
- △ Medicaid Approved not marketing

South Central Region Enrollment ⁵

Health Maintenance Organization	HMO Plan Enrollees	POS Plan Enrollees	Medicare Enrollees ²	Medicaid Enrollees	Total Members	Market Share
Aetna Health, Inc.	0	0	0	0	0	0.0%
Alliance For Community Health, LLC dba Molina Healthcare of Missouri	0	0	0	16	16	0.5%
Blue-Advantage Plus of Kansas City, Inc. dba Blue-Advantage Plus	0	0	0	0	0	0.0%
Children's Mercy's Family Health Partners, Inc.	0	0	0	2	2	0.1%
CIGNA Healthcare of Ohio, Inc. dba CIGNA Healthcare of Kansas/Missouri	0	0	0	0	0	0.0%
CIGNA Healthcare of St. Louis, Inc.	0	0	0	0	0	0.0%
Community Health Plan	0	0	0	0	0	0.0%
Coventry Health Care of Kansas, Inc.	6	1	0	0	7	0.2%
Cox Health Systems HMO, Inc.	152	112	0	0	264	7.4%
Essence Healthcare, Inc.	0	0	0	0	0	0.0%
Good Health HMO, Inc. dba Blue-Care, Inc.	6	0	0	0	6	0.2%
Group Health Plan, Inc.	0	5	0	0	5	0.1%
Harmony Health Plan of Illinois, Inc. dba Harmony Health Plan of Missouri	0	0	0	4	4	0.1%
Healthcare USA of Missouri, LLC	0	0	0	34	34	1.0%
HealthLink HMO, Inc. dba HealthLink HMO	0	0	0	0	0	0.0%
HMO Missouri, Inc. dba Anthem Blue Cross & Blue Shield	312	434	0	0	746	21.0%
Humana Health Plan, Inc.	97	0	192	0	289	8.2%
Mercy Health Plans of Missouri, Inc.	1,928	3	94	0	2,025	57.1%
Missouri Care, Inc.	0	0	0	53	53	1.5%
UnitedHealthcare of the Midwest, Inc.	42	0	52	0	94	2.7%
TOTAL	2,543	555	338	109	3,545	100.0%



Southeastern Region Counties



- - Commercial Approved marketing
- **■** Medicare Approved marketing

UnitedHealthcare of the Midwest, Inc.

▲ - Medicaid - Approved - marketing

O - Commercial - Approved - not marketing

0

0

0

0

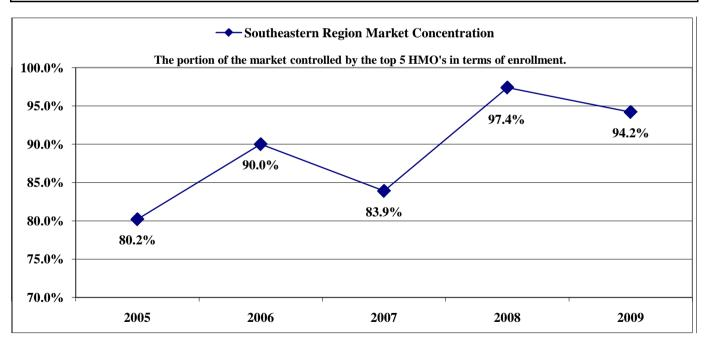
□ - Medicare - Approved - not marketing

0

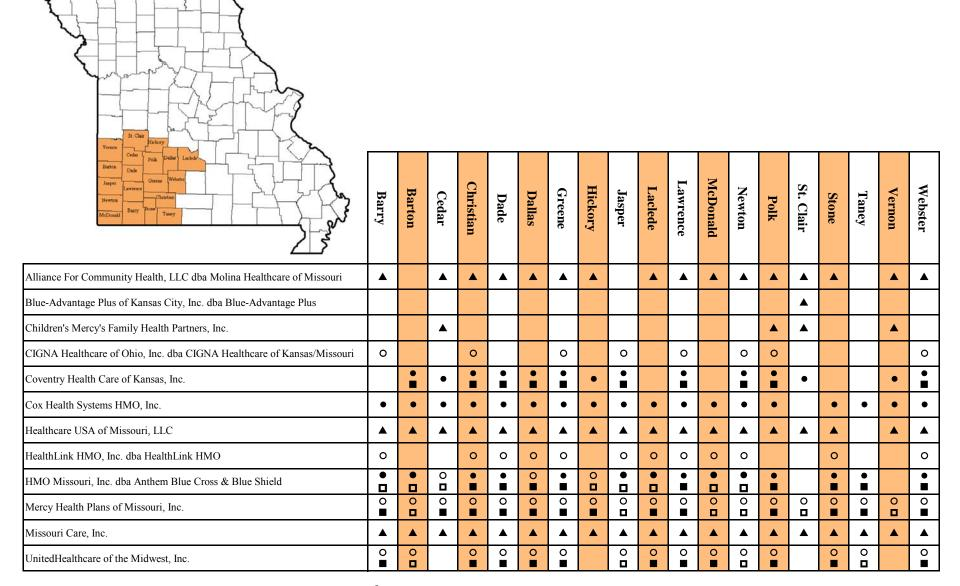
△ - Medicaid - Approved - not marketing

Southeastern Region Enrollment ⁵

Health Maintenance Organization	HMO Plan Enrollees	POS Plan Enrollees	Medicare Enrollees ²	Medicaid Enrollees	Total Members	Market Share
Aetna Health, Inc.	0	0	0	0	0	0.0%
Alliance For Community Health, LLC dba Molina Healthcare of Missouri	0	0	0	1,319	1,319	63.3%
Blue-Advantage Plus of Kansas City, Inc. dba Blue-Advantage Plus	0	0	0	0	0	0.0%
Children's Mercy's Family Health Partners, Inc.	0	0	0	0	0	0.0%
CIGNA Healthcare of Ohio, Inc. dba CIGNA Healthcare of Kansas/Missouri	0	0	0	0	0	0.0%
CIGNA Healthcare of St. Louis, Inc.	0	0	0	0	0	0.0%
Community Health Plan	0	0	0	0	0	0.0%
Coventry Health Care of Kansas, Inc.	0	2	0	0	2	0.1%
Cox Health Systems HMO, Inc.	0	0	0	0	0	0.0%
Essence Healthcare, Inc.	0	0	0	0	0	0.0%
Good Health HMO, Inc. dba Blue-Care, Inc.	2	0	0	0	2	0.1%
Group Health Plan, Inc.	7	15	4	0	26	1.2%
Harmony Health Plan of Illinois, Inc. dba Harmony Health Plan of Missouri	0	0	0	381	381	18.3%
Healthcare USA of Missouri, LLC	0	0	0	77	77	3.7%
HealthLink HMO, Inc. dba HealthLink HMO	0	0	0	0	0	0.0%
HMO Missouri, Inc. dba Anthem Blue Cross & Blue Shield	37	86	0	0	123	5.9%
Humana Health Plan, Inc.	6	0	22	0	28	1.3%
Mercy Health Plans of Missouri, Inc.	2	1	1	0	4	0.2%
Missouri Care, Inc.	0	0	0	59	59	2.8%
UnitedHealthcare of the Midwest, Inc.	56	0	8	0	64	3.1%
TOTAL	110	104	35	1,836	2,085	100.0%



Southwestern Region Counties

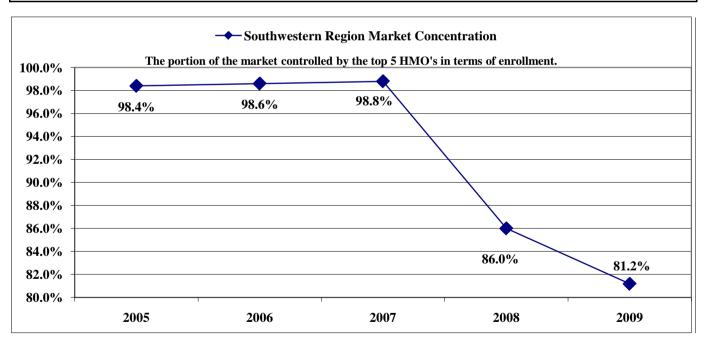


- - Commercial Approved marketing
- - Medicare Approved marketing
- ▲ Medicaid Approved marketing

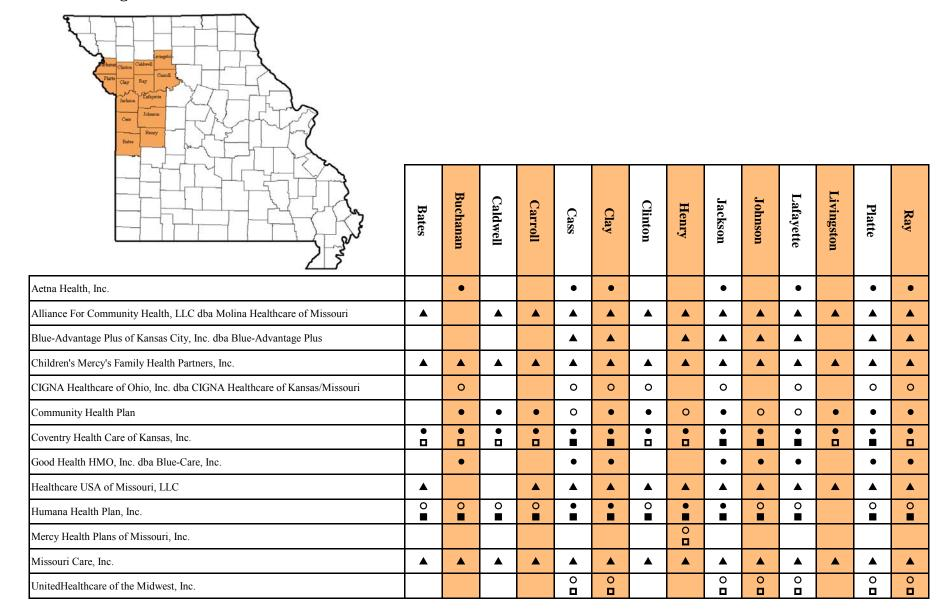
- O Commercial Approved not marketing
- **□** Medicare Approved not marketing
- △ Medicaid Approved not marketing

Southwestern Region Enrollment ⁵

Health Maintenance Organization	HMO Plan Enrollees	POS Plan Enrollees	Medicare Enrollees ²	Medicaid Enrollees	Total Members	Market Share
Aetna Health, Inc.	0	0	0	0	0	0.0%
Alliance For Community Health, LLC dba Molina Healthcare of Missouri	0	0	0	4,054	4,054	5.8%
Blue-Advantage Plus of Kansas City, Inc. dba Blue-Advantage Plus	0	0	0	172	172	0.2%
Children's Mercy's Family Health Partners, Inc.	0	0	0	4,016	4,016	5.8%
CIGNA Healthcare of Ohio, Inc. dba CIGNA Healthcare of Kansas/Missouri	7	0	0	0	7	0.0%
CIGNA Healthcare of St. Louis, Inc.	0	0	0	0	0	0.0%
Community Health Plan	1	0	0	0	1	0.0%
Coventry Health Care of Kansas, Inc.	345	304	5	0	654	0.9%
Cox Health Systems HMO, Inc.	2,688	2,453	0	0	5,141	7.4%
Essence Healthcare, Inc.	0	0	0	0	0	0.0%
Good Health HMO, Inc. dba Blue-Care, Inc.	83	0	0	0	83	0.1%
Group Health Plan, Inc.	4	3	3	0	10	0.0%
Harmony Health Plan of Illinois, Inc. dba Harmony Health Plan of Missouri	0	0	0	16	16	0.0%
Healthcare USA of Missouri, LLC	0	0	0	4,419	4.419	6.4%
HealthLink HMO, Inc. dba HealthLink HMO	0	0	0	0	0	0.0%
HMO Missouri, Inc. dba Anthem Blue Cross & Blue Shield	5,410	18,798	20	0	24,228	34.9%
Humana Health Plan, Inc.	1,303	2	2,703	0	4,008	5.8%
Mercy Health Plans of Missouri, Inc.	10,004	104	8,467	0	18,575	26.7%
Missouri Care, Inc.	0	0	0	2,432	2,432	3.5%
UnitedHealthcare of the Midwest, Inc.	580	0	1,098	0	1,678	2.4%
TOTAL	20,425	21,664	12,296	15,109	69,494	100.0%



Western Region Counties

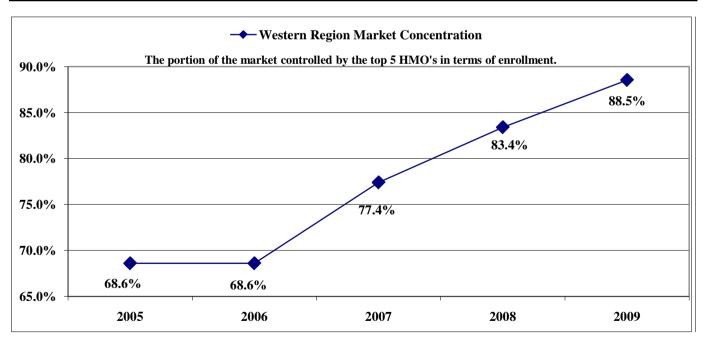


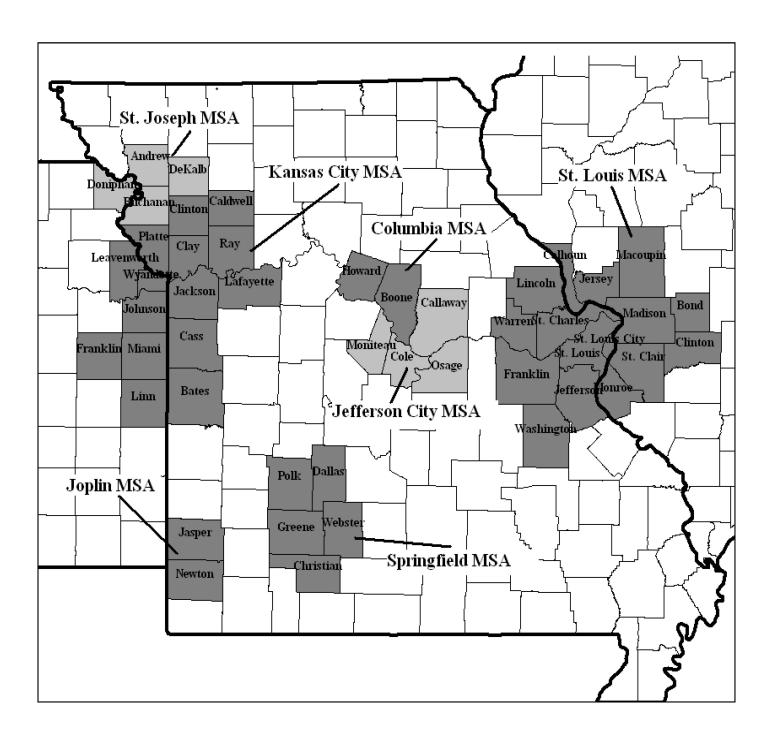
- - Commercial Approved marketing
- **■** Medicare Approved marketing
- ▲ Medicaid Approved marketing

- O Commercial Approved not marketing
- **□** Medicare Approved not marketing
- △ Medicaid Approved not marketing

Western Region Enrollment 5

Health Maintenance Organization	HMO Plan Enrollees	POS Plan Enrollees	Medicare Enrollees ²	Medicaid Enrollees	Total Members	Market Share
Aetna Health, Inc.	2,296	750	0	0	3,046	1.3%
Alliance For Community Health, LLC dba Molina Healthcare of Missouri	0	0	0	7,672	7,672	3.2%
Blue-Advantage Plus of Kansas City, Inc. dba Blue-Advantage Plus	0	0	0	30,743	30,743	12.9%
Children's Mercy's Family Health Partners, Inc.	0	0	0	50,690	50,690	21.3%
CIGNA Healthcare of Ohio, Inc. dba CIGNA Healthcare of Kansas/Missouri	710	21	0	0	731	0.3%
CIGNA Healthcare of St. Louis, Inc.	0	0	0	0	0	0.0%
Community Health Plan	2,660	0	0	0	2,660	1.1%
Coventry Health Care of Kansas, Inc.	15,309	5,122	5,800	0	26,231	11.0%
Cox Health Systems HMO, Inc.	0	1	0	0	1	0.0%
Essence Healthcare, Inc.	0	0	0	0	0	0.0%
Good Health HMO, Inc. dba Blue-Care, Inc.	69,723	0	0	0	69,723	29.3%
Group Health Plan, Inc.	1	4	0	0	5	0.0%
Harmony Health Plan of Illinois, Inc. dba Harmony Health Plan of Missouri	0	0	0	13	13	0.0%
Healthcare USA of Missouri, LLC	0	0	0	33,229	33,229	14.0%
HealthLink HMO, Inc. dba HealthLink HMO	0	0	0	0	0	0.0%
HMO Missouri, Inc. dba Anthem Blue Cross & Blue Shield	97	78	0	0	175	0.1%
Humana Health Plan. Inc.	2.751	66	6.454	0	9.271	3.9%
Mercy Health Plans of Missouri, Inc.	22	0	3	0	25	0.0%
Missouri Care, Inc.	0	0	0	1,903	1,903	0.8%
UnitedHealthcare of the Midwest, Inc.	1,679	66	5	0	1,750	0.7%
TOTAL	95,248	6,108	12,262	124,250	237,868	100.0%

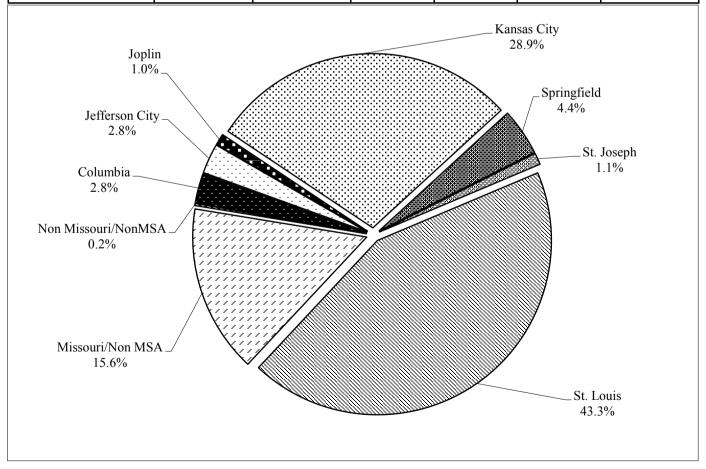




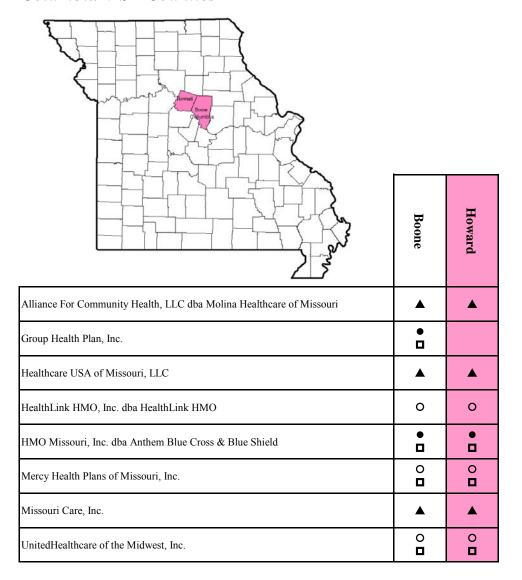
Missouri Total Enrollment in Each MSA 5

by Enrollment Classification

Region	HMO Plan Enrollees	POS Plan Enrollees	Medicare Enrollees ²	Medicaid Enrollees	Total Members	% of Missouri Market
Columbia	1,848	6,037	114	13,770	21,769	2.8%
Jefferson City	2,442	5,904	600	12,986	21,932	2.8%
Joplin	2,748	4,832	668	11	8,259	1.0%
Kansas City	93,383	5,903	11,505	117,527	228,318	28.9%
Springfield	10,841	10,879	8,664	4,189	34,573	4.4%
St. Joseph	7,951	181	381	32	8,545	1.1%
St. Louis	51,008	23,030	78,633	190,156	342,827	43.3%
Missouri/Non MSA	17,125	15,773	7,178	83,420	123,496	15.6%
Non Missouri/NonMSA	812	605	88	48	1,553	0.2%
TOTAL ²	188,158	73,144	107,831	422,139	791,272	100.0%
% of Missouri Market ²	23.7%	9.2%	13.6%	53.3%	100.0%	



Columbia MSA Counties

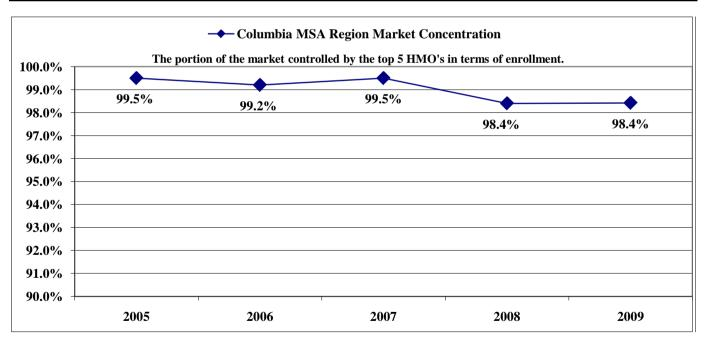


- - Commercial Approved marketing
- **■** Medicare Approved marketing
- ▲ Medicaid Approved marketing

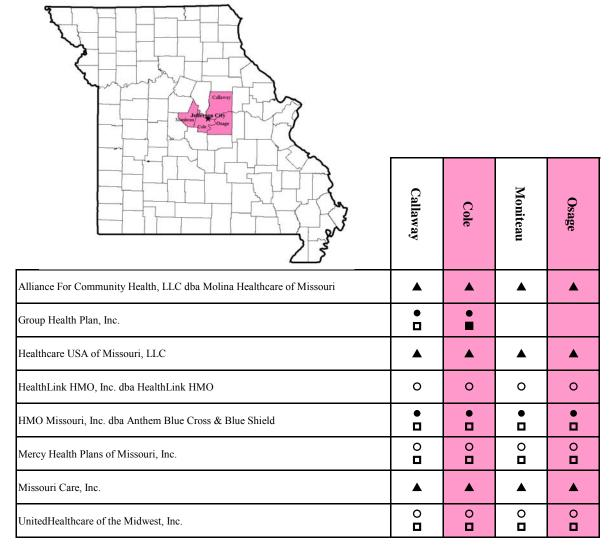
- O Commercial Approved not marketing
- **□** Medicare Approved not marketing
- \triangle Medicaid Approved not marketing

Columbia MSA Enrollment⁵

Health Maintenance Organization	HMO Plan Enrollees	POS Plan Enrollees	Medicare Enrollees ²	Medicaid Enrollees	Total Members	Market Share
Aetna Health, Inc.	0	0	0	0	0	0.0%
Alliance For Community Health, LLC dba Molina Healthcare of Missouri	0	0	0	397	397	1.8%
Blue-Advantage Plus of Kansas City, Inc. dba Blue-Advantage Plus	0	0	0	1	1	0.0%
Children's Mercy's Family Health Partners, Inc.	0	0	0	0	0	0.0%
CIGNA Healthcare of Ohio, Inc. dba CIGNA Healthcare of Kansas/Missouri	0	0	0	0	0	0.0%
CIGNA Healthcare of St. Louis, Inc.	0	0	0	0	0	0.0%
Community Health Plan	0	0	0	0	0	0.0%
Coventry Health Care of Kansas, Inc.	4	4	0	0	8	0.0%
Cox Health Systems HMO, Inc.	0	0	0	0	0	0.0%
Essence Healthcare, Inc.	0	0	0	0	0	0.0%
Good Health HMO, Inc. dba Blue-Care, Inc.	6	0	0	0	6	0.0%
Group Health Plan, Inc.	19	51	84	0	154	0.7%
Harmony Health Plan of Illinois, Inc. dba Harmony Health Plan of Missouri	0	0	0	6	6	0.0%
Healthcare USA of Missouri, LLC	0	0	0	4,180	4,180	19.2%
HealthLink HMO, Inc. dba HealthLink HMO	0	0	0	0	0	0.0%
HMO Missouri, Inc. dba Anthem Blue Cross & Blue Shield	1,573	5,894	0	0	7,467	34.3%
Humana Health Plan. Inc.	26	0	27	0	53	0.2%
Mercy Health Plans of Missouri, Inc.	107	88	1	0	196	0.9%
Missouri Care, Inc.	0	0	0	9,186	9,186	42.2%
UnitedHealthcare of the Midwest, Inc.	113	0	2	0	115	0.5%
TOTAL	1,848	6,037	114	13,770	21,769	100.0%



Jefferson City MSA Counties

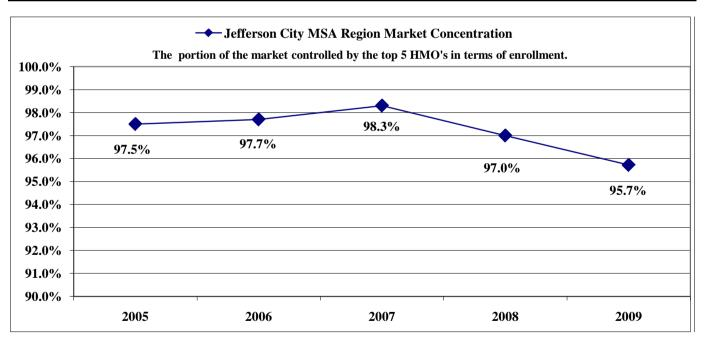


- - Commercial Approved marketing
- **■** Medicare Approved marketing
- ▲ Medicaid Approved marketing

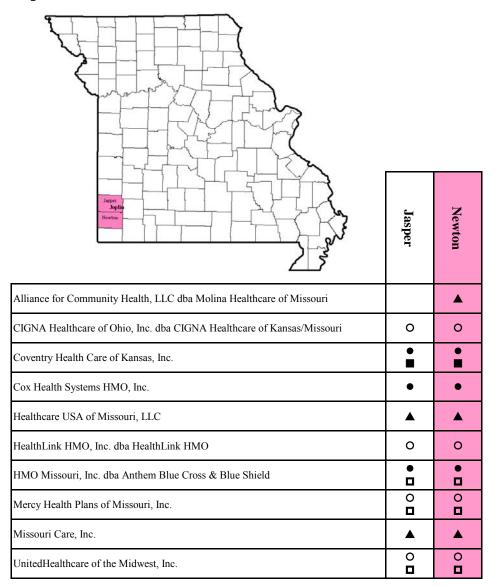
- O Commercial Approved not marketing
- **□** Medicare Approved not marketing
- Δ Medicaid Approved not marketing

Jefferson City MSA Enrollment⁵

Health Maintenance Organization	HMO Plan Enrollees	POS Plan Enrollees	Medicare Enrollees ²	Medicaid Enrollees	Total Members	Market Share
Aetna Health, Inc.	0	0	0	0	0	0.0%
Alliance For Community Health, LLC dba Molina Healthcare of Missouri	0	0	0	1,209	1,209	5.5%
Blue-Advantage Plus of Kansas City, Inc. dba Blue-Advantage Plus	0	0	0	97	97	0.4%
Children's Mercy's Family Health Partners, Inc.	0	0	0	9	9	0.0%
CIGNA Healthcare of Ohio, Inc. dba CIGNA Healthcare of Kansas/Missouri	0	0	0	0	0	0.0%
CIGNA Healthcare of St. Louis, Inc.	0	0	0	0	0	0.0%
Community Health Plan	0	0	0	0	0	0.0%
Coventry Health Care of Kansas, Inc.	1	3	1	0	5	0.0%
Cox Health Systems HMO, Inc.	3	0	0	0	3	0.0%
Essence Healthcare, Inc.	0	0	0	0	0	0.0%
Good Health HMO, Inc. dba Blue-Care, Inc.	1	0	0	0	1	0.0%
Group Health Plan, Inc.	42	213	117	0	372	1.7%
Harmony Health Plan of Illinois, Inc. dba Harmony Health Plan of Missouri	0	0	0	87	87	0.4%
Healthcare USA of Missouri. LLC	0	0	0	5.611	5.611	25.6%
HealthLink HMO. Inc. dba HealthLink HMO	0	0	0	0	0	0.0%
HMO Missouri, Inc. dba Anthem Blue Cross & Blue Shield	1,837	5,671	0	0	7,508	34.2%
Humana Health Plan. Inc.	216	2	475	0	693	3.2%
Mercy Health Plans of Missouri, Inc.	52	15	1	0	68	0.3%
Missouri Care, Inc.	0	0	0	5,973	5,973	27.2%
UnitedHealthcare of the Midwest, Inc.	290	0	6	0	296	1.3%
TOTAL	2,442	5,904	600	12,986	21,932	100.0%



Joplin MSA Counties

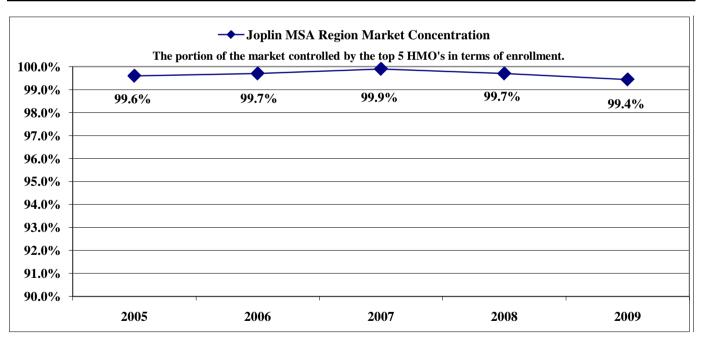


- - Commercial Approved marketing
- - Medicare Approved marketing
- ▲ Medicaid Approved marketing

- O Commercial Approved not marketing
- **□** Medicare Approved not marketing
- \triangle Medicaid Approved not marketing

Joplin MSA Enrollment⁵

Health Maintenance Organization	HMO Plan Enrollees	POS Plan Enrollees	Medicare Enrollees ²	Medicaid Enrollees	Total Members	Market Share
Aetna Health, Inc.	0	0	0	0	0	0.0%
Alliance For Community Health, LLC dba Molina Healthcare of Missouri	0	0	0	4	4	0.0%
Blue-Advantage Plus of Kansas City, Inc. dba Blue-Advantage Plus	0	0	0	1	1	0.0%
Children's Mercy's Family Health Partners, Inc.	0	0	0	2	2	0.0%
CIGNA Healthcare of Ohio, Inc. dba CIGNA Healthcare of Kansas/Missouri	1	0	0	0	1	0.0%
CIGNA Healthcare of St. Louis, Inc.	0	0	0	0	0	0.0%
Community Health Plan	0	0	0	0	0	0.0%
Coventry Health Care of Kansas, Inc.	42	147	1	0	190	2.3%
Cox Health Systems HMO, Inc.	102	77	0	0	179	2.2%
Essence Healthcare, Inc.	0	0	0	0	0	0.0%
Good Health HMO, Inc. dba Blue-Care, Inc.	6	0	0	0	6	0.1%
Group Health Plan, Inc.	0	0	1	0	1	0.0%
Harmony Health Plan of Illinois, Inc. dba Harmony Health Plan of Missouri	0	0	0	0	0	0.0%
Healthcare USA of Missouri, LLC	0	0	0	0	0	0.0%
HealthLink HMO, Inc. dba HealthLink HMO	0	0	0	0	0	0.0%
HMO Missouri, Inc. dba Anthem Blue Cross & Blue Shield	833	4,607	0	0	5,440	65.9%
Humana Health Plan, Inc.	428	1	663	0	1,092	13.2%
Mercy Health Plans of Missouri, Inc.	1,310	0	2	0	1,312	15.9%
Missouri Care, Inc.	0	0	0	4	4	0.0%
UnitedHealthcare of the Midwest, Inc.	26	0	1	0	27	0.3%
TOTAL	2,748	4,832	668	11	8,259	100.0%



Kansas City MSA Counties



	Bates	Caldwell	Cass	Clay	Clinton	Jackson	Lafayette	Platte	Ray
Aetna Health, Inc.			•	•		•	•	•	•
Alliance For Community Health, LLC dba Molina Healthcare of Missouri	A	•	A						
Blue-Advantage Plus of Kansas City, Inc. dba Blue-Advantage Plus			•	•		•	•	•	A
Children's Mercy's Family Health Partners, Inc.	•	•	•	•	•	•	•	•	A
CIGNA Healthcare of Ohio, Inc. dba CIGNA Healthcare of Kansas/Missouri			0	0	0	0	0	0	0
Community Health Plan		•	0	•	•	•	0	•	•
Coventry Health Care of Kansas, Inc.	• 🗆	• 🗆	•	•	• 🗆	•	•	•	•
Good Health HMO, Inc. dba Blue-Care, Inc.			•	•		•	•	•	•
Healthcare USA of Missouri, LLC	•		•	•	•	•	•	•	A
Humana Health Plan, Inc.	0	0	•	•	0	•	0	0	0
Missouri Care, Inc.	A	A	A						
UnitedHealthcare of the Midwest, Inc.			0 🗖	0 0		0 🗖	0 🗖	0	0

Kansas Counties in MSA*
Franklin
Johnson
Leavenworth
Linn
Miami
Wyandotte

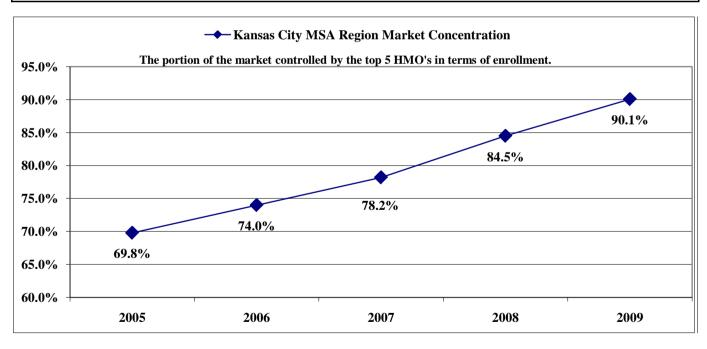
- - Commercial Approved marketing
- - Medicare Approved marketing
- ▲ Medicaid Approved marketing

- O Commercial Approved not marketing
- **□** Medicare Approved not marketing
- \triangle Medicaid Approved not marketing

^{*} Licensing & Marketing data not available for these counties.

Kansas City MSA Enrollment 5

Health Maintenance Organization	HMO Plan Enrollees	POS Plan Enrollees	Medicare Enrollees ²	Medicaid Enrollees	Total Members	Market Share
Aetna Health, Inc.	2,232	667	0	0	2,899	1.3%
Alliance For Community Health, LLC dba Molina Healthcare of Missouri	0	0	0	6,980	6,980	3.1%
Blue-Advantage Plus of Kansas City, Inc. dba Blue-Advantage Plus	0	0	0	29,082	29,082	12.7%
Children's Mercy's Family Health Partners, Inc.	0	0	0	48,422	48,422	21.2%
CIGNA Healthcare of Ohio, Inc. dba CIGNA Healthcare of Kansas/Missouri	702	21	0	0	723	0.3%
CIGNA Healthcare of St. Louis, Inc.	0	0	0	0	0	0.0%
Community Health Plan	304	0	0	0	304	0.1%
Coventry Health Care of Kansas, Inc.	14,698	5,013	5,773	0	25,484	11.2%
Cox Health Systems HMO, Inc.	2	4	0	0	6	0.0%
Essence Healthcare, Inc.	0	0	0	0	0	0.0%
Good Health HMO, Inc. dba Blue-Care, Inc.	71,335	0	0	0	71,335	31.2%
Group Health Plan, Inc.	1	2	0	0	3	0.0%
Harmony Health Plan of Illinois, Inc. dba Harmony Health Plan of Missouri	0	0	0	9	9	0.0%
Healthcare USA of Missouri, LLC	0	0	0	31,332	31,332	13.7%
HealthLink HMO, Inc. dba HealthLink HMO	0	0	0	0	0	0.0%
HMO Missouri, Inc. dba Anthem Blue Cross & Blue Shield	99	65	0	0	164	0.1%
Humana Health Plan, Inc.	2,359	66	5,724	0	8,149	3.6%
Mercy Health Plans of Missouri, Inc.	22	0	1	0	23	0.0%
Missouri Care, Inc.	0	0	0	1,702	1,702	0.7%
UnitedHealthcare of the Midwest, Inc.	1,629	65	7	0	1,701	0.7%
TOTAL	93,383	5,903	11,505	117,527	228,318	100.0%



Springfield MSA Counties



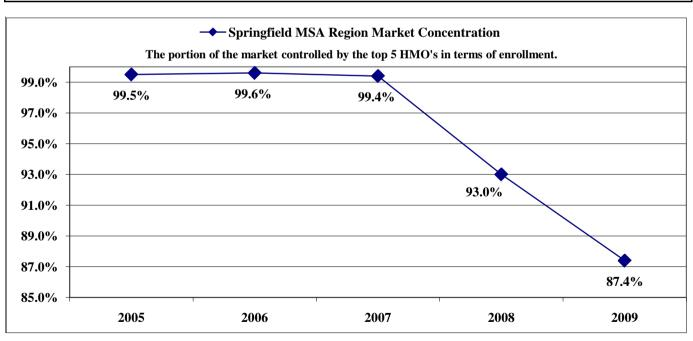
and the first for the			1		
	Christian	Dallas	Greene	Polk	Webster
Alliance For Community Health, LLC dba Molina Healthcare of Missouri	A	A	A	A	A
Children's Mercy's Family Health Partners, Inc.				A	
CIGNA Healthcare of Ohio, Inc. dba CIGNA Healthcare of Kansas/Missouri	0		0	0	0
Coventry Health Care of Kansas, Inc.	•	•	•	•	•
Cox Health Systems HMO, Inc.	•	•	•	•	•
Healthcare USA of Missouri, LLC	A	A	A	A	A
HealthLink HMO, Inc. dba HealthLink HMO	0	0	0		0
HMO Missouri, Inc. dba Anthem Blue Cross & Blue Shield	•	0	•	•	•
Mercy Health Plans of Missouri, Inc.	0	0	0	0	0
Missouri Care, Inc.	A	A	A	A	A
UnitedHealthcare of the Midwest, Inc.	0	0	0	0	0

- - Commercial Approved marketing
- - Medicare Approved marketing
- ▲ Medicaid Approved marketing

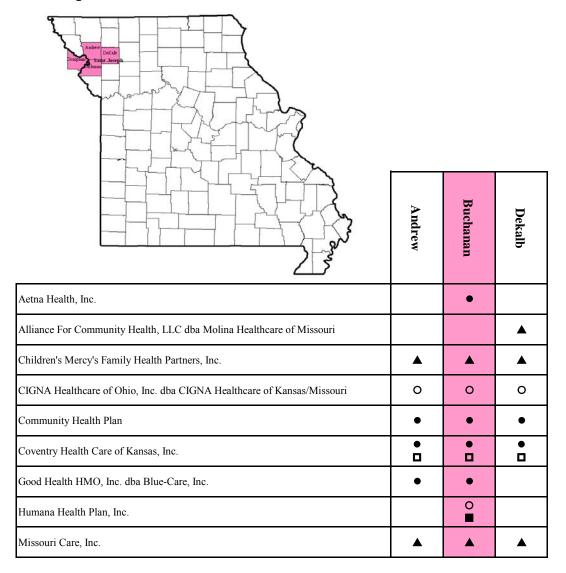
- O Commercial Approved not marketing
- **□** Medicare Approved not marketing
- Δ Medicaid Approved not marketing

Springfield MSA Enrollment⁵

Health Maintenance Organization	HMO Plan Enrollees	POS Plan Enrollees	Medicare Enrollees ²	Medicaid Enrollees	Total Members	Market Share
Aetna Health, Inc.	0	0	0	0	0	0.0%
Alliance For Community Health, LLC dba Molina Healthcare of Missouri	0	0	0	1,365	1,365	3.9%
Blue-Advantage Plus of Kansas City, Inc. dba Blue-Advantage Plus	0	0	0	7	7	0.0%
Children's Mercy's Family Health Partners, Inc.	0	0	0	1,484	1,484	4.3%
CIGNA Healthcare of Ohio, Inc. dba CIGNA Healthcare of Kansas/Missouri	6	0	0	0	6	0.0%
CIGNA Healthcare of St. Louis, Inc.	0	0	0	0	0	0.0%
Community Health Plan	1	0	0	0	1	0.0%
Coventry Health Care of Kansas, Inc.	212	57	1	0	270	0.8%
Cox Health Systems HMO, Inc.	1,801	1,452	0	0	3,253	9.4%
Essence Healthcare, Inc.	0	0	0	0	0	0.0%
Good Health HMO, Inc. dba Blue-Care, Inc.	4	0	0	0	4	0.0%
Group Health Plan, Inc.	0	3	1	0	4	0.0%
Harmony Health Plan of Illinois, Inc. dba Harmony Health Plan of Missouri	0	0	0	13	13	0.0%
Healthcare USA of Missouri, LLC	0	0	0	1,114	1,114	3.2%
HealthLink HMO, Inc. dba HealthLink HMO	0	0	0	0	0	0.0%
HMO Missouri, Inc. dba Anthem Blue Cross & Blue Shield	3,084	9,288	9	0	12,381	35.8%
Humana Health Plan, Inc.	504	1	1,618	0	2,123	6.1%
Mercy Health Plans of Missouri, Inc.	4,774	78	6,120	0	10,972	31.7%
Missouri Care, Inc.	0	0	0	206	206	0.6%
UnitedHealthcare of the Midwest, Inc.	455	0	915	0	1,370	4.0%
TOTAL	10,841	10,879	8,664	4,189	34,573	100.0%



St. Joseph MSA Counties



Kansas Counties in MSA*

Doniphan

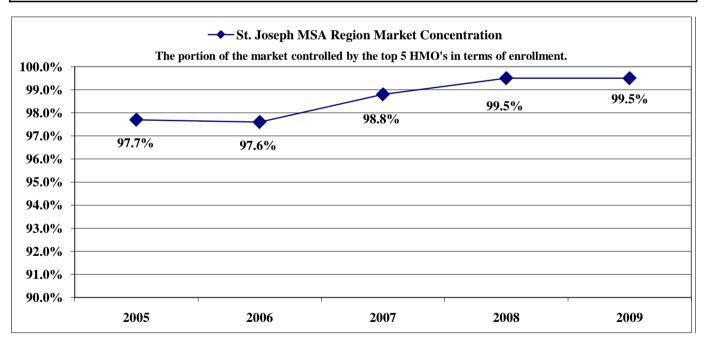
 Licensing & Marketing data not available for these counties.

- - Commercial Approved marketing
- **■** Medicare Approved marketing
- ▲ Medicaid Approved marketing

- O Commercial Approved not marketing
- **□** Medicare Approved not marketing
- △ Medicaid Approved not marketing

St. Joseph MSA Enrollment 5

Health Maintenance Organization	HMO Plan Enrollees	POS Plan Enrollees	Medicare Enrollees ²	Medicaid Enrollees	Total Members	Market Share
Aetna Health, Inc.	96	96	0	0	192	2.2%
Alliance For Community Health, LLC dba Molina Healthcare of Missouri	0	0	0	4	4	0.0%
Blue-Advantage Plus of Kansas City, Inc. dba Blue-Advantage Plus	0	0	0	7	7	0.1%
Children's Mercy's Family Health Partners, Inc.	0	0	0	12	12	0.1%
CIGNA Healthcare of Ohio, Inc. dba CIGNA Healthcare of Kansas/Missouri	3	0	0	0	3	0.0%
CIGNA Healthcare of St. Louis, Inc.	0	0	0	0	0	0.0%
Community Health Plan	3,177	0	0	0	3,177	37.2%
Coventry Health Care of Kansas, Inc.	328	65	5	0	398	4.7%
Cox Health Systems HMO, Inc.	0	1	0	0	1	0.0%
Essence Healthcare, Inc.	0	0	0	0	0	0.0%
Good Health HMO, Inc. dba Blue-Care, Inc.	4,073	0	0	0	4,073	47.7%
Group Health Plan, Inc.	0	0	0	0	0	0.0%
Harmony Health Plan of Illinois, Inc. dba Harmony Health Plan of Missouri	0	0	0	0	0	0.0%
Healthcare USA of Missouri, LLC	0	0	0	0	0	0.0%
HealthLink HMO. Inc. dba HealthLink HMO	0	0	0	0	0	0.0%
HMO Missouri, Inc. dba Anthem Blue Cross & Blue Shield	0	4	0	0	4	0.0%
Humana Health Plan, Inc.	274	15	373	0	662	7.7%
Mercy Health Plans of Missouri, Inc.	0	0	2	0	2	0.0%
Missouri Care, Inc.	0	0	0	9	9	0.1%
UnitedHealthcare of the Midwest, Inc.	0	0	1	0	1	0.0%
TOTAL	7,951	181	381	32	8,545	100.0%



St. Louis MSA Counties



	Franklin	Jefferson	Lincoln	St. Charles	St. Louis	St. Louis City	Warren	Washington
Aetna Health, Inc.		•		•	•	•		
Alliance For Community Health, LLC dba Molina Healthcare of Missouri	A	A	A	A	A	A	A	•
CIGNA Healthcare of St. Louis, Inc.	0	0		0	•	0		
Essence Healthcare, Inc.		•		•		•		
Group Health Plan, Inc.	•	•	•	•	•	•	•	• 🗆
Harmony Health Plan of Illinois, Inc. dba Harmony Health Plan of Missouri	▶□		□▲		□▲	□▲	□▲	
Healthcare USA of Missouri, LLC	•	A	•	•	•	•	•	•
HealthLink HMO, Inc. dba HealthLink HMO	0	0	0	0	0	0	0	0
HMO Missouri, Inc. dba Anthem Blue Cross & Blue Shield	-	□•	• 🛮	-	•	•	-	•
Mercy Health Plans of Missouri, Inc.	•	0	0	0	0	0 0	0	0
Missouri Care, Inc.	•	•	A	A	A	A	A	•
UnitedHealthcare of the Midwest, Inc.	0	0	0	0	0	0	0	0

Illinois Counties in MSA*
Bond
Calhoun
Clinton
Jersey
Macoupin
Madison
Monroe
St. Clair

^{*} Licensing & Marketing data not available for these counties.

^{• -} Commercial - Approved - marketing

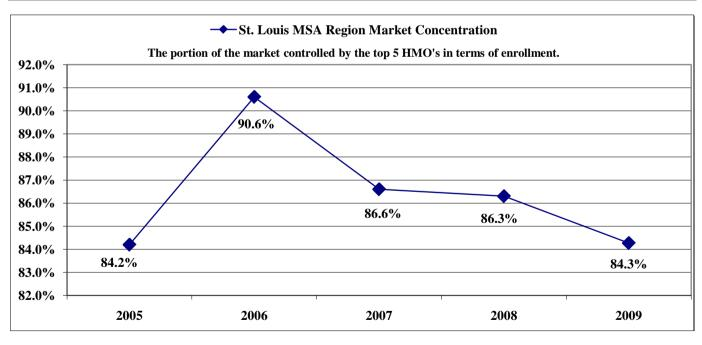
^{■ -} Medicare - Approved - marketing

O - Commercial - Approved - not marketing

 $[\]blacksquare$ - Medicare - Approved - not marketing 202

St. Louis MSA Enrollment⁵

Health Maintenance Organization	HMO Plan Enrollees	POS Plan Enrollees	Medicare Enrollees ²	Medicaid Enrollees	Total Members	Market Share
Aetna Health, Inc.	1,953	378	0	0	2,331	0.7%
Alliance For Community Health, LLC dba Molina Healthcare of Missouri	0	0	0	52,474	52,474	15.3%
Blue-Advantage Plus of Kansas City, Inc. dba Blue-Advantage Plus	0	0	0	4	4	0.0%
Children's Mercy's Family Health Partners, Inc.	0	0	0	12	12	0.0%
CIGNA Healthcare of Ohio, Inc. dba CIGNA Healthcare of Kansas/Missouri	4	0	0	0	4	0.0%
CIGNA Healthcare of St. Louis, Inc.	198	0	0	0	198	0.1%
Community Health Plan	0	0	0	0	0	0.0%
Coventry Health Care of Kansas, Inc.	10	9	1	0	20	0.0%
Cox Health Systems HMO, Inc.	0	0	0	0	0	0.0%
Essence Healthcare, Inc.	0	0	17,400	0	17,400	5.1%
Good Health HMO, Inc. dba Blue-Care, Inc.	6	0	0	0	6	0.0%
Group Health Plan, Inc.	11,977	9,576	21,925	0	43,478	12.7%
Harmony Health Plan of Illinois, Inc. dba Harmony Health Plan of Missouri	0	0	1,165	15,024	16,189	4.7%
Healthcare USA of Missouri, LLC	0	0	0	120,437	120,437	35.1%
HealthLink HMO, Inc. dba HealthLink HMO	20	0	0	0	20	0.0%
HMO Missouri, Inc. dba Anthem Blue Cross & Blue Shield	24,215	9,775	18	0	34,008	9.9%
Humana Health Plan, Inc.	542	1	922	0	1,465	0.4%
Mercy Health Plans of Missouri, Inc.	4,171	3,236	6,666	0	14,073	4.1%
Missouri Care, Inc.	0	0	0	2,205	2,205	0.6%
UnitedHealthcare of the Midwest, Inc.	7,912	55	30,536	0	38,503	11.2%
TOTAL	51,008	23,030	78,633	190,156	342,827	100.0%



End-Notes

- 1. Source: HMO Annual Supplement Report for Each Year
- 2. Medicare activity in this publication reflects Medicare Advantage products sold by HMOs in Missouri. Under the federal rules for the Medicare Advantage program, both HMOs and insurance companies may offer Medicare Advantage. This publication reflects Medicare Advantage activity for HMOs only. Items such as market share and average market costs or premiums do not include any activity reflecting Medicare Advantage products sold by insurance companies. For information about both HMOs and insurance companies offering Medicare Advantage in Missouri, refer to the Web sites for the federal Centers for Medicare and Medicaid Services (CMS): http://www.medicare.gov and http://www.cms.hhs.gov/
- 3. Formula for calculating % changes = (Current Year Total Previous Year Total) / Previous Year Total
- 4. Source: 2009 Annual Financial Statement
- 5. Source: 2009 HMO Annual Supplement Report
- 6. Items s uch as average per member per month premiums and financial ratios for Heal thLink H MO, Inc. a re often significantly different from other H MOs due to HealthLink's small volume of fully insured activity. D IFP reviewed the impact of HealthLink's activity on market trends and averages. Any significant impact is noted.
- 7. Source: Annual Financial Statement for Each Year
- 8. Total Revenue is less than Net Premium due to drop in Premium Reserves for some years.
- 9. Hospital Costs include Inpatient Hospital, Outpatient Hospital and Emergency Room costs.
- 10. Source: HMO Service Area records filed with DIFP.
- 11. Data reflects holding company/ultimate parent and affiliates as of 12/31/2009.
- 12. Source: Annual Report of Utilization Review Activities for each year
- 13. Source: Missouri Supplements to Annual Statements for each year
- 14. Source: 2009 Missouri Supplement to Annual Statements
- 15. This company has URAC accreditation, but not the type required for access plan purposes.
- 16. "Conditionally Approved" status was due entirely to the MC+ Expansion into a large group of new, rural counties.
- 17. Source: 2009 HMO Network Access Plans
- 18. Excludes Aetna Health, Inc, Children's Mercy's Family Health Partners, Inc., CIGNA Healthcare of Ohio, Inc. dba CIGNA Healthcare of Kansas/Missouri, Coventry Health Care of Kansas, Inc., Harmony Health Plan of Illinois, Inc. dba Harmony Health Plan of Missouri and Humana Health Plan, Inc.
- 19. Source: 2009 HMO Supplement Reports for Each Quarter
- 20. For companies with less than 5 years worth of data, percent change is calculated for the number of years for which data are available. For some items where the company reports \$0 for either the first year or the last year, true percent change can't be calculated. DIFP has used either ±100% as appropriate, or has used the years for which something other than \$0 is reported, as appropriate.

End-Notes (cont'd)

- 21. Missouri Care, LC, was sold in 2006 to Schaller Anderson. In 2007, Schaller Anderson was purchased by Aetna, Inc. In order to effectuate these transactions, and also to switch the company to "for profit" tax status, the Missouri Care, LC, license was surrendered, and a new HMO named Missouri Care, Inc., was established. However, at the level of HMO operations, there were no changes in the personnel, the provider network, or in the contract with the MO HealthNet Division (formerly the Division of Medical Services). Therefore, the company is presented as though there was no change except for name and tax status. Historical data for Missouri Care, LC, is presented in conjunction with current data for Missouri Care, Inc. The only exception to this treatment is the company's Estimated Liability of Unpaid Claims in the Prior Year.
- 22. Essence is not accredited, but has a contract with the Centers for Medicare and Medicaid Services (CMS) to provide a Medicare Advantage plan in the St. Louis area. Under the Missouri laws for HMO network adequacy, a contract with CMS is treated like accreditation. The HMO is not required to submit data for an alysis, but is deemed to have an adequate network. The contract with CMS is perpetually renewable, unless and until CMS or the company chooses to terminate it. Essence's only line of business is Medicare Advantage, unlike any other HMO in Missouri.
- 23. The values shown for "All HMOs" or "Totals" or "Averages" is not an average of the column, but are a calculations made using industry totals.
- 24. For associations with special exemptions as set forth in Missouri law at section 376.421, RSMo (HB 1827, 2006), Coventry Health Care of Kansas, Inc. reported:

Enrollment Categories	Number of Contracts as of 12/31	Number of Enrollees as of 12/31	Number of Insured Employers	Direct Premiums Written	Direct Premiums Earned	Direct Losses Paid	Direct Losses Incurred
(1b) Small employers in associations with rate differentials <i>not</i> exceeding 20 percent	1	17	1	\$49,580	\$49,580	\$79,701	\$76,567
(2b) Large employers in associations with rate differentials <i>not</i> exceeding 20 percent	1	791	5	\$0	\$2,765,963	\$2,145,061	\$2,060,736

- In 2007 HealthLink HMO, Inc. had received funds from providers in regards to previously issued claims payments that were originally paid in 2006.
- 26. HealthLink HM O, Inc. reported significant reinsurance recoveries on the 2009 Annual Financial Statement, causing the Medical & Ho spital Expense PMPM to differ from that of the Managed C are Filing Total Medical and Ho spital Expense PMPM.

Available from the Missouri Department of Insurance, Financial Institutions and Professional Registration

Other Publications: The Missouri Department of Insurance, Financial Institutions and Professional Registration, publishes many insurance related reports. A complete list of reports is available at: http://www.insurance.mo.gov/reports/index.htm

For additional information, contact the Life and Health Section at (573) 751-4363 or the Statistics Section at (573) 526-2945

Available from the Missouri Department of Health & Senior Services (DHSS)

The Missouri Department of Health and Senior Services publishes many managed care reports. For copies, please send a written request and payment to:

Missouri Department of Health and Senior Services PO Box 570 Jefferson City, MO 65102-0570 (573) 522-9610 www.dhss.mo.gov/ManagedCare/

Insurance Consumer Hotline

Contact DIFP's Insurance Consumer Hotline if you have questions about your insurance policy or to file a complaint against an insurance company or agent:

difp.mo.gov 800-726-7390



Harry S Truman Building, Room 530 301 W. High St. PO Box 690 Jefferson City, MO 65102

NOVEMBER 2010